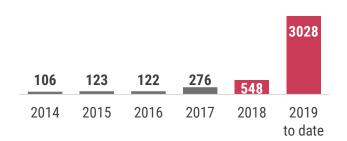
# **Hepatitis A Surveillance**

### January 1, 2018 - November 9, 2019

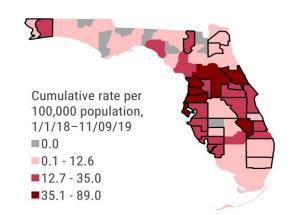


From January 1, 2018 through November 9, 2019, 3,576 hepatitis A cases were reported. ▼

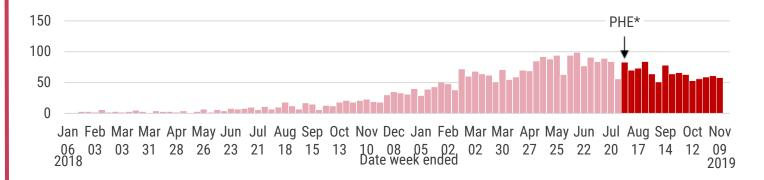
The number of reported hepatitis A cases more than doubled from 2016 to 2017 and nearly doubled again in 2018 after remaining relatively stable in previous years. Case counts in 2019 have already surpassed those in 2018.



Counties that reported a hepatitis A case last week are outlined in black. Since January 1, 2018, 98% of cases have likely been acquired locally in Florida.

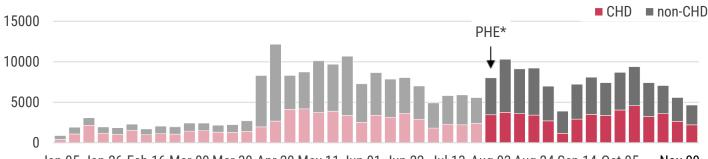


There were 58 hepatitis A cases reported last week. Case counts in weeks prior to the public health emergency declaration are shown in light red while case counts in weeks since are shown in red. ▼





From November 3, 2019 to November 9, 2019, county health departments (CHDs) administered 2,217 (48%) of the total 4,664 first doses of hepatitis A vaccine administered to adults age 18 years and older, as recorded in Florida SHOTS. In 2019 CHDs have administered 113,842 vaccinations and non-CHDs have administered 158,036 vaccinations for a total of 271,878 vaccinations. Vaccinations given before the public health emergency declaration are shown in lighter colors than those given after.



Jan 05 Jan 26 Feb 16 Mar 09 Mar 30 Apr 20 May 11 Jun 01 Jun 22 Jul 13 Aug 03 Aug 24 Sep 14 Oct 05

Date week ended





## **Hepatitis A Surveillance Systems Summary**

#### Case Data

- Current case data are preliminary and will change as new information is gathered. The most recent data available are displayed in this report.
- Hepatitis A is a reportable disease in Florida. Case information is documented by county health department epidemiologists in Merlin, Florida's reportable disease surveillance system.
  - Only Florida residents are included in case counts. Hepatitis A case counts include both confirmed and probable cases.
- Map counts and rates are determined by the individual's county of residence; these data do not take into account location of exposure.
- For more information about reportable diseases, please visit FloridaHealth.gov/DiseaseReporting.
- For more information about Florida's guides to surveillance and investigation, including disease-specific surveillance case definitions, please visit FloridaHealth.gov/GSI.

### **Population Data**

- Population data from 2019 used to calculate incidence rates are from FLHealthCHARTS (Community Health Assessment Resource Tool Set).
- For more information about FLHealthCHARTS, please visit FLHealthCharts.com.

#### **Vaccination Data**

- Vaccination data are from Florida's statewide immunization registry, Florida SHOTS. Use of Florida SHOTS is optional for most providers.
- For more information about Florida SHOTS, please visit flshotsusers.com.