Hepatitis A Surveillance

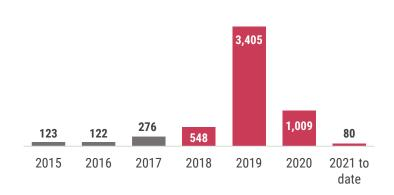
January 1, 2018-March 27, 2021

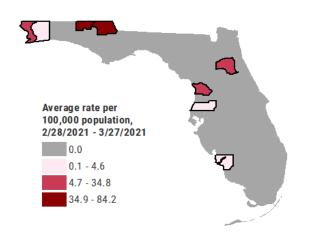


Since 2018, 5,042 hepatitis A cases were reported.

In 2016, hepatitis A outbreaks started to increase across the U.S. Florida hepatitis A cases began to increase in 2017 with more than a 500% increase in 2019.

Counties that reported hepatitis A cases in the past two weeks are **outlined in black** in the map below. Since 2018, 98% of cases have likely been acquired in Florida.





The graph below represents hepatitis A cases by month from 2018 to present.



*Case counts before the public health emergency declaration on August 1, 2019 are light red, while case counts after are red.

The graph below represents hepatitis A cases by week for the past eight weeks. From March 14, 2021 to March 27, 2021, 12 hepatitis A cases were reported.



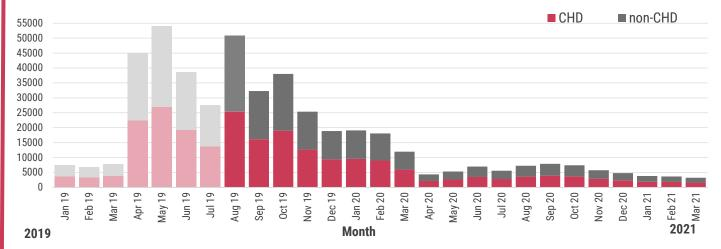


Hepatitis A Vaccination Surveillance

January 1, 2019-March 27, 2021

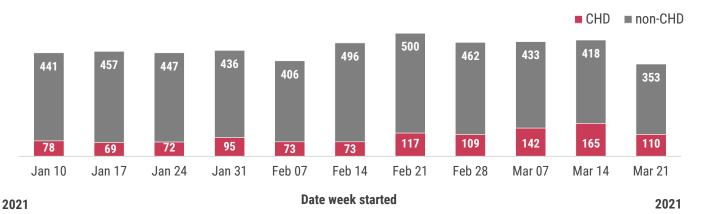


Since the public health emergency declaration on August 1, 2019, county health departments (CHDs) have administered 100,167 first doses of hepatitis A vaccine and non-CHDs have administered 141,529 first doses. A total of 399,819 first doses of hepatitis A vaccine were given since 2019.

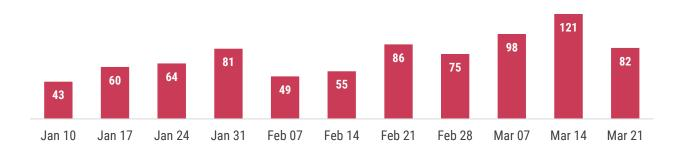


*Case counts before the public health emergency declaration are light red, while case counts after are red.

From March 14, 2021 to March 27, 2021, 1,046 first doses of hepatitis A vaccine have been administered with CHDs administering 275 (21%) of those first doses.



From March 14, 2021 to March 27, 2021, 203 first doses of hepatitis A vaccine were administered by both CHDs and non-CHDs.



2021 Date week started 2021