Hepatitis A Surveillance

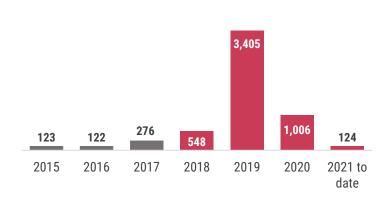
January 1, 2018–May 8, 2021

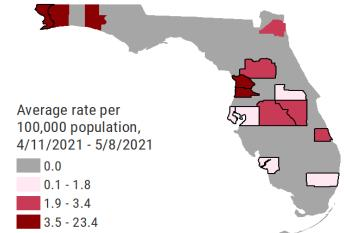
2018

Since 2018, 5,083 hepatitis A cases were reported.

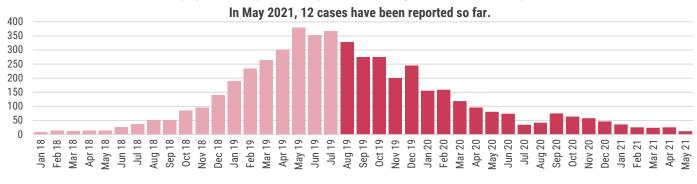
In 2016, hepatitis A outbreaks started to increase across the U.S. Florida hepatitis A cases began to increase in 2017 with more than a 500% increase in 2019.

Counties that reported hepatitis A cases in the past two weeks are **outlined in black** in the map below. Since 2018, 98% of cases have likely been acquired in Florida.





The graph below represents hepatitis A cases by month from 2018 to present.



Month*Case counts before the public health emergency declaration on August 1, 2019 are light red, while case counts after are red.

The graph below represents hepatitis A cases by week for the past eight weeks. From April 25, 2021 to May 8, 2021, 15 hepatitis A cases were reported.





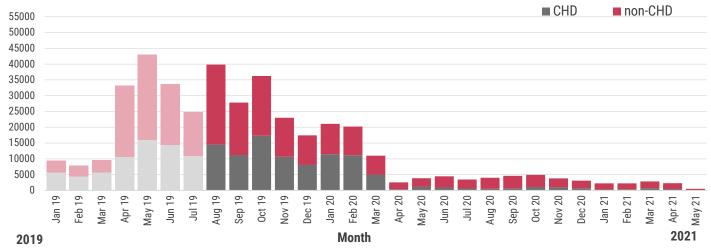
2021

Hepatitis A Vaccination Surveillance

January 1, 2019-May 8, 2021

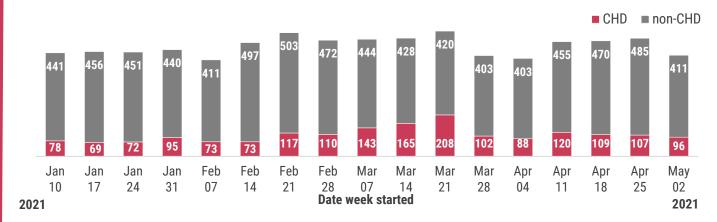


Since the public health emergency declaration on August 1, 2019, county health departments (CHDs) have administered 100,861 first doses of hepatitis A vaccine and non-CHDs have administered 144,223 first doses. A total of 403,197 first doses of hepatitis A vaccine were given since 2019.



*Case counts before the public health emergency declaration are light red, while case counts after are red.

From April 25, 2021 to May 8, 2021, 1,128 first doses of hepatitis A vaccine have been administered with CHDs administering 203 (15%) of those first doses.



From April 25, 2021 to May 8, 2021, 128 first doses of hepatitis A vaccine were administered by both CHDs and non-CHDs.

