

Summary

October 2017

State pertussis activity:

- Twenty confirmed and probable pertussis cases were reported among 12 counties in October.
 - Increased pertussis activity was observed during the summer months. Over the
 last two months (September and October), the number of reported pertussis
 cases decreased. This decrease in activity is consistent with trends observed in
 previous years at this time.
 - From January 1, 2017 through October 31, 2017, 314 confirmed and probable cases of pertussis were reported among 36 of Florida's 67 counties.
- Since 2014, an overall decrease in the annual number of confirmed and probable cases of pertussis reported has been observed. Pertussis is naturally cyclic in nature with peaks in disease every 3-5 years.
- No outbreaks of pertussis were reported in October. However, in October, seven
 cases were associated with other cases through living in the same household.
 - For most pertussis cases, exposure to other known cases is never identified, and they are not able to be linked to outbreaks.
- In October, for every pertussis case identified, there was an average of three exposed contacts who were recommended antibiotics to prevent illness. Pertussis is a contagious disease that spreads person to person, usually through coughing or sneezing. For those diagnosed with pertussis, antibiotics can shorten the amount of time they are contagious to others. Antibiotics can also be used to prevent illness in those who have been exposed to pertussis cases while contagious.
- Infants less than one year old had the highest incidence of pertussis. This is consistent with national trends, which also show the highest incidence rate in infants less than one year old. Infants less than two months old were also most severely affected by pertussis, as measured by emergency department visits and inpatient hospitalizations. Infants are at greatest risk for getting pertussis and having serious complications from infection. Infants less than two months old are too young to receive vaccinations against pertussis, which is why vaccination of other age groups is so important to help prevent infection in infants.
- Vaccination is the best way to prevent pertussis infections. In October, eight (40%) reported cases had not received the recommended number of pertussis vaccinations for their age. In general, those who have received at least one pertussis vaccination have less severe outcomes than those who have never been vaccinated.
- To learn more about pertussis, please visit http://www.floridahealth.gov/pertussis.

National pertussis activity:

- The number of pertussis cases has been gradually increasing since the 1980s, peaking In 2012 at levels not seen since the 1950s. Since 2012, the number of pertussis cases has started to gradually decrease.
- Pertussis incidence has remained highest among infants less than one year old and lowest among those age 20 and older since the 1990s.

Pertussis surveillance goals:

- Pertussis surveillance is conducted to identify cases for treatment to prevent death, limit transmission in settings with infants or others who may transmit pertussis to infants, and identify and prevent outbreaks.
- Surveillance is also conducted to identify contacts of cases and recommend appropriate prevention measures, including exclusion, antibiotic prophylaxis and immunization and to monitor the effectiveness of immunization programs and vaccines. For more information on the data sources used in Florida for pertussis surveillance, see page 21

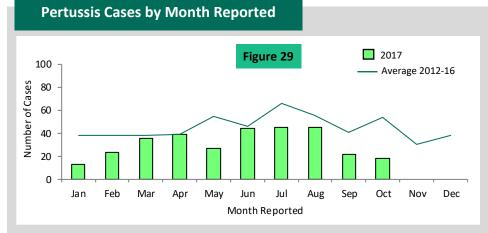
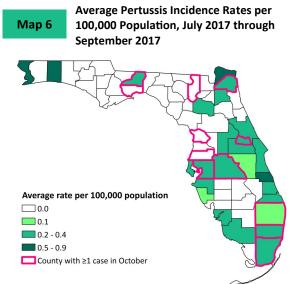


Figure 29 shows the number of confirmed and probable cases of pertussis reported into Merlin, January 2017 through October 2017 and the previous five-year average.

Thus far in 2017, the number of reported pertussis cases has been below average, except in April when two outbreaks occurred. In general, the number of reported pertussis cases tends to be highest during the summer months.



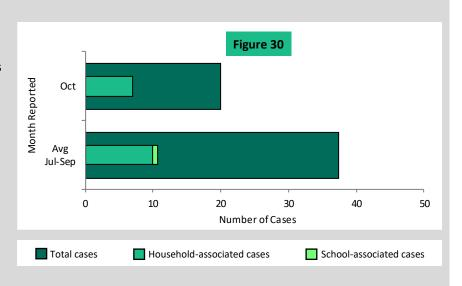
Pertussis Outbreaks

Figure 30 shows the number of confirmed and probable cases that were associated with at least one other case and the total number of confirmed and probable cases as reported into Merlin, October 2017 and the previous three-month average. Cases associated with at least one other case are shown by type of association.

In October, the majority of pertussis cases were sporadic and not associated with other cases. However, seven cases were connected to other cases through living in the same household.

Outbreak Summary:

No outbreaks of pertussis were reported in October. From January 1, 2017 through October 31, 2017, a total of four outbreaks of pertussis were reported. All of the outbreaks reported thus far have been in school settings.



Pertussis Treatment and Contacts

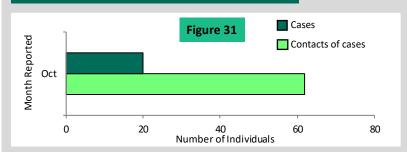
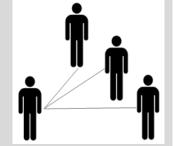


Figure 31 shows the number of confirmed and probable cases of pertussis, as reported into Merlin, October 2017 (n=20) and the number of contacts who were recommended antibiotics to prevent illness (n=62).

In October, 62 contacts of cases were recommended antibiotics, bringing the total number of contacts this year to 1,188.

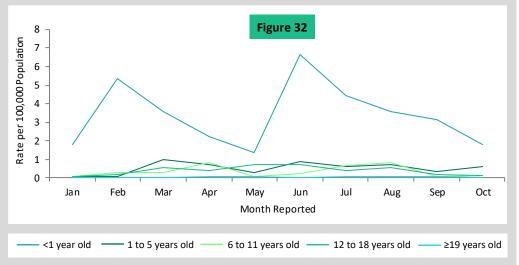
On average, for each case reported in October there were three people exposed to the case who were recommended antibiotics to prevent illness.



Pertussis Age-Specific Incidence Rates

Figure 32 shows the age-specific incidence rates of confirmed and probable cases of pertussis, as reported into Merlin, January 2017 through October 2017.

In October, the incidence rate was highest among infants <1 year old, which is consistent with previous months. Infants experience the greatest burden of pertussis infections, not only in number of cases but also in severity. Infants less than two months old are too young to receive vaccinations against pertussis, which is why vaccination of other age groups is so important to help prevent infection in infants.

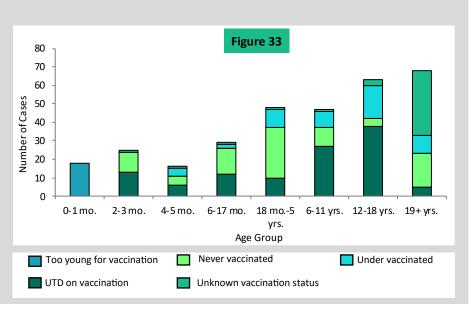


Vaccination History for Pertussis Cases

UTD = up-to-date

Figure 33 shows the vaccination status of pertussis cases by age group for confirmed and probable cases of pertussis, as reported into Merlin, January 2017 through October 2017 (n=312).

The majority of cases age 5 years and younger were not up to date on their pertussis vaccinations. The only age groups with more than half of cases up to date on pertussis vaccinations were school-aged children 6-18 years old.

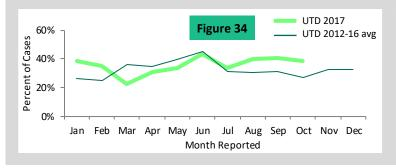


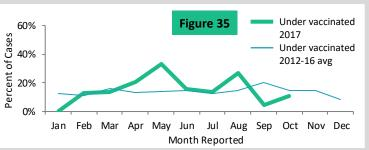
Pertussis Cases in Vaccinated Individuals

UTD = up-to-date

Figure 34 shows the percent of confirmed and probable pertussis cases who were up to date on their pertussis vaccinations, as reported into Merlin, January 2017 through October 2017 and the previous five-year average. **Figure 35** shows the percent of these cases who were under vaccinated during the same time periods.

Although individuals who have been vaccinated can still get pertussis, vaccination remains the best way to prevent pertussis.

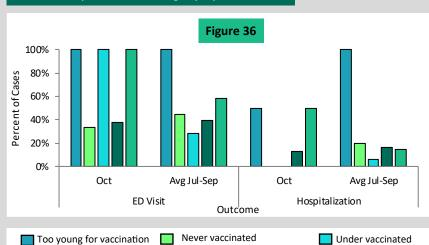




Pertussis Outcomes

UTD = up-to-date, ED = emergency department

UTD on vaccination



Unknown vaccination status

Figure 36 shows the percent of confirmed and probable cases of pertussis with select outcomes by vaccination status, as reported into Merlin, October 2017 and the previous three-month average.

Infants too young for vaccination (age 0-1 months) are most severely affected by pertussis, with two (100%) requiring an emergency department visit and one (50%) requiring inpatient hospitalization in October.

In general, older individuals are more likely to experience paroxysmal cough while younger individuals are more likely to experience posttussive vomiting and whoop. Primarily infants less than one year old experience apnea.

Case Data

- Pertussis and varicella are reportable diseases in Florida. Case information is documented by county health department (CHD) epidemiologists in Merlin, Florida's reportable disease surveillance system.
- CHD epidemiologists also report outbreaks of pertussis and varicella into Merlin. Outbreaks are defined as two or more cases associated
 with a specific setting outside of the home. Two or more cases among members of the same household are considered householdassociated cases.
- Current case information is preliminary and may change as more data are received. The most recent data available are displayed in this report.
- For more information about reportable diseases, please visit www.Floridahealth.gov/diseasereporting.

Population Data

- Population data used to calculate incidence rates are from FLHealthCHARTS (Community Health Assessment Resource Tool Set).
- For more information about FLHealthCHARTS, please visit www.flhealthcharts.com.

Vaccination Data

- Vaccination data are from Merlin, as reported by CHD epidemiologists.
- Vaccination status is determined using the Advisory Committee on Immunization Practices Recommended Immunization Schedule for Children and Adolescents Aged 18 Years or Younger, 2017.
- Cases are considered up-to-date if they have received the recommended number of doses of vaccine for a particular disease for their age at the time of their illness onset. Cases are considered under vaccinated if they have received at least one but not all doses of vaccine recommended for a particular disease for their age at the time of their illness onset.
- For more information about immunization schedules, please visit https://www.cdc.gov/vaccines/schedules/index.html.