# Varicella Surveillance January 2019

# **January Key Points**

85 cases





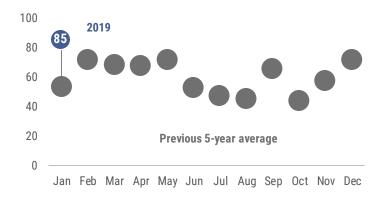


<1 year olds had highest incidence



62% cases not upto-date or unknown vaccination status


The number of varicella cases reported in January decreased from last month and was above the previous 5-year average. In general, more varicella cases are reported during the late winter and summer months.  $\mathbf{\nabla}$ 



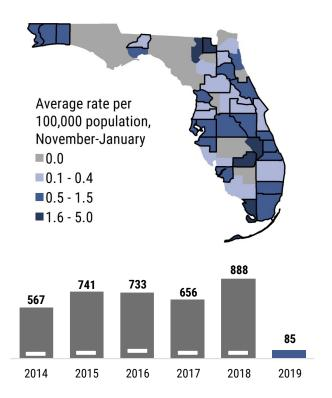
# From January 1, 2019 through January 31, 2019, 85 varicella cases were reported in 28 counties.

The annual number of reported varicella cases decreased from 2015 to 2017. Case counts in January 2019 are slightly higher than those seen in January of previous years, as noted by the white bar in the figure.

In January, 23 (27%) of 85 total cases were associated with transmission within households and 2 (2%) cases were outbreak-associated. For most varicella cases, exposure to other known cases is never identified, and they are not able to be linked to outbreaks.



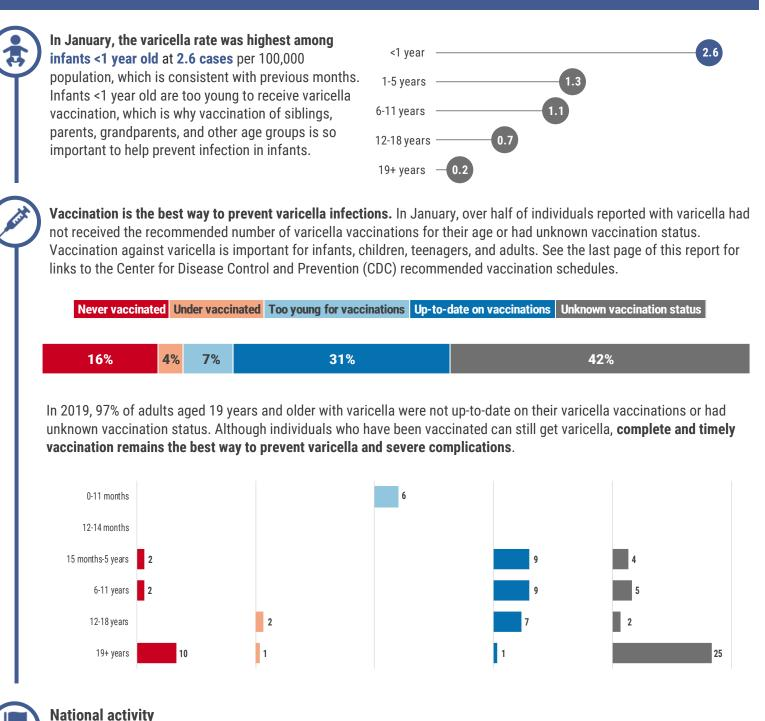
The 85 varicella cases in January were reported among the 28 counties outlined in black. From November 2018 through January 2019 the average county rate varied throughout the state.  $\mathbf{\nabla}$ 



No varicella outbreaks were reported in January. Two cases were reported in January that were associated with an outbreak first reported in December 2018 in an elementary school in Pinellas county.

So far in 2019, no new varicella outbreaks have been reported.





### National activity

Varicella incidence decreased significantly following the vaccine becoming available in 1995 and has continued to decrease since 2006 when recommendations changed from 1 to 2 doses of varicella vaccine. From 2006 to 2015, all age groups had a substantial decrease in incidence with the largest decline in children aged 5 to 14 years. Although varicella is not reported to the CDC by all states, based on available data, the number of varicella cases nationally has steadily decreased each year from 2012 to 2015.

#### Varicella surveillance goals

- Identify and control outbreaks and monitor trends and severe outcomes
- Monitor effectiveness of immunization programs and vaccines

To learn more about varicella, please visit FloridaHealth.gov/Varicella. For more information on the data sources used in Florida for varicella surveillance, see the last page of this report.

## **Case Data**

- Current case data are preliminary and will change as new information is gathered. The most recent data available are displayed in this report.
- Pertussis, varicella, and hepatitis A are reportable diseases in Florida. Case information is documented by county health department (CHD) epidemiologists in Merlin, Florida's reportable disease surveillance system.
- Only Florida residents are included in case counts, but contact investigations are conducted for all exposed individuals.
  - Pertussis, varicella, and hepatitis A case counts include both confirmed and probable cases.
- Map counts and rates are determined by the individual's county of residence; these data do not take into account location of exposure.
- CHD epidemiologists also report outbreaks of pertussis, varicella, and hepatitis A into Merlin.
  - Household-associated cases are defined as  $\ge 2$  cases exposed within the same household.
    - Pertussis and mumps outbreaks are defined as ≥2 cases associated with a specific setting outside of a household.
    - Varicella outbreaks are defined as ≥5 cases associated with a specific setting outside of a household.
  - Measles outbreaks are defined as any person acquiring measles while in Florida.
- For more information about reportable diseases, please visit FloridaHealth.gov/DiseaseReporting.
- For more information about Florida's guides to surveillance and investigation, including disease-specific surveillance case definitions, please visit FloridaHealth.gov/GSI.

# **Population Data**

- Population data used to calculate incidence rates are from FLHealthCHARTS (Community Health Assessment Resource Tool Set).
- For more information about FLHealthCHARTS, please visit FLHealthCharts.com.

#### **Vaccination Data**

- Vaccination data for identified cases are from Merlin, as documented by CHD staff.
- Vaccination status is determined using the Advisory Committee on Immunization Practices Recommended Immunization Schedule for Children and Adolescents Aged 18 Years or Younger, 2018.
- For more information about immunization schedules, please visit www.CDC.gov/Vaccines/Schedules/index.html.
- Individuals are considered up-to-date on vaccinations if they have received the recommended number of doses of vaccine for a particular disease for their age at the time of their illness onset. Individuals are considered under-vaccinated if they have received at least one but not all doses of vaccine recommended for a particular disease for their age at the time of their illness onset.
- For a full text version of a new study on pertussis vaccination, please visit www.CIDID.org/Publications-1/2018/3/29/The-Impactof-Past-Vaccination-Coverage-and-Immunity-on-Pertussis-Resurgence.