

# Florida Arbovirus Surveillance Week 43: October 23-29, 2022

Arbovirus surveillance in Florida includes endemic mosquito-borne viruses such as West Nile virus (WNV), Eastern equine encephalitis virus (EEEV), and St. Louis encephalitis virus (SLEV), as well as exotic viruses such as dengue virus (DENV), chikungunya virus (CHIKV), Zika virus (ZIKV) and California encephalitis group viruses (CEV). Malaria, a parasitic mosquito-borne disease is also included. During the period of October 23-29, 2022, the following arboviral activity was recorded in Florida.

**WNV activity:** No human cases of WNV infection were reported this week. One horse with WNV infection was reported this week in Hillsborough County. No sentinel chickens tested positive for antibodies to WNV this week. No mosquito pools tested positive for WNV this week. In 2022, positive samples from two humans, four horses, 309 sentinel chickens, and eight mosquito pools have been reported from 26 counties.

**SLEV activity:** No human cases of SLEV infection were reported this week. No sentinel chickens tested positive for antibodies to SLEV this week. In 2022, eight positive samples have been reported from seven counties.

**Flavivirus (WNV or SLEV)\* activity:** No sentinel chickens tested positive for antibodies to a flavivirus this week. In 2022, positive samples from 17 sentinel chickens have been reported from 11 counties.

**EEEV activity:** No human cases of EEEV infection were reported this week. No horses with EEEV infection were reported this week. Two sentinel chickens tested positive for antibodies to EEEV this week in Orange and Walton counties. In 2022, positive samples from 62 sentinel chickens and 11 horses have been reported from 22 counties.

**International Travel-Associated Dengue:** Fifty cases of dengue were reported this week in persons that had international travel. In 2022, 639 travel-associated dengue cases have been reported.

**Dengue Cases Acquired in Florida:** One case of locally acquired dengue was reported this week in Miami-Dade County. In 2022, 36 cases of locally acquired dengue have been reported.

**International Travel-Associated Chikungunya Fever Cases:** No cases of chikungunya fever were reported this week in persons that had international travel. In 2022, no travel-associated chikungunya fever cases have been reported.

**Chikungunya Fever Cases Acquired in Florida:** No cases of locally acquired chikungunya fever were reported this week. In 2022, no cases of locally acquired chikungunya fever have been reported.

**International Travel-Associated Zika Fever Cases:** No cases of Zika fever were reported this week in persons that had international travel. In 2022, no travel-associated Zika fever cases have been reported.

**Zika Fever Cases Acquired in Florida:** No cases of locally acquired Zika fever were reported this week. In 2022, no cases of locally acquired Zika fever have been reported.

**Advisories/Alerts**: Broward, Miami-Dade, and Volusia Counties are currently under a mosquito-borne illness alert. Bay, Charlotte, Collier, Hillsborough, Lee, Osceola, Palm Beach, Pinellas, Sarasota, and Walton counties are currently under a mosquito-borne illness advisory. No other counties are currently under a mosquito-borne illness advisory or alert.

There are currently multiple travel health notices from the Centers for Disease Control and Prevention related to mosquito-borne diseases.

	Yellow Fever		
Africa and the Middle East	Americas	Asia and the Pacific Islands	Africa and the Middle East
São Tomé and Príncipe	Colombia	Afghanistan	Ghana
	Cuba	Bangladesh	Kenya
	Dominican Republic	India	Nigeria
	El Salvador	Laos	
	Guatemala	Malaysia	
	Honduras	Myanmar (Burma)	
	Nicaragua	Nepal	
	Panama	Pakistan	
	Peru	Philippines	
		Singapore	
		Sri Lanka	
		Vietnam	

Level 1 Travel Health Notice, Level 2 Travel Health Alert: wwwn.cdc.gov/travel/notices.

For a map of arboviral disease activity in the United States visit: wwwn.cdc.gov/arbonet/maps/ADB\_Diseases\_Map/index.html.

### 2022 Human Case Summary

West Nile Virus Illnesses Acquired in Florida: Two human cases of WNV illness acquired in Florida have been reported in 2022 from Volusia County (July, August).

International Travel-Associated Dengue Cases: Six hundred and thirty-nine cases with onset in 2022 have been reported in individuals with travel history to a dengue endemic area in the two weeks prior to onset. Counties reporting cases were: Brevard (2), Broward (38), Collier (8), Duval (7), Escambia (2), Flagler, Hendry (2), Hernando (2), Hillsborough (57), Lee (23), Leon, Manatee (2), Martin (2), Miami-Dade (433), Monroe (3), Orange (6), Osceola, Palm Beach (20), Pasco (2), Pinellas (7), Polk (8), Sarasota (4), St. Johns, St. Lucie (5), and Volusia (2). Seven cases were reported in non-Florida residents. Six cases met the criteria for severe dengue (dengue shock syndrome [DSS] or dengue hemorrhagic fever [DHF]). Those at greater risk for DSS and DHF include persons with previous dengue infection, pregnant women, infants, the elderly, and those with co-morbidities. However, severe illness can also occur in those without any of these risk factors. In 2022, 561 cases of dengue reported in Florida have been serotyped by PCR. Please see the table below for a breakdown of case by country of origin and serotype.

Country of Exposure	DENV-1	DENV-2	DENV-3	DENV-4	DENV-1/ DENV-2	DENV-1/ DENV-3	DENV-2/ DENV-3	Unknown	Total
Brazil	5							2	7
Caribbean			1						1
Colombia	2								2
Costa Rica	1							1	2
Cuba	37	78	368	30	2	3	1	70	589
Cuba/Central America	1							1	2
Dominican Republic	1	6							7
El Salvador	1			1					2
Guatemala	2	1						1	4
Guyana			1						1
Haiti	1								1
Honduras				1				1	2
India		2							2
Jamaica			1						1
Maldives		1							1
Mexico	4	2							6

Nicaragua				1					1
Pakistan	2								2
Panama	1							1	2
Puerto Rico	2								2
Sri Lanka			1					1	2
Total	60	90	372	33	2	3	1	78	639

**Dengue Cases Acquired in Florida:** In 2022, 36 cases of locally acquired dengue have been reported in Collier, Broward (2), Miami-Dade (32), and Volusia counties, with onsets in June, July (5), August (17), September (9), and October (4). One case was reported in a non-Florida resident. Thirty-two of the cases have been serotyped by PCR. Serotypes reported were DENV-3 (31) and DENV-2.

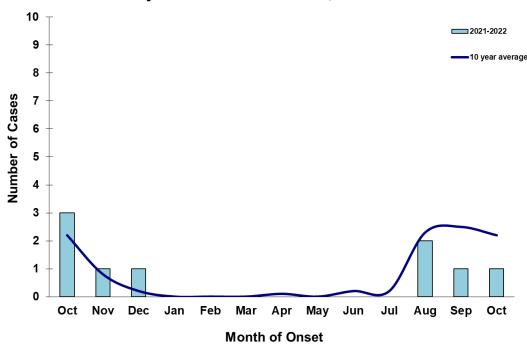
International Travel-Associated Malaria Cases: Forty-four cases of malaria with onset in 2022 have been reported. Countries of origin were: Brazil (3), Cameroon (3), Central African Republic, Côte D'Ivoire, Ethiopia (2), Equatorial Guinea (2), Ghana (3), Guinea (2), India, Kenya, multiple countries (3), Nicaragua (3), Nigeria (11), Pakistan, Sierra Leone (2), Sudan, Uganda (2), Venezuela, and Zambia. Counties reporting cases were: Brevard, Broward (7), Duval (5), Flagler (2), Hillsborough (4), Lee (4), Leon, Miami-Dade (6), Orange (5), Palm Beach (3), Pasco, Pinellas (2), Santa Rosa, and St. Johns (2). Five cases were reported in non-Florida residents.

Twenty-six cases (59%) were diagnosed with *Plasmodium falciparum*. Fifteen cases (34%) were diagnosed with *Plasmodium vivax*. Three cases (7%) were diagnosed with *Plasmodium malariae*.

# **Veterinary Cases\*\***

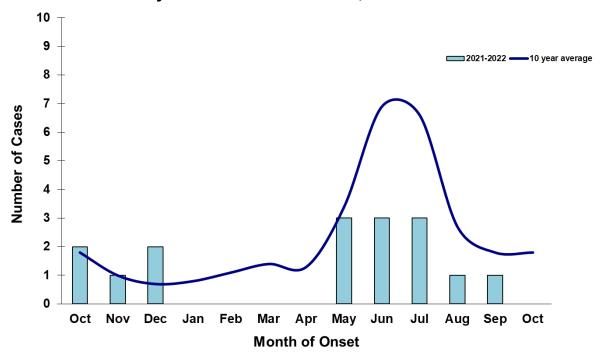
One horse with WNV infection was reported this week in Hillsborough County.

### **Veterinary WNV Disease in Florida, October 2021-2022**



<sup>\*\*</sup>Veterinary cases are reported by date of onset. Only mammalian veterinary cases are included in the graphs.

# **Veterinary EEEV Disease in Florida, October 2021-2022**



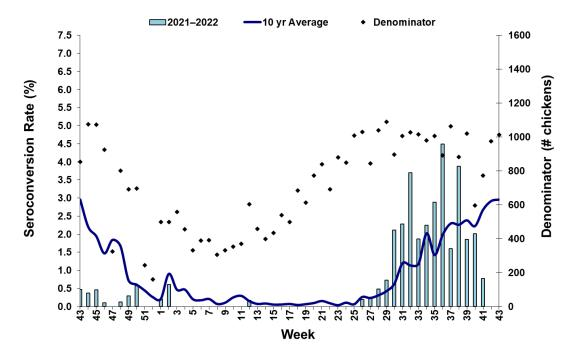
### **Sentinel Chickens**

The table below is for the reporting of confirmatory laboratory results from this week. Some of the samples were collected at earlier dates. The date of collection is recorded for samples collected on that day along with the total number of positives and the corresponding seroconversion rate for the week the sample was collected.

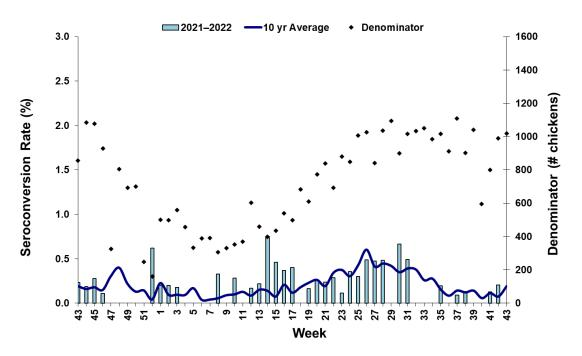
Two sentinel chickens tested positive for antibodies to EEEV this week in Orange and Walton counties.

			Seroconversion Rates (%)			Cou	nty Totals		
County	Collection Date	Flavi	SLEV	WNV	Alpha	EEEV	HJV	Collection Week	YTD
Orange	10/17/2022				1.07	1.07		1 EEEV	1 WNV, 17 EEEV, 1 HJV
Walton	10/18/2022				1.10	1.10		1 EEEV	28 WNV, 14 EEEV, 1 SLEV, 2 HJV, 3 Flavivirus

#### Sentinel Seroconversions to WNV in Florida, 2021–2022



#### Sentinel Seroconversions to EEEV in Florida, 2021–2022



# **Mosquito Pools**

No mosquito pools tested positive for WNV or EEEV this week.

County	Collection	Result		County YTD
	Date		Species	

### **Dead Birds**

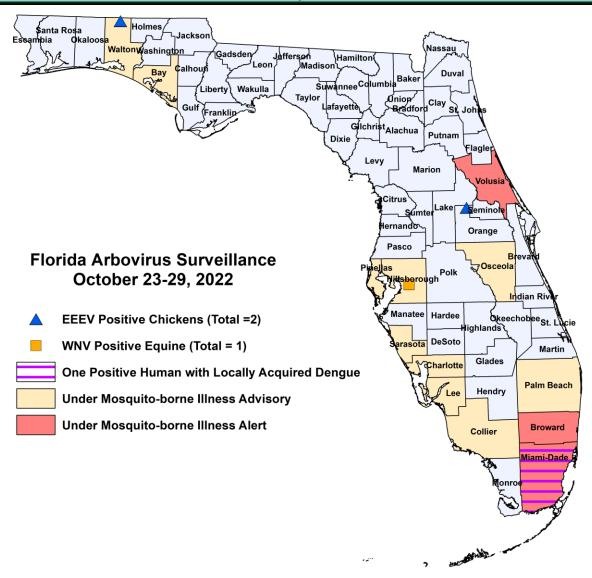
The Fish and Wildlife Conservation Commission (FWC) collects reports of dead birds, which can be an indication of arbovirus circulation in an area. This week, 61 reports representing a total of 490 dead birds, including six raptors, were received from 22 counties.

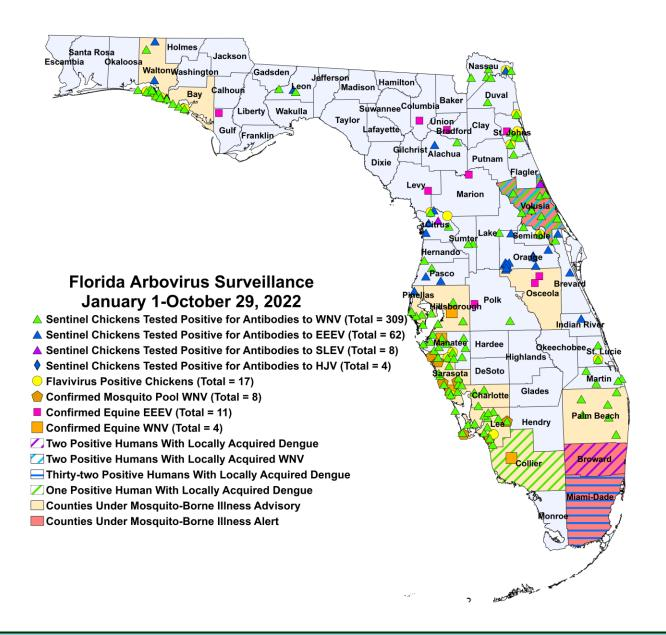
In 2022, 1373 reports representing a total of 4265 dead birds (112 crows, 36 jays, 192 raptors, 155 doves) were received from 58 of Florida's 67 counties.

#### 2022

County	Total Dead Birds	Crows	Jays	Raptors	Doves
Brevard	10	0	0	0	0
Broward	21	0	0	0	0
Clay	15	0	0	0	0
Collier	8	0	0	1	0
Duval	12	0	0	0	0
Gulf	4	0	0	0	0
Hillsborough	2	0	0	0	0
Indian River	6	0	0	1	0
Jackson	70	0	0	0	0
Lake	2	0	0	0	0
Lee	7	0	0	1	0
Leon	33	0	0	0	0
Madison	25	0	0	0	0
Marion	1	0	0	1	0
Miami-Dade	1	0	0	1	0
Monroe	1	0	0	0	0
Palm Beach	169	0	0	0	0
Pasco	10	0	0	0	0
Pinellas	8	0	0	0	0
Polk	1	0	0	1	0
St. Johns	66	0	0	0	0
Wakulla	18	0	0	0	0

# **Maps**





### 2022 Arbovirus Activity by County

County	Humans	Equines	Sentinel Chickens	Other
Alachua			1 WNV (9/13) 2 EEEV (5/31, 9/13)	
Bay			28 WNV (3/21, 7/5, 7/18, 7/25, 8/1, 8/8, 8/22, 8/30, 9/6, 9/12, 9/19, 9/26) 1 EEEV (7/25) 1 Flavivirus (9/6)	
Bradford		1 EEEV (6/22)		
Brevard			1 WNV (8/5) 2 EEEV (4/7, 7/1)	
Broward	2 dengue (October)			
Charlotte			16 WNV (7/1, 7/15, 7/29, 8/5, 8/12, 8/19, 9/9) 1 Flavivirus (9/9)	

County	Humans	Equines	Sentinel Chickens	Other
			5 WNV (1/4, 1/11, 7/19)	
Citrus			11 EEEV (1/11,1/18, 4/19, 5/17, 5/23, 6/1, 6/14, 6/21, 6/28, 7/6)	
Oitrus			1 SLEV (9/6)	
			2 Flavivirus (1/25, 9/6)	
Collier	1 dengue (July)	1 WNV (8/21)		
Columbia Duval		1 EEEV (5/9)	3 WNV (8/29, 9/19, 10/4)	
Gulf		1 EEEV (7/25)	3 WNV (8/29, 9/19, 10/4)	
Hernando		1 LLL V (1/23)	2 WNV (8/15)	
11011101100		4 M/NIV (40/00)	13 WNV (8/2, 8/10, 8/24, 9/7, 9/13,	
Hillsborough		1 WNV (10/23) 2 EEEV (8/28, 9/2)	9/21)	
5:		2 222 (0/20, 0/2)	1 EEEV (3/23)	
Indian River			1 EEEV (4/28) 57 WNV (6/27, 7/5, 7/11, 7/18,	
			7/25, 7/26, 8/8, 8/9, 8/15, 8/16,	3 WNV mosquito
Lee			8/22, 8/23, 8/29, 9/5, 9/6, 9/12,	pools (Cx.
			9/13, 9/19, 9/20, 10/3, 10/10)	nigripalpus [8/2,8/9, 9/5])
			1 Flavivirus (9/13)	[6/2,6/6, 6/6]/
Leon			3 WNV (7/27, 8/8, 8/15) 5 EEEV (7/27, 8/1, 8/29, 9/20)	
Levy		1 EEEV (6/16)	0 222 (1721; 6/1; 6/26; 6/26)	
		,	30 WNV (7/26, 8/9, 8/24, 8/30, 9/6,	
Manatee		1 WNV (9/1)	9/13, 9/21, 9/26, 10/5)	
		(6, 1)	1 EEEV (7/13) 1 Flavivirus (9/13)	
Marion		1 EEEV (7/7)	Flavivilus (9/13)	
Martin		1 222 ( ( ( ( ( ( ( ( ( ( ( ( ( ( ( ( (	6 WNV (9/23, 10/7)	
	32 dengue (June,		, ,	
Miami-Dade	July (4), August (17),			
	September (8), October (2))			
	October (2))		10 WNV (8/11, 9/2, 9/23, 9/24,	
Nassau			10/1)	
Nassau			2 EEEV (7/29, 8/6)	
			1 Flavivirus (10/8) 1 WNV (9/6)	
			1 WNV (9/6) 17 EEEV (1/3, 3/28, 4/11, 4/25,	
Orange			5/16, 5/31, 6/6, 6/20, 6/27, 7/5,	
			7/11, 7/25, 8/1, 10/17)	
0		0.555) / (5/04, 5/00)	1 HJV (5/31)	
Osceola		2 EEEV (5/24, 5/26)	11 WNV (8/15, 8/29, 9/13, 9/20,	
Palm Beach			9/26, 10/3)	
			1 SLEV (8/29)	
Pasco			1 WNV (7/25)	
			2 EEEV (4/11, 8/29)	
Pinellas			18 WNV (7/25, 8/1, 8/8, 9/6, 9/12, 9/19, 9/26)	
1 III Olido			1 EEEV (3/7)	
Polk		1 EEEV (6/19)	1 WNV (9/26)	

County	Humans	Equines	Sentinel Chickens	Other
Sarasota		1 WNV (8/28)	42 WNV (7/15, 7/22, 7/26, 7/29, 8/2, 8/5, 8/9, 8/15, 8/19, 8/26, 8/30, 9/2, 9/7, 9/9, 9/13, 9/16, 9/20, 9/23) 2 SLEV (8/26, 9/9) 2 Flavivirus (6/7, 9/7)	5 WNV mosquito pools ( <i>Cx.</i> quinquefasciatus [7/20, 7/27, 9/8,9/12])
Seminole			2 WNV (8/22, 9/19) 1 SLEV (8/22) 1 Flavivirus (9/6)	
St. Johns		1 EEEV (7/5)	8 WNV (7/25, 8/8, 8/15, 8/29, 9/6, 9/19) 3 Flavivirus (9/6, 9/12)	
St. Lucie			2 WNV (9/27, 10/5) 1 Flavivirus (10/7)	
Sumter			3 WNV (8/8, 8/15, 9/12) 1 SLEV (9/6)	
Volusia	2 WNV (July, August) 1 dengue (September)		17 WNV (7/11, 7/25, 8/8, 8/15, 9/6, 9/12, 9/26, 10/3, 10/10) 2 EEEV (2/21, 6/27) 1 SLEV (9/6) 1 HJV (5/23)	
Walton			28 WNV (7/25, 8/8, 8/15, 8/22, 8/29, 8/31, 9/6, 9/19, 10/10) 14 EEEV (4/4, 5/9, 6/13, 6/20, 6/27, 7/5, 7/11, 7/13, 7/25, 8/1, 10/10, 10/18) 1 SLEV (3/21) 2 HJV (6/20, 7/25) 3 Flavivirus (3/21, 8/22, 9/12)	

<sup>\*</sup>Seventeen chickens in 2022 have tested positive for flavivirus antibodies and require additional specialized testing to distinguish between WNV and SLEV antibodies. Testing is currently delayed due to supply chain issues. The final determination of these birds will be updated as more information becomes available. In Florida, both WNV and SLEV have similar disease vectors and epidemiology. Seroconversion rates for flavivirus are included in the table.

#### **Acknowledgements and Data Sources**

Contributors: Andrea Morrison, PhD, MSPH, Rebecca Zimler, PhD, MPH, and Danielle Stanek, DVM, DOH Bureau of Epidemiology; Lea Heberlein-Larson, DrPH; Alexis LaCrue, PhD, MS; Maribel Castaneda, and Amanda Davis, BS; DOH Bureau of Public Health Laboratories; Carina Blackmore, DVM, PhD, DOH Division of Disease Control and Health Protection.

For more surveillance information, please see the DOH website at: www.floridahealth.gov/diseases-and-conditions/mosquito-borne-diseases/surveillance.html

For arbovirus surveillance information for the United States, please see the Centers for Disease Control and Prevention website at: <a href="https://www.cdc.gov/ncidod/dvbid/westnile/surv&control.htm">www.cdc.gov/ncidod/dvbid/westnile/surv&control.htm</a>

Case tallies included in the weekly Florida arbovirus surveillance report include confirmed and probable cases for EEE, WNV infection, SLE, dengue, chikungunya, and malaria by date of onset. Suspect cases are not included. Activity is mapped by county of exposure rather than county of residence. Case definitions being used in Florida are consistent with national criteria provided by the Council of State and Territorial Epidemiologists (CSTE) and may be viewed at: <a href="https://www.floridahealth.gov/diseases-and-conditions/disease-reporting-and-management/disease-reporting-and-surveillance/index.html">www.floridahealth.gov/diseases-and-conditions/disease-reporting-and-management/disease-reporting-and-surveillance/index.html</a>. Case tallies reported by CDC do not include suspect cases and cases are reported by patient state of residence rather than where the exposure occurred. Data is provided by county health departments, Department of

Health Bureau of Public Health Laboratories, Department of Agriculture and Consumer Services, mosquito control agencies, Florida Fish and Wildlife Conservation Commission, medical providers and veterinarians. Equine cases are provided by the Department of Agriculture and Consumer Services.