

Florida Arbovirus Surveillance Week 49: December 6-12, 2015

Arbovirus surveillance in Florida includes endemic mosquito-borne viruses such as West Nile virus (WNV), Eastern equine encephalitis virus (EEEV), and St. Louis encephalitis virus (SLEV), as well as exotic viruses such as dengue virus (DENV), chikungunya virus (CHIKV) and California encephalitis group viruses (CEV). Malaria, a non-viral mosquito-borne disease is also included. During the period of December 6-12, 2015 the following arboviral activity was recorded in Florida.

WNV activity: One human case of WNV infection was reported this week in Duval County. One asymptomatic blood donor was identified as WNV-positive in Manatee County. No horses with WNV infection were reported this week. Seventeen sentinel chickens tested positive for antibodies to WNV this week in Brevard, Citrus, Hillsborough, Manatee, Nassau, Pasco, Pinellas, Seminole, Volusia, and Walton Counties. In 2015, positive samples from ten humans, two blood donors, six horses, 11 mosquito pools, and 419 sentinel chickens have been received from 28 counties.

SLEV activity: No human cases of SLEV infection were reported this week. No sentinel chickens tested positive for antibodies to SLEV this week. In 2015, positive samples from nine sentinel chickens have been received from seven counties.

EEEV activity: No human cases of EEEV infection were reported this week. No horses with EEEV infection were reported this week. Three sentinel chickens tested positive for antibodies to EEEV this week in Citrus and Walton Counties. In 2015, positive samples from 79 sentinel chickens, 21 horses, and one goat have been received from 25 counties.

International Travel-Associated Dengue Fever Cases: Four cases of dengue fever were reported this week in persons that had international travel. In 2015, 71 travel-associated cases have been reported.

Dengue Fever Cases Acquired in Florida: No cases of locally acquired dengue fever were reported this week. In 2015, no cases of locally acquired dengue fever have been reported.

International Travel-Associated Chikungunya Fever Cases: One case of chikungunya fever was reported this week in a person that had international travel. In 2015, 70 travel-associated cases have been reported.

Chikungunya Fever Cases Acquired in Florida: No cases of locally acquired chikungunya fever were reported this week. In 2015, no cases of locally acquired chikungunya fever have been reported.

Advisories/Alerts: Bay, Gadsden, Manatee, Pinellas, Polk, and Volusia Counties are currently under mosquito-borne illness advisory. Escambia, Hillsborough, and Walton Counties are currently under mosquito-borne illness advisory or alert. A CDC Health Alert Network (HAN) health advisory was issued in December 2013 for the Caribbean region announcing the first locally acquired cases of chikungunya fever in the Americas. There is a Level 1 (Watch) Travel Health Notice from the CDC for multiple countries in the Caribbean, Mexico, Central and South America, the Pacific Islands, and Senegal, related to the transmission of chikungunya. There is a similar CDC Travel Health Notice for dengue transmission in Malaysia. Additional information on travel health notices can be found at the following link: http://wwwnc.cdc.gov/travel/notices.

2015 Human Case Summary*

West Nile Virus Illnesses Acquired in Florida: A total of ten human cases of WNV illness acquired in Florida have been reported in 2015; one in Duval County (November), four in Escambia County (July, August, and September), one in Hillsborough County (September), one in Pinellas County (July), one in Volusia County (July), and two in Walton County (June). Two asymptomatic positive blood donors have been reported in 2015; one in Hillsborough County (September) and one in Manatee County (October).

International Travel-Associated Chikungunya Fever Cases: Seventy cases of chikungunya with onset in 2015 have been reported in individuals with travel history to a chikungunya endemic country or area experiencing an outbreak in the two weeks prior to onset. Countries of origin were: Bolivia, Colombia (13), Ecuador, El Salvador (3), Guatemala (4), Haiti (2), Honduras (6), India (2), Jamaica (3), Mexico (10), Nicaragua (19), Puerto Rico (3), Trinidad and Tobago, Venezuela, and Virgin Islands. Counties reporting cases were: Brevard (2), Broward (9), Collier (2), Duval (2), Escambia, Hardee, Hillsborough (3), Lake, Lee (2), Levy, Martin, Miami-Dade (27), Monroe, Orange (3), Osceola, Palm Beach (5), Pinellas, Sarasota, Seminole (3), and Volusia (3). One case was reported in a non-Florida resident.

International Travel-Associated Dengue Fever Cases: Seventy-one cases of dengue with onset in 2015 have been reported in individuals with travel history to a dengue endemic country in the two weeks prior to onset. Countries of origin were: Bangladesh, Brazil (5), Colombia, Costa Rica, Cuba (21), Dominican Republic (4), Guatemala, Haiti (11), Hawaii (3), Honduras, India (3), Jamaica, Mexico (3), Nicaragua (2), Philippines (4), Puerto Rico, Thailand, Venezuela (6), and Vietnam. Counties reporting cases were: Clay (2), Collier, Duval, Hernando, Hillsborough (6), Broward (7), Lee (2), Miami-Dade (33), Monroe (2), Orange (2), Osceola, Palm Beach (5), Pinellas (3), St. Johns, St. Lucie (2), and Seminole (2). Five cases were reported in non-Florida residents. In 2015, 32 of the 71 cases of dengue reported in Florida have been serotyped by PCR. Additional serotyping and strain typing are being conducted.

	# of cases per serotype – 2015
DENV-1	9
DENV-2	10
DENV-3	6
DENV-4	6
DENV-1 and 3	1
	32

International Travel-Associated Malaria Cases: Forty-seven cases of malaria with onset in 2015 have been reported. Countries of origin were: Afghanistan, Angola, Cameroon (5), Central/South America, Democratic Republic of the Congo/Uganda, Dominican Republic (2), Eritrea, Gabon, Ghana (7), Guatemala (2), Haiti (5), India (4), Malawi, Niger, Nigeria (8), South Sudan, Sudan (2), Tanzania (2), and Uganda. Counties reporting cases were: Broward (10), Charlotte, Collier, Duval, Escambia, Hillsborough (2), Lake, Lee (2), Manatee, Monroe, Miami-Dade (12), Okaloosa, Orange (4), Osceola (2), Pinellas (2), Palm Beach (3), Sarasota, and Volusia. Twelve of the cases were reported in non-Florida residents.

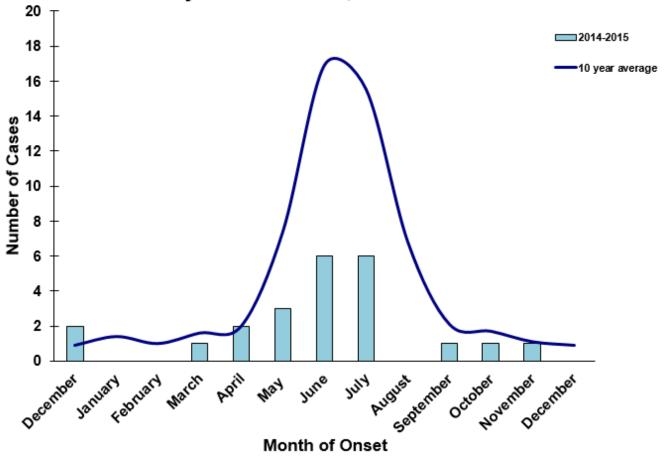
Thirty-six cases (77%) were diagnosed with *Plasmodium falciparum*. Nine cases were diagnosed with *Plasmodium vivax* (19%). One case (2%) was diagnosed with *Plasmodium malariae*. One case was diagnosed with *Plasmodium ovale* (2%).

Veterinary Cases*

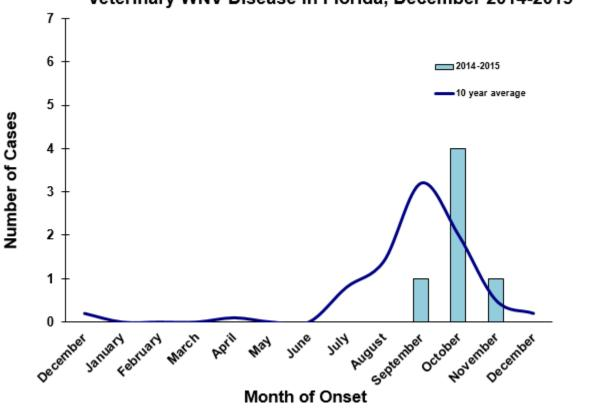
No horses with WNV or EEEV infection were reported this week.

^{*}Veterinary cases are reported by date of onset

Veterinary EEE in Florida, December 2014-2015



Veterinary WNV Disease in Florida, December 2014-2015



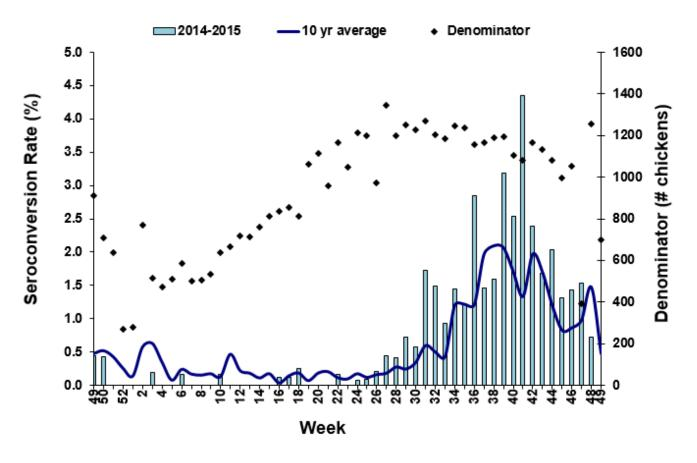
Sentinel Chickens*

The table below is for the reporting of confirmatory laboratory results from this week. Some of the samples were collected at earlier dates. The date of collection is recorded for samples collected on that day along with the total number of positives and the corresponding seroconversion rate for the week the sample was collected.

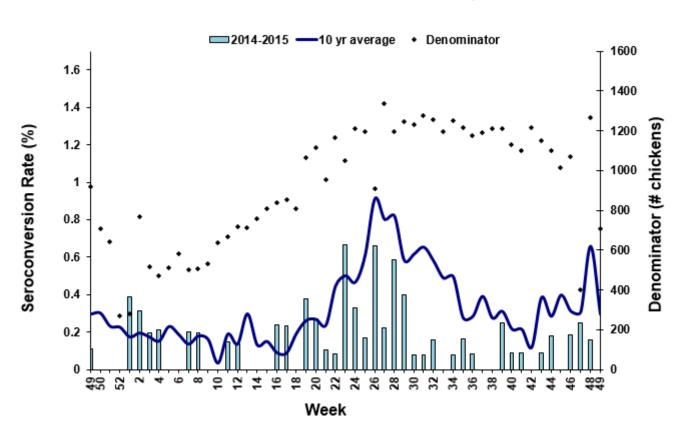
Seventeen sentinel chickens tested positive for antibodies to WNV this week in Brevard, Citrus, Hillsborough, Manatee, Nassau, Pasco, Pinellas, Seminole, Volusia, and Walton Counties. Three sentinel chickens tested positive for antibodies to EEEV this week in Citrus and Walton Counties. One sentinel chicken tested positive for antibodies to HJV this week in Walton County.

		Seroconversion Rates (%)				County Totals			
County	Collection Date	Flavi	SLEV	WNV	Alpha	EEEV	HJV	Collection Week	YTD
Brevard	11/19/15	1.85		1.85				1 WNV	9 WNV
Citrus	11/30/15	1.59		1.59	3.13	3.13		2 EEEV, 1 WNV	6 EEEV, 1 HJV, 5 WNV
Hillsborough	12/01/15	2.67		2.67				2 WNV	109 WNV, 2 EEEV
Manatee	11/18/15	5.63		5.63				4 WNV	35 WNV, 1 EEEV
Nassau	11/23/15	2.78		2.78				1 WNV	7 EEEV, 1 WNV
Pasco	11/23/15	7.14		7.14				3 WNV	32 WNV
Pinellas	11/16/15	1.89		1.89				1 WNV	53 WNV
Seminole	11/30/15	2.04		2.04				1 WNV	4 EEEV, 14 WNV, 1 SLEV
Sumter	12/01/15	5.56		5.56				2 WNV	9 WNV
Volusia	11/30/15	4.35		4.35				2 WNV	15 WNV, 1 SLEV, 1 HJV
Walton	11/03/15				1.10		1.10	1 HJV	
	11/16/15	3.33		3.33	1.10	1.10		1 EEEV, 3 WNV	22 EEEV, 6 HJV, 33 WNV, 1 SLEV
	11/30/15	3.23		3.23				1 WNV	

Sentinel Seroconversions to WNV in Florida, 2014-2015



Sentinel Seroconversions to EEEV in Florida, 2014-2015



Mosquito Pools

No mosquito pools tested positive for EEEV or WNV this week.

County	Collection Date	Result	Species	County YTD

Dead Birds

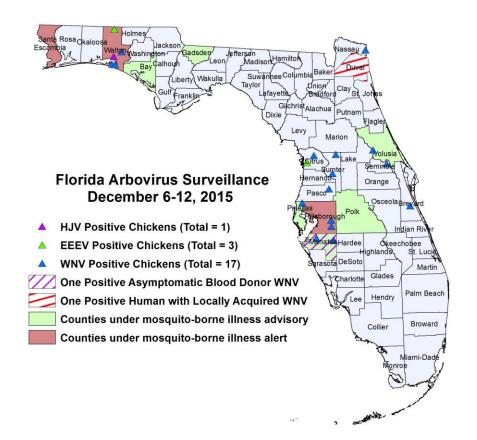
The Fish and Wildlife Conservation Commission (FWC) collects reports of dead birds, which can be an indication of arbovirus circulation in an area. This week, 11 reports representing 31 dead birds including 19 crows and 5 raptors were received from 7 counties.

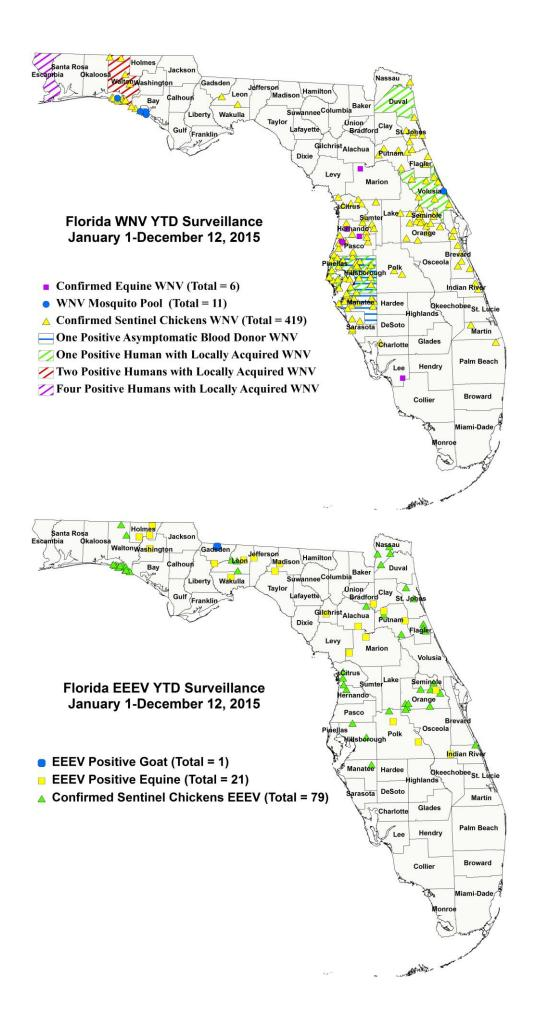
In 2015, 364 reports representing a total of 1034 dead birds (64 crows, 24 jay, 91 raptors, and 31 doves) were received from 47 of Florida's 67 counties. Please note that FWC collects reports of birds that have died from a variety of causes, not only arboviruses. Dead birds should be reported to www.myfwc.com/bird/.

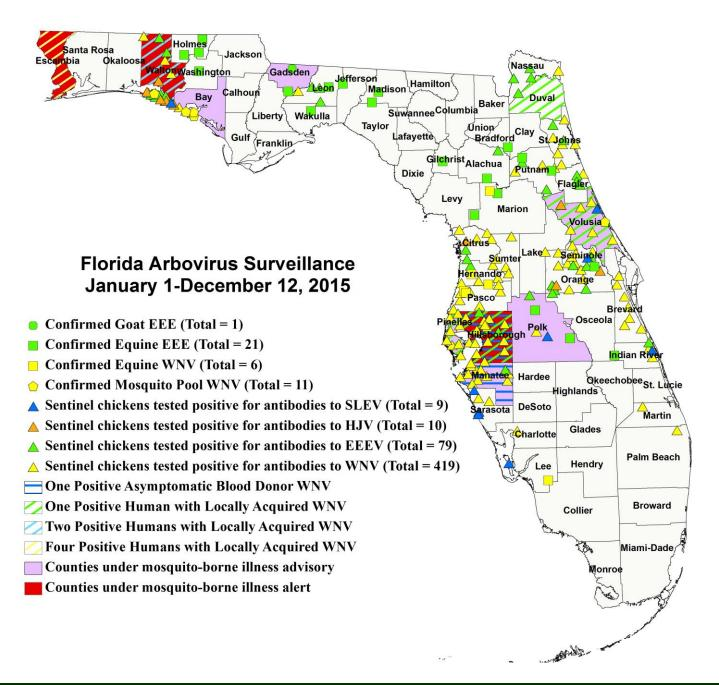
2015

County	Total Dead Birds	Crows	Jays	Raptors	Dove
Brevard	2	0	0	0	0
Collier	1	0	0	1	0
Hillsborough	1	0	0	1	0
Lee	20	19	0	1	0
Palm Beach	1	0	0	0	0
Polk	3	0	0	2	0
Sumter	3	0	0	0	0

Maps







	2015 Arbovirus Activity by County
County	Arbovirus Activity
Alachua	EEEV: 1 horse (6/16); 3 sentinels (7/13, 9/28)
Bay	WNV: 7 mosquito pools (7/29, 8/12); 12 sentinels (7/27, 8/4, 8/11, 8/14, 8/25, 9/1, 10/12, 11/9)
Brevard	WNV: 9 sentinels (6/24, 8/21, 8/26, 9/10, 9/23, 9/24, 10/14, 11/19)
Bradford	EEEV: 1 horse (4/23)
Charlotte	WNV: 1 sentinel (8/21)
Citrus	EEEV: 6 sentinels (5/12, 11/2, 11/30) HJV: 1 sentinel (7/6) WNV: 5 sentinels (9/14, 10/19, 11/2, 11/16, 11/30)
Duval	WNV: 1 human (November)
Escambia	WNV: 4 humans (July, August, September)
Flagler	EEEV: 7 sentinels (4/27, 6/1, 6/29, 7/20, 8/10, 10/26) WNV: 4 sentinels (7/20, 9/8, 9/14, 11/9)
Gadsden	EEEV: 1 goat (6/16); 1 horse (6/21)
Gilchrist	EEEV: 1 horse (4/18)

Hernando	WNV: 2 horses (10/30, 11/7); 16 sentinels (9/8, 9/14, 10/5, 10/12, 10/19, 10/26, 11/2, 11/9, 11/17)
	EEEV: 1 sentinel (11/23)
	WNV: 1 human (September); 1 asymptomatic blood donor (September); 109 sentinels (3/10, 4/22, 5/5,
Hillsborough	6/2, 7/7, 7/14, 7/21, 7/28, 8/4, 8/12, 8/18, 8/26, 9/1, 9/8, 9/15, 9/22, 9/29, 10/6, 10/14, 10/20, 10/28,
Tillisborougii	11/4, 11/9, 11/17, 11/23, 12/1)
	EEEV: 2 sentinels (8/26, 9/1)
Holmes	EEEV: 3 horses (7/16, 9/8, 11/8)
	EEEV: 1 sentinel (4/30)
Indian River	WNV: 3 sentinels (8/20, 9/18, 10/15)
	SLEV: 1 sentinel (10/28)
Jefferson	EEEV: 1 horse (7/25)
	SLEV: 1 sentinel (1/12)
Lee	WNV: 1 horse (10/10)
	EEEV: 1 horse (5/20); 3 sentinels (6/8, 7/13, 8/11)
Leon	WNV: 2 sentinels (8/21, 8/28)
Madison	, ,
Wiadison	EEEV: 2 horses (6/24, 7/19)
8.5 4	WNV: 1 asymptomatic blood donor (October); 35 sentinels (8/5, 8/25, 9/9, 9/23, 9/30, 10/7, 10/14, 10/20,
Manatee	10/27, 11/4, 11/18, 11/20)
	EEEV: 1 sentinel (11/20)
Marion	EEEV: 2 horses (6/14, 7/16)
	WNV: 1 horse (9/28)
Martin	WNV: 2 sentinels (10/9, 10/16)
Nassau	EEEV: 7 sentinels (5/29, 7/3, 7/10, 7/13, 9/28, 10/2, 10/16)
Na55au	WNV: 1 sentinel (11/23)
	EEEV: 1 horse (5/30); 15 sentinels (1/20, 1/29, 2/16, 2/23, 3/16, 4/20, 4/23, 5/18, 6/11, 6/29, 7/8, 7/13,
Orongo	7/30)
Orange	HJV: 2 sentinels (5/15, 8/25)
	WNV: 27 sentinels (8/3, 8/10, 8/25, 8/31, 9/9, 9/28, 10/12, 10/19, 10/26, 11/2, 11/5, 11/9)
Osceola	EEEV: 1 horse (5/3)
Palm Beach	WNV: 1 sentinel (4/27)
	WNV: 2 horses (10/12, 10/26); 32 sentinels (9/1, 9/22, 9/28, 10/6, 10/13, 10/20, 10/27, 11/4, 11/18,
Pasco	11/23)
	WNV: 1 human (July); 53 sentinels (6/29, 7/6, 7/20, 7/27, 8/3, 8/10, 8/17, 8/24, 8/31, 9/8, 9/14, 9/21, 9/14,
Pinellas	9/28, 10/5, 10/19, 10/26, 11/2, 11/9, 11/16)
	EEEV: 2 horses (6/30, 7/6); 2 sentinels (6/22)
Polk	WNV: 3 sentinels (9/29, 10/12, 10/19)
, o	SLEV: 1 sentinel (11/9)
	EEEV: 2 horses (3/16, 6/30); 2 sentinels (7/21, 10/6)
Putnam	WNV: 9 sentinels (7/21, 9/15, 9/22, 10/6, 10/20)
	SLEV: 3 sentinels (7/13, 11/6)
Sarasota	WNV: 7 sentinels (9/4, 9/11, 9/18, 10/9, 10/19)
	EEEV: 3 sentinels (6/8, 6/15, 7/6)
St. Johns	
	WNV: 17 sentinels (7/27, 9/8, 9/14, 9/21, 9/28, 10/19, 10/26, 11/2, 11/16)
0	EEEV: 4 sentinels (6/8, 6/29, 7/20, 8/31)
Seminole	WNV: 14 sentinels (8/10, 8/31, 9/8, 9/21, 9/28, 10/12, 10/26, 11/2, 11/30)
<u> </u>	SLEV: 1 sentinel (9/8)
Cumtor	
Sumter	WNV: 9 sentinels (1/20, 9/29, 10/13, 10/27, 12/1)
Sumer	WNV: 1 human (July); 3 mosquito pools (6/2,8/18); 15 sentinels (6/15, 7/13, 9/8, 9/21, 9/28, 11/2, 11/9,
	WNV: 1 human (July); 3 mosquito pools (6/2,8/18); 15 sentinels (6/15, 7/13, 9/8, 9/21, 9/28, 11/2, 11/9, 11/16, 11/30)
Volusia	WNV: 1 human (July); 3 mosquito pools (6/2,8/18); 15 sentinels (6/15, 7/13, 9/8, 9/21, 9/28, 11/2, 11/9, 11/16, 11/30) SLEV: 1 sentinel (8/31)
Volusia	WNV: 1 human (July); 3 mosquito pools (6/2,8/18); 15 sentinels (6/15, 7/13, 9/8, 9/21, 9/28, 11/2, 11/9, 11/16, 11/30) SLEV: 1 sentinel (8/31) HJV: 1 sentinel (9/8)
	WNV: 1 human (July); 3 mosquito pools (6/2,8/18); 15 sentinels (6/15, 7/13, 9/8, 9/21, 9/28, 11/2, 11/9, 11/16, 11/30) SLEV: 1 sentinel (8/31)
Volusia	WNV: 1 human (July); 3 mosquito pools (6/2,8/18); 15 sentinels (6/15, 7/13, 9/8, 9/21, 9/28, 11/2, 11/9, 11/16, 11/30) SLEV: 1 sentinel (8/31) HJV: 1 sentinel (9/8)
Volusia Wakulla	WNV: 1 human (July); 3 mosquito pools (6/2,8/18); 15 sentinels (6/15, 7/13, 9/8, 9/21, 9/28, 11/2, 11/9, 11/16, 11/30) SLEV: 1 sentinel (8/31) HJV: 1 sentinel (9/8) EEEV: 1 horse (10/9)
Volusia	WNV: 1 human (July); 3 mosquito pools (6/2,8/18); 15 sentinels (6/15, 7/13, 9/8, 9/21, 9/28, 11/2, 11/9, 11/16, 11/30) SLEV: 1 sentinel (8/31) HJV: 1 sentinel (9/8) EEEV: 1 horse (10/9) EEEV: 22 sentinels (1/5, 1/13, 3/23, 5/11, 5/18, 6/8, 6/15, 6/29, 7/14, 7/20, 8/4, 9/8, 11/16)
Volusia Wakulla	WNV: 1 human (July); 3 mosquito pools (6/2,8/18); 15 sentinels (6/15, 7/13, 9/8, 9/21, 9/28, 11/2, 11/9, 11/16, 11/30) SLEV: 1 sentinel (8/31) HJV: 1 sentinel (9/8) EEEV: 1 horse (10/9) EEEV: 22 sentinels (1/5, 1/13, 3/23, 5/11, 5/18, 6/8, 6/15, 6/29, 7/14, 7/20, 8/4, 9/8, 11/16) HJV: 6 sentinels (1/13, 5/18, 6/8, 9/8, 11/3)
Volusia Wakulla	WNV: 1 human (July); 3 mosquito pools (6/2,8/18); 15 sentinels (6/15, 7/13, 9/8, 9/21, 9/28, 11/2, 11/9, 11/16, 11/30) SLEV: 1 sentinel (8/31) HJV: 1 sentinel (9/8) EEEV: 1 horse (10/9) EEEV: 22 sentinels (1/5, 1/13, 3/23, 5/11, 5/18, 6/8, 6/15, 6/29, 7/14, 7/20, 8/4, 9/8, 11/16) HJV: 6 sentinels (1/13, 5/18, 6/8, 9/8, 11/3) WNV: 2 humans (June); 1 mosquito pool (7/27); 33 sentinels (2/9, 6/1, 6/29, 7/6, 7/20, 8/3, 8/10, 9/8,
Volusia Wakulla	WNV: 1 human (July); 3 mosquito pools (6/2,8/18); 15 sentinels (6/15, 7/13, 9/8, 9/21, 9/28, 11/2, 11/9, 11/16, 11/30) SLEV: 1 sentinel (8/31) HJV: 1 sentinel (9/8) EEEV: 1 horse (10/9) EEEV: 22 sentinels (1/5, 1/13, 3/23, 5/11, 5/18, 6/8, 6/15, 6/29, 7/14, 7/20, 8/4, 9/8, 11/16) HJV: 6 sentinels (1/13, 5/18, 6/8, 9/8, 11/3) WNV: 2 humans (June); 1 mosquito pool (7/27); 33 sentinels (2/9, 6/1, 6/29, 7/6, 7/20, 8/3, 8/10, 9/8, 9/14, 9/21, 10/5, 10/13, 10/19, 11/9, 11/10, 11/16, 11/30)

Acknowledgements and Data Sources

Contributors: Andrea Bingham, PhD, MSPH, Shaiasia Itwaru-Womack, MPH, Katherine Kendrick, MPH, and Danielle Stanek, DVM, DOH Bureau of Epidemiology; Lea Heberlein-Larson, Lylah Seaton, and Valerie Mock, DOH Bureau of Public Health Laboratories; Carina Blackmore, DVM, PhD, DOH Division of Disease Control and Health Protection.

For more surveillance information, please see the DOH website at: http://www.floridahealth.gov/diseases-and-conditions/mosquito-borne-diseases/surveillance.html

For arbovirus surveillance information for the United States, please see the Centers for Disease Control and Prevention website at: http://www.cdc.gov/ncidod/dvbid/westnile/surv&control.htm

**Case tallies included in the weekly Florida arbovirus surveillance report include confirmed and probable cases for EEE, WNV infection, SLE, dengue, chikungunya, and malaria by date of onset. Suspect cases are not included. Activity is mapped by county of exposure rather than county of residence. Case definitions being used in Florida are consistent with national criteria provided by the Council of State and Territorial Epidemiologists (CSTE) and may be viewed at: http://www.floridahealth.gov/diseases-and-conditions/disease-reporting-and-management/disease-reporting-and-surveillance/index.html. Case tallies reported by CDC do not include suspect cases and cases are reported by patient state of residence rather than where the exposure occurred. Data is provided by county health departments, Department of Health Bureau of Public Health Laboratories, Department of Agriculture and Consumer Services, mosquito control agencies, Florida Fish and Wildlife Conservation Commission, medical providers and veterinarians. Equine cases are provided by the Department of Agriculture and Consumer Services.