Florida FLU REVIEWS

Weeks 29-30: July 19 to August 1, 2015

Summer 2015

Summary

National influenza activity:

- In Minnesota, the first case of human infection with influenza A H3N2 variant virus (H3N2v) in the US in 2015 (week 29) after direct exposure to swine. No evidence of human-to-human transmission of H3N2v or any influenza-like illness among the case's contacts were reported. Swine influenza viruses do not normally infect humans, although sporadic human infections with swine influenza viruses (e.g. H3N2v, H1N1v, H1N2v) have occurred. More information can be found here: http://www.cdc.gov/flu/swineflu/
- Highly pathogenic avian influenza (HPAI) H5 viruses have been identified in U.S. backyard and commercial flocks of birds during the spring and summer of 2015. HPAI H5 has not been identified in Florida birds, but identifications are anticipated. No people have been identified with HPAI in Florida or the rest of the nation. To learn more about HPAI, please visit:

 $\underline{http://www.floridahealth.gov/diseases-and-conditions/diseases-from-animals/novel-influenza-viruses.html}$

State influenza and influenza-like illness (ILI)¹ activity:

- Emergency department (ED) and urgent care center (UCC) influenza-like illness (ILI) reported into ESSENCE-FL (Florida's syndromic surveillance system) visits have remained low, which is typical for this time of year.
- In week 29, the preliminary estimated number of deaths due to pneumonia and influenza in Florida is slightly lower than levels seen in previous years at this time.
- In weeks 29 and 30, 15 specimens were submitted to Bureau of Public Health Laboratories (BPHL) for influenza testing. Two specimens (13%) tested PCR positive for influenza A (H3).

Posted August 6, 2015 Produced by the Bureau of Epidemiology (BOE), Florida Department of Health (FDOH)

Posted on the BOE website: floridahealth.gov/floridaflu

Contributors: Heather Rubino, PhD; Ellen Dugan, MPH; Brandon Ramsey, BS; Leah Eisenstein, MPH; Lea Heberlein-Larson, MPH; Valerie Mock; Janet Hamilton, MPH

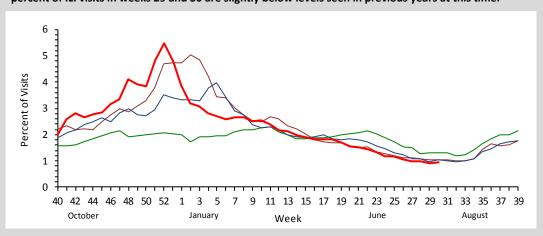


Table 1. Summary of Florida ILI Activity, Weeks 29 through 30, 2015

Measure	Difference from Previous Week		Current Week 30	Previous Week 29	Data Source ²
Percent of emergency department & urgent care center visits due to ILI	A	0.1%	0.9%	1.0%	ESSENCE-FL
Percent of laboratory specimens positive for influenza	A	10.0%	20.0%	10.0%	Laboratory Surveillance
Number of reported ILI outbreaks	N/A	0	0	0	EpiCom

ED and UCC Visits for ILI³ by Flu Season ED = emergency department, UCC = urgent care center

The percent of ILI visits to ESSENCE-FL participating facilities is low with a slight increase in activity during week 30 compared to week 29. The percent of ILI visits in weeks 29 and 30 are slightly below levels seen in previous years at this time.



The figure to the left shows the percent of influenza like-illness visits from ED and UCC chief complaints out of all visits as reported by participating ESSENCE-FL facilities (N=240) for Week 40, 2011 through Week 30, 2015, accessed August 5, 2015.



¹Influenza-like illness (ILI) is considered to be a fever >100°F AND sore throat and/or cough in the absence of another known cause.

²The Florida Department of Health (DOH) uses many different surveillance systems to measure influenza activity. A summary of all these systems can be found on our website at: floridahealth.gov/floridaflu

³ As of April 30, 2015, **FLS** was added to list of abbreviations in ESSENCE-FL and is now expanded to **Flu Like Symptoms**. As a result of this change, any visit with a chief complaint containing FLS will now code into the ILI syndrome and the Influenza subsyndrome. The historical records have been reprocessed to reflect this change.

P&I Mortality

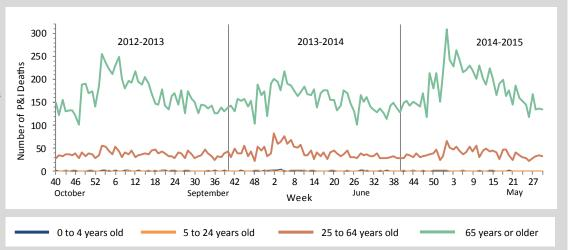
P&I = Pneumonia and Influenza

The figure below shows P&I deaths for all Florida counties by age group, week 40, 2012 through week 30, 2015, as reported into ESSENCE-FL. *Vital statistics death records data are currently considered to be complete through week 29, 2015.*

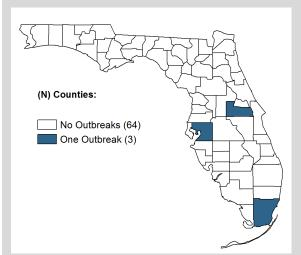
The total number of P&I deaths reported in week 29 is slightly lower than levels seen in previous years at this time.

168 preliminary estimated P&I deaths have been reported for week 30, 2015.

Based on a multi-year regression model to predict P&I mortality in the Florida population, no excess deaths were reported for week 29, 2015. The upper bound of the 95% confidence interval for prediction is 202 deaths.



Influenza and ILI Outbreaks



No outbreaks of influenza or ILI have been reported since week 28, 2015.

The map to the left shows the number of outbreaks reported in each Florida county since week 20, 2015, as reported by 11 a.m. August 5, 2015. In the last eight weeks, three outbreaks have been reported into EpiCom.

Influenza and ILI outbreaks during the summer months are particularly interesting as they may suggest unusual or severe influenza and ILI activity. This unusual activity might indicate or bring attention to a change in the virus or the introduction of a new virus. Florida's age, ethnic, and socioeconomic demographics, as well as the large number of out-of-state and international visitors put our state at risk of novel virus introduction, underscoring the importance of surveillance for influenza and ILI outbreaks even during the summer months.

Laboratory Viral Surveillance

The figure below shows the percentage of positive tests for respiratory viruses reported by the National Respiratory and Enteric Viral Surveillance System (NREVSS) and participating and validated laboratories using Electronic Lab Reporting (ELR) with FDOH. Currently, 11 facilities are reporting data for the 2014-2015 season; nine reporting through NREVSS and two reporting through ELR.

Rhinoviruses continue to be commonly circulating at this time. These viruses circulate annually in Florida and also regularly fluctuate between weeks, thus this trend is expected.

