FLORIDA INFLUENZA SURVEILLANCE

Week 13: March 23rd 2008—March 29th 2008



Kateesha McConnell, MPH, FL EIS Fellow
Kate Goodin, MPH, Surveillance Epidemiologist
Lillian Stark, PhD, MPH, MS, Bureau of Laboratories-Tampa
Valerie Mock, Bureau of Laboratories—Jacksonville
Julian Everett, Influenza Coordinator



IN THIS ISSUE:

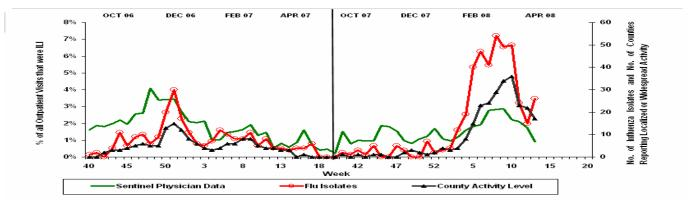
- I. Summary
- II. FSPISN Influenza-like Illness Statewide Graph
- III. Florida Pneumonia and Influenza Mortality Surveillance
- IV. FDOH Laboratory Surveillance
- V. Laboratory and Influenza-like Illness Surveillance by Region
- VI. County Influenza Activity Map
- VII. Reports of Influenza or Influenza-like Illness (ILI) Outbreaks
- VIII. Notifiable Disease Reports: Influenza-assoc. deaths in children & post-influenza infection encephalitis
- IX. Summary of Worldwide A/H5N1 Influenza Activity

I. SUMMARY

This is twenty-sixth weekly Florida influenza surveillance report for the 2007-08 season. Influenza surveillance in Florida consists of six surveillance components: 1) Florida Sentinel Physician Influenza Surveillance Network (FSPISN)*; 2) Florida Pneumonia & Influenza Mortality Surveillance System; 3) State laboratory viral surveillance; 4) County influenza activity levels; 5) Notifiable Disease Reports: Influenza-associated deaths in children & post-influenza infection encephalitis: 6) Influenza or ILI outbreaks.

Each week an activity code for the state as a whole is reported to the Centers for Disease Control and Prevention (CDC). There are five possible categories: No Activity, Sporadic, Local, Regional, or Widespread. Local activity has been reported for Florida for this reporting week (Week 13). There has been an increase in influenza activity in the Centraleast region of Florida as well as recent lab confirmed cases. Because of this increase, Florida meets the CDC local activity definition. The CDC definition for local activity is: Outbreaks of influenza or increases in influenza-like illness (ILI) cases and recent laboratory confirmed influenza in a single region of the state. The CDC report can be viewed at http://www.cdc.gov/flu/weekly/usmap.htm.

During week 13 the proportion of patient visits for influenza-like illness (ILI) as reported by the Florida Sentinel Physician Influenza Surveillance Network was 0.91 percent. This is below the state threshold for moderate activity of 1.75 percent. Fifteen of the 26 specimens tested by Bureau of Laboratories were positive for influenza. One county reported widespread activity and sixteen counties reported localized activity. Twenty-five counties reported sporadic activity and 7 counties reported no activity. Nineteen counties did not report. The graph below shows the progression of the 2006-07 & 2007-08 Florida influenza seasons as monitored by three** of six surveillance systems.



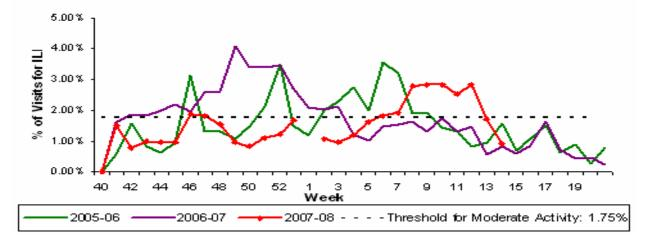
*The purposes of these surveillance systems are to determine when and where influenza activity is occurring, to identify circulating viruses, to detect changes in the circulating influenza viruses, to track patterns of influenza-associated morbidity and mortality and estimate the overall impact of influenza in the state of Florida.

**1) FSPISN, 2) State Laboratory Viral Surveillance, and 3) County Activity Levels.

II. FSPISN INFLUENZA-LIKE ILLNESS STATEWIDE GRAPH

During week 13, 0.91%* of patient visits to Florida sentinel providers were due to ILI. This percentage is below the statewide baseline of 1.75%**. The percentage of visits ranged from 0.00% in the Southwest region to 2.05% in the Centraleast region. For the 2006-07 influenza season the statewide ILI activity percent 0.82% for week 13.

Percentage of Visits for Influenza-like Illness Reported by Sentinel Providers Statewide Summary 2007-08, 2006-07, and 2005-06



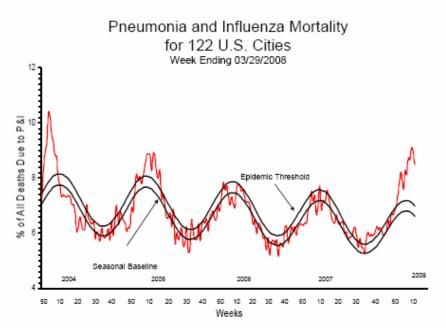
*FSPISN reporting is incomplete for this week (39%). Numbers may change as more reports are received.

**The 2006—07 threshold for moderate activity is calculated from the previous 3 years of FSPISN data. Only weeks with 10% or greater of laboratory specimens testing positive are included in the calculation. The threshold is only specific to 2007—08 data.

III. Florida Pneumonia and Influenza Mortality Surveillance

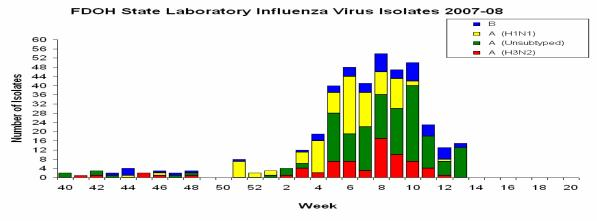
Florida is currently in the process of updating P& I mortality surveillance. Please refer to the national data compiled by the CDC below.

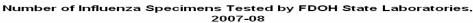
Pneumonia and Influenza (P&I) Mortality Surveillance: During week 13, 8.5% of all deaths reported through the 122 Cities Mortality Reporting System were reported as due to P&I. This percentage is above the epidemic threshold of 7.0% for week 13. Including week 13, P&I mortality has been above epidemic threshold for twelve consecutive weeks.

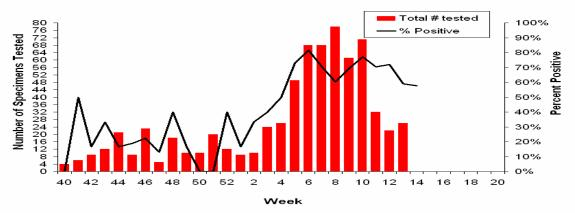


IV. FDOH LABORATORY SURVEILLANCE

Since September 30th, 2007, Florida Department of Health Laboratories have tested a total of 703 specimens for influenza viruses and 401 (57%) were positive. Among the 401 influenza viruses, 346 (86%) were influenza A viruses and 55 (14%) were influenza B viruses. Of the 346 influenza A viruses, 69 were A H3N2, 107 were H1N1, and 170 were A unsubtyped. Of the 55 influenza B viruses 47 were Shanghai, 2 were Malaysia and 6 were unknown. Laboratory information is preliminary and may change as additional results are received. Totals from previous weeks have been adjusted to reflect correct specimen numbers.



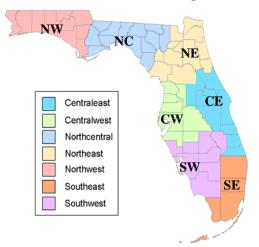




													3 Infl		a Lat				es by			nd C													
	Alachua	Bay	Bradford	Brevard	Broward	Clay	Charlotte	Citrus	Miami-Dade	DeSoto	Dixie	Duval	Escambia	Hamilton	Hardee	Hillsborough	Holmes	Indian River	Jackson	Leon	Levy	Marion	Nassau	Okechobee	Orange	Palm Beach	Pasco	Pinellas	Polk	Santa Rosa	Sarasota	Seminole	St. Johns	Washington	Volusia
Veek										_						_																			L
1 A									1	2																									L
В																																			
2 A												2														2									
В																																			
3 A	2											1						2				1			3					2					Г
В												1																							Г
4 A	1								8															1	3	1				2					Г
В									2			1																							T
5 A	10								17			1										1			1					6		1			t
В	1								1			i i				1									1					_					t
6 A	8								5	3		2				2				2	2	4			5	1			1	5	1	1		1	t
В	1	_							1	_															_	i i				1					t
7 A	2					1			7	1		7			1	2		2		2	1	4		1					2	<u> </u>		2	1	1	H
B						<u> </u>			-			-			<u> </u>	1					<u> </u>			1									- '		H
8 A	3	4				2	2			1		3			1	1			6	1				<u>'</u>	1					6	5	2		1	H
B	- 3	-	-							-					<u> </u>	1		-	- 0	1					1	1			1	3	1				H
9 A	4				2	8				1		1	1		12	3			1	3		1	1		1	_ '	1		1	J	1			2	H
В	4							-		-		- '	_ '	-	1 1	J		2		J	_	- '	-		- 1		_ '	1	_ '			_			H
	2		1	3		1			2	1	- 1	10		1	-	- 1				2			-		1			1		- 1	1	- 1	2		H
10 A	2		2	- 5		2	4	-		1	1	10		1	-	1		-					-		1			1	4	1		1			H
B	٠.							٠.				_				1		2							_				3		_	1			H
11 A	1		1					1				3				2		1			1				3						2				L
В									<u> </u>							2		2					1		1	1									L
12 A									3			3									1												1		L
В					1							1				1		3																	L
13 A			1													1		7		1					1	2									
В																2																			

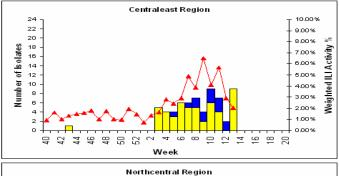
IV. LABORATORY AND INFLUENZA-LIKE ILLNESS (ILI) SURVEILLANCE BY REGION

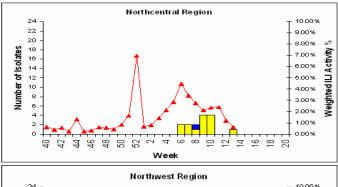
Influenza Surveillance Regions

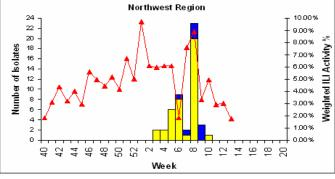


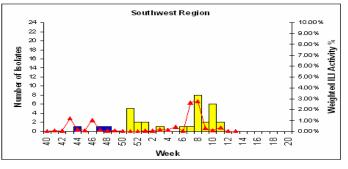
The table below shows the weighted ILI activity by region as reported by Florida sentinel physicians for the 2006-07 & 2007-08 seasons. The graphs below include ILI activity as reported by sentinel physicians and FDOH laboratory data.

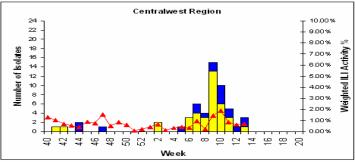
Week 13: FSPISN Weighted ILI Activity, by Region 2006-07 & 2007-08 Seasons									
REGION	2007-08 ILI %	2006-07 ILI %							
Centraleast	2.05%	2.20%							
Centralwest	0.72%	0.63%							
Northcentral	0.63%	0.39%							
Northeast	1.11%	0.37%							
Northwest	1.74%	0.43%							
Southeast	0.40%	0.58%							
Southwest	0.00%	0.00%							

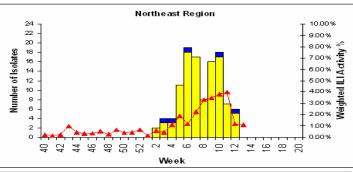


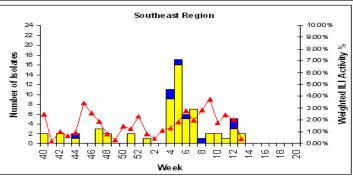












- Influenza A specimens FDOH Laboratories
- Influenza B specimens FDOH Laboratories
- % of visits for ILI, reported by sentinel providers

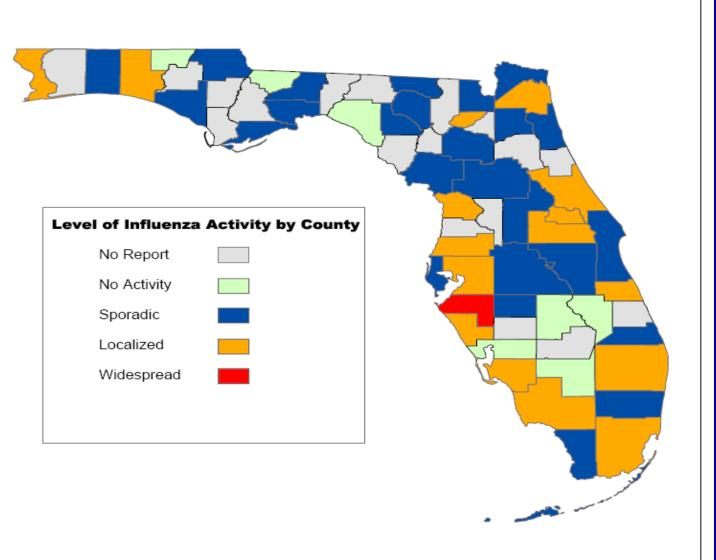
V. COUNTY INFLUENZA ACTIVITY MAP

During week 13, one county reported widespread activity (Manatee). Sixteen counties reported localized activity (Citrus, Collier, Dade, Duval, Escambia, Hillsborough, Indian River, Lee, Orange, Palm Beach, Pasco, Sarasota, Seminole, Union, Volusia, Walton). Twenty-five counties (Alachua, Baker, Bay, Brevard, Broward, Clay, Franklin, Hamilton, Hardee, Jackson, Lafayette, Lake, Leon, Levy, Marion, Martin, Monroe, Nassau, Okaloosa, Osceola, Pinellas, Polk, St. Johns, Suwannee, Wakulla) reported sporadic activity. Seven counties reported no activity. Nineteen counties did not report.

Weekly County Influenza Activity

(Week ending March 29, 2008 - Week 13)

County influenza activity levels are reported by county health department epidemiologists





Florida Department of Health Bureau of Epidemiology

Disclaimer

This product is for reference purposes only and is not to be construed as a legal document. Any reliance on the information contained herein is at the user's own risk. The Florida Department of Health and its agents assume no responsibility for any use of the information contained herein or any loss resulting therefrom. Map printed April 4, 2008

COUNTY INFLUENZA ACTIVITY LEVEL DEFINITIONS

0 = No Activity:

Overall clinical activity remains low with no laboratory confirmed cases[†] in the county.

1 = Sporadic:

- And/or a. Isolated cases of laboratory confirmed influenza[†] in the county.
 - b. An ILI[§] outbreak in a single setting[‡] in the county. (No detection of decreased ILI[§] activity by surveillance systems*)

2=Localized:

And/or

- a. An increase of ILI§ activity detected by a *single* surveillance system* within the county. (An increase in ILI[§] activity has not been detected by *multiple* ILI surveillance systems.)
- b. Two or more outbreaks (ILI§ or lab confirmed) detected in a *single* setting in the

AND

c. Recent (within past three weeks) laboratory evidence[†] of influenza activity in the county.

3=Widespread:

- a. An increase in ILI[§] activity detected in ≥2 surveillance systems in the county.
- b. Two or more outbreaks ((ILI§ or laboratory confirmed) detected in *multiple* settings in the county.

No Report: (No report was received from the county at the time of publication)

- [†] Laboratory confirmed case = case confirmed by rapid diagnostic test, antigen detection, culture, or PCR,
- § ILI = Influenza-like illness, fever 3100°F AND sore throat and/or cough in the absence of another known cause.
- *ILI surveillance system activity can be assessed using a variety of surveillance systems including sentinel providers. school/workplace absenteeism, long-term care facility (LTCF) surveillance, correctional institution surveillance, hospital emergency department surveillance and laboratory surveillance.
- [‡]Settings include institutional settings (LTCFs, hospitals, prisons, schools, companies) & the community.

VI. REPORTS OF INFLUENZA OR INFLUENZA-LIKE ILLNESS (ILI) OUTBREAKS

During week 13, there have been two influenza associated deaths in the Centralwest region of the state. The investigation is ongoing and details will follow in the next influenza report.

On March 20, 2008 the Hillsborough CHD Epidemiology Program received a call from a local ER physician regarding three residents at an Assisted Living Facility that tested positive for Influenza A by Rapid Flu test. Out of the 99 residents, 13 were sent to the hospital with ILI symptoms. Of the 13, 5 tested positive for Influenza A and were treated with Tamiflu. Of the eight other probable cases seven were treated with Tamiflu. Four employees ill with ILI symptoms were not tested for influenza. All but one of the ill residents had received the flu vaccine earlier this year and 90% of the total residents in the facility had also received the influenza vaccine.

The Nassau CHD observed a substantial increase in flu activity at numerous health care sites beginning 2/4/08 and peaking 02/24-29. Two clinics reported 145 ILIs and 93 confirmed cases of influenza using rapid flu test kits. Of the 93 confirmed cases, 85 were type A, 3 were type B. and 5 were unknown.

The Brevard CHD received a phone call on 02/22/08 from a local assisted living facility regarding an outbreak of respiratory illness in patients. Ten of the 39 Alzheimer's and dementia residents were experiencing flu like symptoms of fever, cough, and congestion with onset dates from 02/19/08 to 02/22/08. All residents of the facility had been vaccinated for influenza in November 2007. Prophylaxis was initiated in symptomatic individuals and unvaccinated staff received the influenza vaccine along with Tamiflu.

VII. NOTIFIABLE DISEASE REPORTS: INFLUENZA-ASSOCIATED DEATHS AMONG CHILDREN (<18 YEARS) & POST-INFLUENZA INFECTION ENCEPHALITIS

As of the week ending March 29, 2008, there was one influenza-associated death among those <18 years or age and/ or post influenza infection encephalitis were reported in the state of Florida.

Reportable Disease	# of Cases 07-08 Influenza Season
Influenza-associated deaths among those <18 years of age	2
Post-influenza infection encephalitis	0

Influenza-associated deaths among those < 18 years of age and/or post-influenza infection encephalitis are reportable; case report forms can be accessed at: http://www.doh.state.fl.us/disease ctrl/epi/topicscrforms.htm.

Update 04/03/2008

Since the recent outbreak activity began at the end of December 2003, there have been a total of 378 confirmed human cases and 239 deaths. Cases and deaths occurred in the following nations: Azerbaijan 8 cases and 5 deaths; Cambodia 7 cases and 7 deaths; China 30 cases and 20 deaths; Djibouti 1 case 0 deaths; Egypt 47 cases and 20 deaths; Indonesia 132 cases and 107 deaths; Iraq 3 cases and 2 deaths; Lao People's Democratic Republic 2 cases and 2 deaths; Myanmar 1 case and 0 deaths; Nigeria 1 case and 1 death; Thailand 25 cases and 17 deaths; Turkey 12 cases and 4 deaths; and, Vietnam 106 cases and 52 deaths.

Changes in the WHO case definition for human infection with avian influenza H5N1 can be found here: http://www.who.int/csr/disease/avian_influenza/guidelines/case_definition2006_08_29/en/index.html
For a complete analysis and summary of WHO confirmed human cases of H5N1 from 12/1/2003 to current, please visit: http://www.who.int/csr/disease/avian_influenza/guidelines/wer8126/en/index.html

There was no new activity posted during week 13 of cases of human infection with avian influenza H5N1.

During weeks 11-12, the Ministry of Health in Viet Nam announced a new fatal human case of avian influenza A (H5N1). The case was a 11-year-old male from the Thanh Liem district, Ha Nam province with symptom onset March 4, hospitalization on March 9, and died on March 14. A history of contact with sick and/or dead poultry was noted prior to illness.

The current phase of alert as defined by the WHO global influenza preparedness plan is phase 3, which states that human infections with a new subtype are occurring, but no human-to-human spread, or at most rare instances of spread to a close contact. At the present time the WHO is not recommending restrictions on travel to areas affected by H5N1 avian influenza, but is suggesting that travelers to these areas avoid contact with live animal markets and poultry farms, and any free-ranging or caged poultry. Evidence suggests that the primary route of infection at this time is associated with direct contact with infected poultry, or surfaces and objects contaminated by their droppings.

