# FLORIDA INFLUENZA SURVEILLANCE

Week 42: October 12th 2008—October 18th 2008



Kateesha McConnell, MPH, Respiratory Disease Surveillance Epidemiologist
Kate Goodin, MPH, Surveillance Epidemiologist
Lillian Stark, PhD, MPH, MS, Bureau of Laboratories-Tampa
Valerie Mock, Bureau of Laboratories-Jacksonville
Julian Everett, Influenza Coordinator



### **IN THIS ISSUE:**

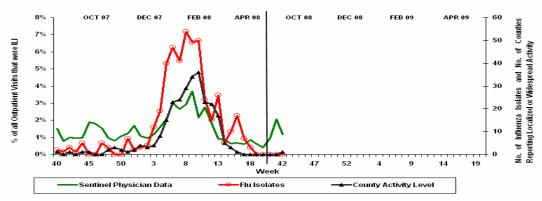
- I. Summary
- II. FSPISN Influenza-like Illness Statewide Graph
- III. Florida Pneumonia and Influenza Mortality Surveillance
- IV. FDOH Laboratory Surveillance
- V. Laboratory and Influenza-like Illness Surveillance by Region
- VI. County Influenza Activity Map
- VII. Reports of Influenza or Influenza-like Illness (ILI) Outbreaks
- VIII. Notifiable Disease Reports: Influenza-associated deaths in children & post-influenza infection encephalitis
- IX. Summary of Worldwide A/H5N1 Influenza Activity

### I. SUMMARY

This is the third weekly Florida influenza surveillance report for the 2008-09 season. Influenza surveillance in Florida consists of six surveillance components\*: 1) Florida Sentinel Physician Influenza Surveillance Network (FSPISN); 2) Florida Pneumonia & Influenza Mortality Surveillance System; 3) State laboratory viral surveillance; 4) County influenza activity levels; 5) Notifiable Disease Reports: Influenza-associated deaths in children & post-influenza infection encephalitis; 6) Influenza or ILI outbreaks.

During week 42 (10/12/08-10/18/08), the proportion of patient visits for influenza-like illness (ILI) as reported by the Florida Sentinel Physician Influenza Surveillance Network was 1.16 percent. This is below the state threshold for moderate activity of 2.98 percent. None of the ten ILI specimens tested by Bureau of Laboratories were positive for influenza. No counties reported widespread activity and one reported localized activity. Nine counties reported sporadic activity and 40 counties reported no activity. Seventeen counties did not report. The graph below shows the progression of the 2007-08 & 2008-09 Florida influenza seasons as monitored by three\*\* of six surveillance systems.

Each week an activity code for the state as a whole is reported to the Centers for Disease Control and Prevention (CDC). There are five possible categories: No Activity, Sporadic, Local, Regional, or Widespread. Sporadic activity has been reported in Florida for this reporting week (week 42). There has been early influenza activity in the state prior to week 40, the official start of flu season. Because of this activity, Florida meets the CDC sporadic activity definition. The CDC definition for sporadic activity is: Small numbers of laboratory-confirmed influenza cases or a single laboratory-confirmed influenza outbreak has been reported, but there is no increase in cases of ILI and no reported increase in the number of cases of ILI. The CDC report can be viewed at http://www.cdc.gov/flu/weekly/usmap.htm.



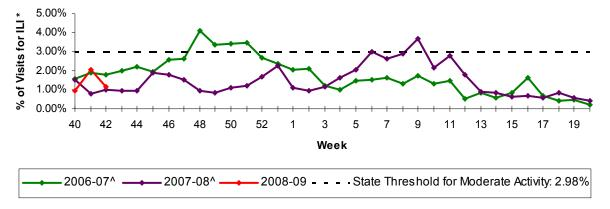
<sup>\*</sup>The purposes of these surveillance systems are to determine when and where influenza activity is occurring, to identify circulating viruses, to detect changes in the circulating influenza viruses, to track patterns of influenza-associated morbidity and mortality and estimate the overall impact of influenza in the state of Florida.

<sup>\*\*1)</sup> FSPISN, 2) State Laboratory Viral Surveillance, and 3) County Activity Levels.

## II. FSPISN INFLUENZA-LIKE ILLNESS STATEWIDE GRAPH

During week 42, 1.16%\* of patient visits to Florida sentinel providers were due to ILI. This percentage is below the statewide threshold for moderate activity of 2.98%\*\*. The percentage of visits ranged from 0.01% in the Northeast and 2.92% in the Northwest region.

Percentage of Visits for Influenza-like Illness Reported by Sentinel Providers
Statewide Summary 2008-09, 2007-08, and 2006-07



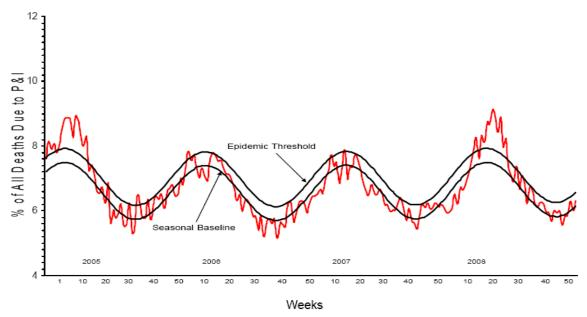
<sup>\*</sup>FSPISN reporting is incomplete for this week (53% of providers reported). Numbers may change as more reports are received. Data displayed is weighted to the state population.

### III. FLORIDA PNEUMONIA AND INFLUENZA MORTALITY SURVEILLANCE

Please refer to the most recent national data compiled by the CDC below. Three major metropolitan locations participate in the national 122 Cities Mortality Reporting System. Florida is currently in the process of updating the Florida Pneumonia and Influenza Mortality Surveillance System (FPIMSS). Twenty-three counties participate in the FPIMSS. During week 42, six counties did not report. Data from all participating counties are required to accurately display the data in this report.

**Pneumonia and Influenza (P&I) Mortality Surveillance:** During week 42, 6.3% of all deaths reported through the 122-Cities Mortality Reporting System were due to P&I. This percentage is below the epidemic threshold of 6.6% for week 42.

# Pneumonia and Influenza Mortality for 122 U.S. Cities Week ending 10/18/2008

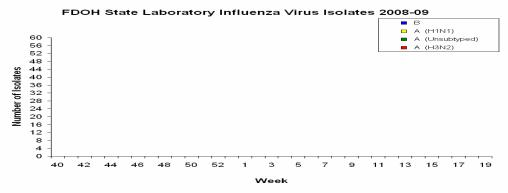


<sup>\*\*</sup>The 2008—09 threshold for moderate activity is calculated from FSPISN data. The threshold for moderate activity is the mean percentage of patient visits for ILI during influenza weeks for the previous three seasons plus two standard deviations. Only weeks with 10% or greater of laboratory specimens testing positive are included in the calculation. Due to wide variability in regional level data, it is not appropriate to apply the state baseline to regional data.

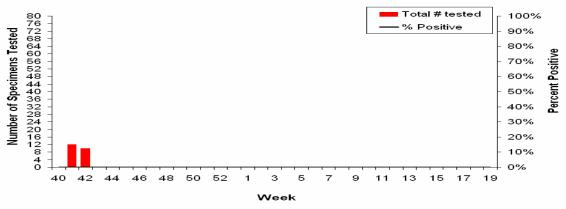
<sup>^</sup> There was no week 53 during the 2006-07 and 2007-08 seasons; the week 53 data point for those seasons is an average of weeks 52 and 1.

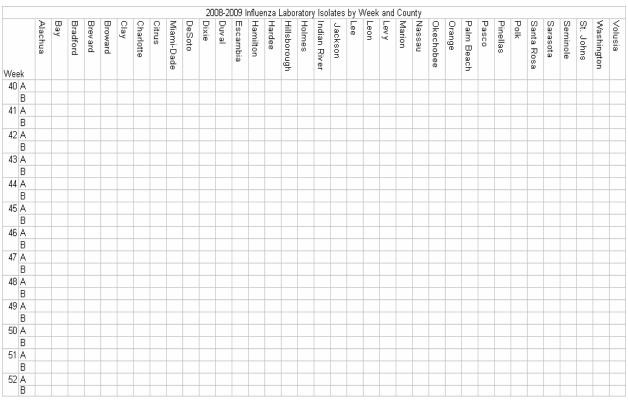
### IV. FDOH LABORATORY SURVEILLANCE

During week 42, Florida Department of Health Bureau of Laboratories tested a total of 10 specimens for influenza viruses. None were positive. Laboratory information is preliminary and may change as additional results are received. Totals from previous weeks will be adjusted to reflect correct specimen numbers. During August and September prior to the "official" start of the influenza surveillance season, the Bureau of Laboratories tested three specimens that were positive for influenza. Two were influenza A H1N1 one each from Nassau and Orange counties. The other was PCR positive for Influenza A H3 in Hillsborough county.



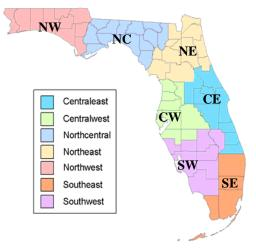
Number of Influenza Specimens Tested by FDOH State Laboratories, 2008-09






# IV. LABORATORY AND INFLUENZA-LIKE ILLNESS (ILI) SURVEILLANCE BY REGION

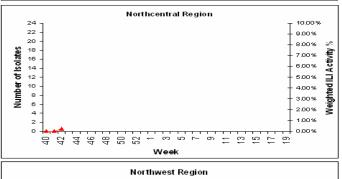


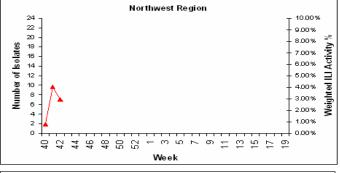


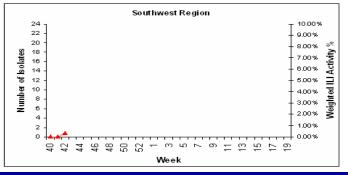
The table below shows the weighted ILI activity by region as reported by Florida sentinel physicians for the 2007-08 & 2008-09 seasons. The graphs below include ILI activity as reported by sentinel physicians and FDOH laboratory data.

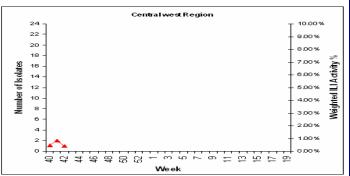
Week 42: FSPISN Weighted ILI Activity, by Region 2007-08 & 2008-09 Seasons			
REGION	2008-09 ILI %	2007-08 ILI %	
Centraleast	0.93%	0.73%	
Centralwest	0.42%	0.85%	
Northcentral	0.26%	0.55%	
Northeast	0.01%	0.17%	
Northwest	2.92%	2.59%	
Southeast	2.00%	2.85%	
Southwest	0.35%	0.08%	

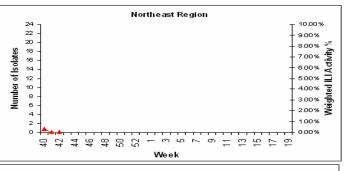


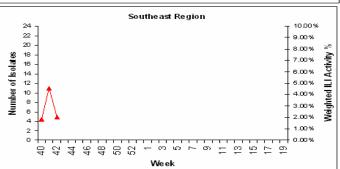








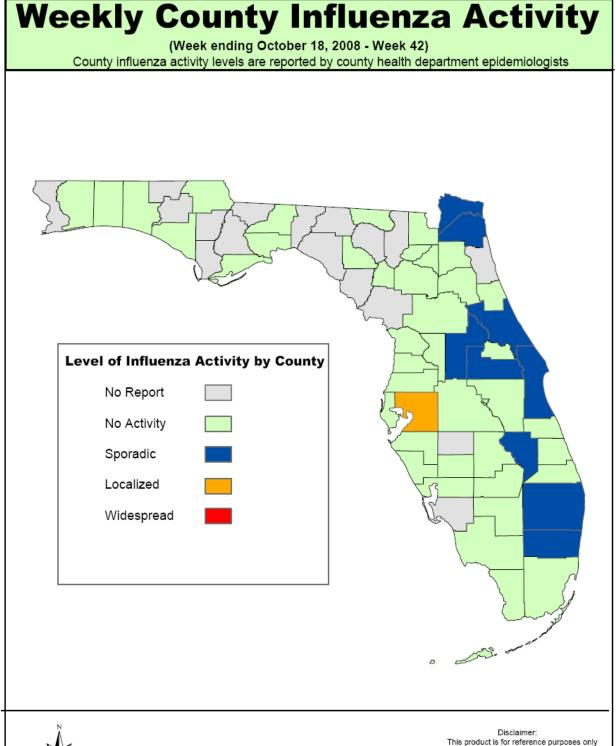




- Influenza A specimens FDOH Laboratories
- Influenza B specimens FDOH Laboratories
- % of visits for ILI, reported by sentinel providers

### V. COUNTY INFLUENZA ACTIVITY MAP

During week 42, no counties reported widespread activity and one county (Hillsborough) reported localized activity. Nine counties (Brevard, Broward, Duval, Lake, Nassau, Okeechobee, Orange, Palm Beach, Volusia) reported sporadic activity. Forty counties reported no activity. Seventeen counties did not report.





# Florida Department of Health Bureau of Epidemiology

Disclamer:
This product is for reference purposes only and is not to be construed as a legal document. Any reliance on the information contained herein is at the user's own risk. The Florida Department of Health and its agents assume no responsibility for any use of the information contained herein or any loss resulting there from. Map printed October 27, 2008

### COUNTY INFLUENZA ACTIVITY LEVEL DEFINITIONS

### 0 = No Activity:

Overall clinical activity remains low with no laboratory confirmed cases<sup>†</sup> in the county.

### 1 = Sporadic:

And/or a. Isolated cases of laboratory confirmed influenza<sup>†</sup> in the county.

b. An ILI§ outbreak in a single setting<sup>‡</sup> in the county. (No detection of decreased ILI§ activity by surveillance systems\*)

### 2 = Localized:

And/or

- (a. ILI<sup>§</sup> activity detected by a *single* surveillance system\* within the county. ILI<sup>§</sup> activity has not been detected by *multiple* ILI surveillance systems.)
- b. Two or more outbreaks (ILI§ or lab confirmed) detected in a *single* setting in the county.

#### AND

c. Recent (within past three weeks) laboratory evidence<sup>†</sup> of influenza activity in the county.

### 3 = Widespread:

And/or €

- a. An increase in ILI<sup>§</sup> activity detected in ≥2 surveillance systems in the county.
- b. Two or more outbreaks ((ILI§ or laboratory confirmed†) detected in *multiple* settings‡ in the county.

**No Report:** (No report was received from the county at the time of publication)

- <sup>†</sup> Laboratory confirmed case = case confirmed by rapid diagnostic test, antigen detection, culture, or PCR.
- §ILI = Influenza-like illness, fever 3 100°F AND sore throat and/or cough in the absence of another known cause.
- \*ILI surveillance system activity can be assessed using a variety of surveillance systems including sentinel providers. school/workplace absenteeism, long-term care facility (LTCF) surveillance, correctional institution surveillance, hospital emergency department surveillance and laboratory surveillance.
- <sup>‡</sup>Settings include institutional settings (LTCFs, hospitals, prisons, schools, companies) & the community.

## VI. REPORTS OF INFLUENZA OR INFLUENZA-LIKE ILLNESS (ILI) OUTBREAKS

During week 42, there were no reports of influenza or influenza-like illness outbreaks in the state.

County Health Department epidemiologists should report Influenza and ILI outbreaks via EpiCom at: https:// fdens.com/vabtrs/GateStart.aspx within the Influenza Forum.

## VII. NOTIFIABLE DISEASE REPORTS: INFLUENZA-ASSOCIATED DEATHS AMONG CHILDREN (<18 YEARS) & POST-INFLUENZA INFECTION ENCEPHALITIS

As of the week ending October 18, 2008, there were no influenza-associated deaths among those <18 years of age and/ or post influenza infection encephalitis reported in the state of Florida.

Reportable Disease	# of Cases 08-09 Influenza Season
Influenza-associated deaths among those <18 years of age	0
Post-influenza infection encephalitis	0

Influenza-associated deaths among those <18 years of age and/or post-influenza infection encephalitis are reportable; case report forms can be accessed at: http://www.doh.state.fl.us/disease ctrl/epi/topicscrforms.htm.

Update 10/10/2008

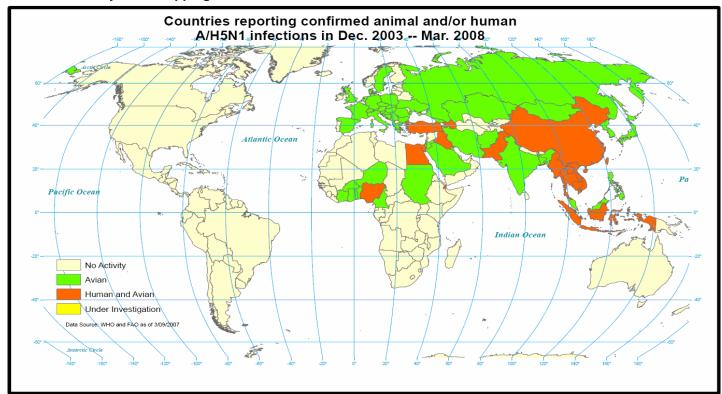
Since the outbreak activity began at the end of December 2003, there have been a total of 387 confirmed human cases and 245 deaths. Cases and deaths have occurred in the following nations: Azerbaijan 8 cases and 5 deaths; Bangladesh 1 case 0 deaths; Cambodia 7 cases and 7 deaths; China 30 cases and 20 deaths; Djibouti 1 case 0 deaths; Egypt 50 cases and 22 deaths; Indonesia 137 cases and 112 deaths; Iraq 3 cases and 2 deaths; Lao People's Democratic Republic 2 cases and 2 deaths; Myanmar 1 case and 0 deaths; Nigeria 1 case and 1 death; Pakistan 3 cases and 1 death. Thailand 25 cases and 17 deaths; Turkey 12 cases and 4 deaths; and, Vietnam 106 cases and 52 deaths. For a complete analysis and summary of WHO confirmed human cases of H5N1 from 12/1/2003 to current, please visit: http://www.who.int/csr/disease/avian\_influenza/ai\_timeline/en/index.html

Changes in the WHO case definition for human infection with avian influenza H5N1 can be found here: http://www.who.int/csr/disease/avian\_influenza/guidelines/case\_definition2006\_08\_29/en/index.html

During weeks 41 and 42 there were no new updates of influenza A H5N1 infections. However, there were reports from the Health Protection Agency (HPA) sentinel general practice (GP) virological surveillance scheme of osel-tamavir resistant influenza A H1N1 found in the United Kingdom for the first time. The resistant strain was sensitive to zanamavir and amantadine. For more information please visit <a href="http://www.hpa.org.uk/hpr/archives/2008/news4308.htm#ah1n1">http://www.hpa.org.uk/hpr/archives/2008/news4308.htm#ah1n1</a>.

During week 40, the Ministry of Health of Indonesia retrospectively announced two confirmed cases of human infection with avian influenza in a 20-year old male and a 38-year old male in the Baten province during late July 2008. The cases were not related but both individuals had contact with live and/or sick poultry. Both cases died within six days of symptom onset.

The current phase of alert as defined by the WHO global influenza preparedness plan is phase 3, which states that human infections with a new subtype are occurring, but no human-to-human spread, or at most rare instances of spread to a close contact. At the present time the WHO is not recommending restrictions on travel to areas affected by H5N1 avian influenza, but is suggesting that travelers to these areas avoid contact with live animal markets and poultry farms, and any free-ranging or caged poultry. Evidence suggests that the primary route of infection at this time is associated with direct contact with infected poultry, or surfaces and objects contaminated by their droppings.



Human cases of influenza due to infection from novel or pandemic strains are reportable in Florida. Reports should be made to the Department 24/7 upon initial suspicion.