# FLORIDA INFLUENZA SURVEILLANCE

# Week 21: May 24th 2009—May 30th 2009



Kateesha McConnell, MPH, Respiratory Disease Surveillance Epidemiologist Kate Goodin, MPH, Surveillance Epidemiologist Lea Wansbrough, MPH, FL EIS Fellow Leah Eisenstein, MPH, Surveillance Epidemiologist Aaron Kite-Powell, Surveillance Epidemiologist Lillian Stark, PhD, MPH, MS, Bureau of Laboratories-Tampa Valerie Mock, Bureau of Laboratories-Jacksonville Julian Everett, Influenza Coordinator Megan Hendrix, FSU Intern Subir Goyal, FSU Intern



### IN THIS ISSUE:

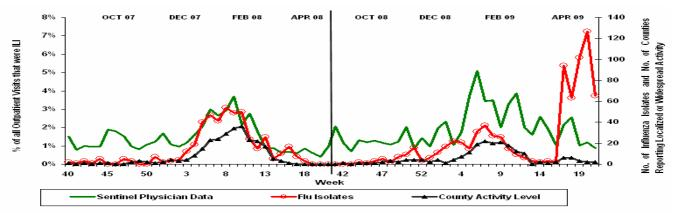
- I. Summary
- II. FSPISN Influenza-like Illness Statewide Graph
- III. Florida Pneumonia and Influenza Mortality Surveillance
- IV. FDOH Laboratory Surveillance
- V. Laboratory and Influenza-like Illness Surveillance by Region
- VI. County Influenza Activity Map
- VII. Reports of Influenza or Influenza-like Illness (ILI) Outbreaks
- VIII. Notifiable Disease Reports: Influenza-associated deaths in children & post-influenza infection encephalitis
- IX. ESSENCE ILI syndromic surveillance summary

#### I. SUMMARY

This is the thirty-fifth weekly Florida influenza surveillance report for the 2008-09 season. Influenza surveillance in Florida consists of seven surveillance components\*: 1) Florida Sentinel Physician Influenza Surveillance Network (FSPISN); 2) Florida Pneumonia & Influenza Mortality Surveillance System; 3) Bureau of Laboratories viral surveillance; 4) County influenza activity levels; 5) Notifiable Disease Reports: Influenza-associated deaths in children, post-influenza infection encephalitis and novel influenza cases; 6) Influenza or ILI outbreaks; 7) Syndromic surveillance.

During week 21 (05/24/09-05/30/09), the proportion of patient visits for influenza-like illness (ILI) as reported by the Florida Sentinel Physician Influenza Surveillance Network was 0.88 percent. This is below the state threshold for moderate activity of 2.98 percent. Sixty-five of the one hundred forty ILI specimens tested by Bureau of Laboratories were positive for influenza. No counties reported widespread activity and two counties reported localized activity. Twenty-six counties reported sporadic activity and 22 counties reported no activity. Seventeen counties did not report. The graph below shows the progression of the 2007-08 & 2008-09 Florida influenza seasons as monitored by three\*\* of seven surveillance systems.

Each week an activity code for the state as a whole is reported to the Centers for Disease Control and Prevention (CDC). There are five possible categories: No Activity, Sporadic, Local, Regional, or Widespread. Sporadic activity has been reported in Florida for this reporting week (week 21). Florida meets the CDC sporadic activity definition. The CDC definition for sporadic activity is: Small numbers of laboratory-confirmed influenza cases or a single laboratory confirmed outbreak has been reported, but there is no increase in cases of ILI. The CDC report can be viewed at http://www.cdc.gov/flu/weekly/usmap.htm.

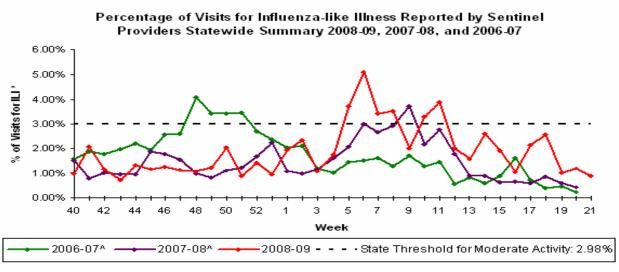


\*The purposes of these surveillance systems are to determine when and where influenza activity is occurring, to identify circulating viruses, to detect changes in the circulating influenza viruses, to track patterns of influenza-associated morbidity and mortality and estimate the overall impact of influenza in the state of Florida.

\*\*1) FSPISN, 2) State Laboratory Viral Surveillance, and 3) County Activity Levels.

## II. FSPISN INFLUENZA-LIKE ILLNESS STATEWIDE GRAPH

During week 21, 0.88%\* of patient visits to Florida sentinel providers were due to ILI. This percentage is below the statewide threshold for moderate activity of 2.98%\*\*. The percentage of visits ranged from 0.00% in the Northwest and Southwest to 3.85% in the Southeast region.



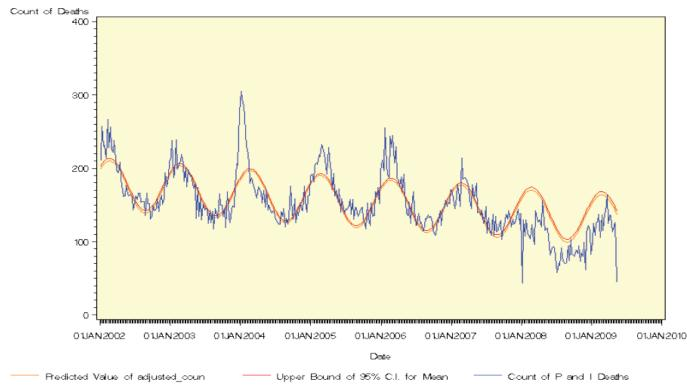
\*FSPISN reporting is incomplete for this week (30% of providers reported). Numbers may change as more reports are received. Data displayed is weighted to the state population.

\*\*The 2008—09 threshold for moderate activity is calculated from FSPISN data. The threshold for moderate activity is the mean percentage of patient visits for ILI during influenza weeks for the previous three seasons plus two standard deviations. Only weeks with 10% or greater of laboratory specimens testing positive are included in the calculation. Due to wide variability in regional level data, it is not appropriate to apply the state baseline to regional data.

^ There was no week 53 during the 2006-07 and 2007-08 seasons; the week 53 data point for those seasons is an average of weeks 52 and 1.

# **III. FLORIDA PNEUMONIA AND INFLUENZA MORTALITY SURVEILLANCE**

During week 21, the total count of pneumonia and influenza (P&I) deaths reported was below the epidemic threshold. This indicates there were no deaths in excess of the expected count for week 21 and observed mortality does not indicate that Florida has surpassed the epidemic threshold for this week\*\*.

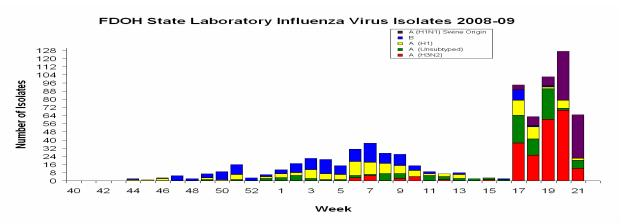


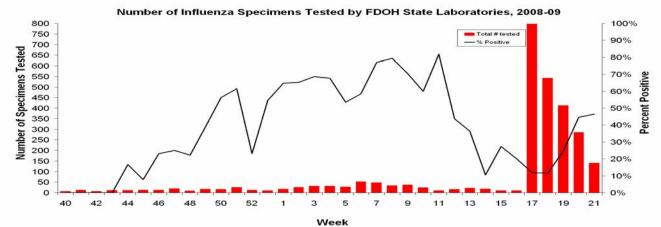
# Pneumonia and Influenza Mortality for 24 Florida Counties, Counts Model

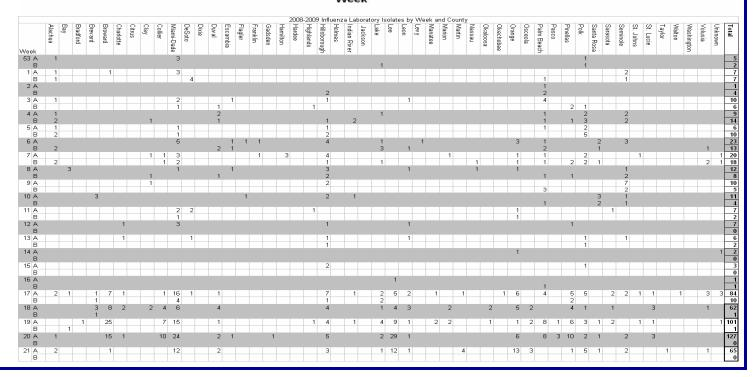
\*\*Twenty of 24 counties reported P&I deaths to create this trend graph. Please note: Data from Broward, Duval, Sumter, and Volusia was not available. 100% participation is required for this graph to provide an accurate representation. We look forward to 100% participation for the duration of the influenza season.

## **IV. FDOH LABORATORY SURVEILLANCE**

During week 21, Florida Department of Health Bureau of Laboratories tested a total of 140 specimens for influenza viruses. Sixty-five (45%) of 140 were positive for influenza. Two were influenza AH1, twelve were influenza A H3, eight were influenza A unknown, forty-three were influenza A H1N1 swine origin, and none were influenza B unknown. The Bureau of Laboratories have tested a total of 2789 specimens so far this season. Out of the 2789 tested, 693 (25%) isolates were positive: 536 (77%) of the 693 isolates have been influenza A and 157 (23%) influenza B isolates. Enhanced laboratory testing activities in response to possible swine origin influenza A H1N1 activity was initiated in week 17. Increased testing lead to an increase in the total number of positive influenza isolates identified. Laboratory information is preliminary and may change as additional results are received. Totals from previous weeks will be adjusted to reflect correct specimen numbers.







## Page 3

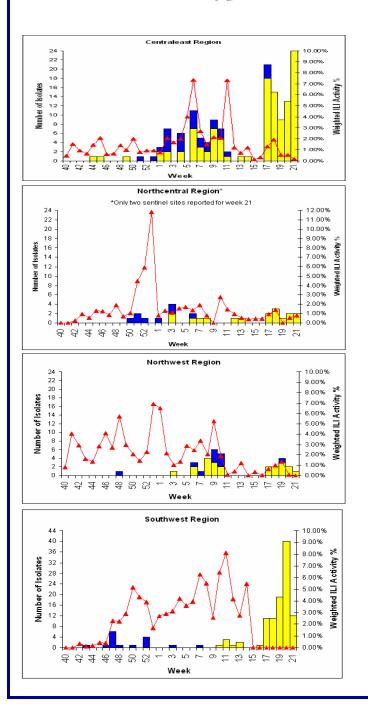
# V. LABORATORY AND INFLUENZA-LIKE ILLNESS (ILI) SURVEILLANCE BY REGION

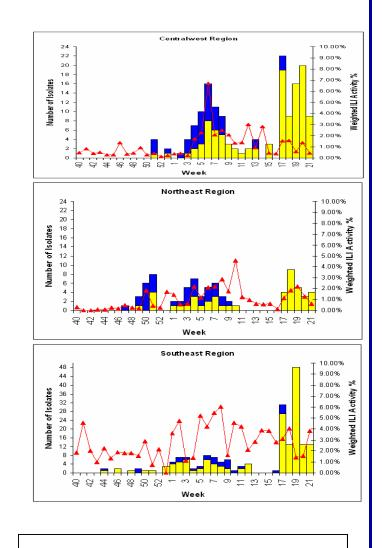
Influenza Surveillance Regions



The table below shows the weighted ILI activity by region as reported by Florida sentinel physicians for the 2007-08 & 2008-09 seasons. The graphs below include ILI activity as reported by sentinel physicians and FDOH laboratory data.

Week 21: FSPISN Weighted ILI Activity, by Region 2007-08 & 2008-09 Seasons						
REGION	2008-09 ILI %	2007-08 ILI %				
Centraleast	0.19%	-				
Centralwest	0.46%	-				
Northcentral	0.82%	-				
Northeast	0.59%	-				
Northwest	0.00%	-				
Southeast	3.85%	-				
Southwest	0.00%	-				

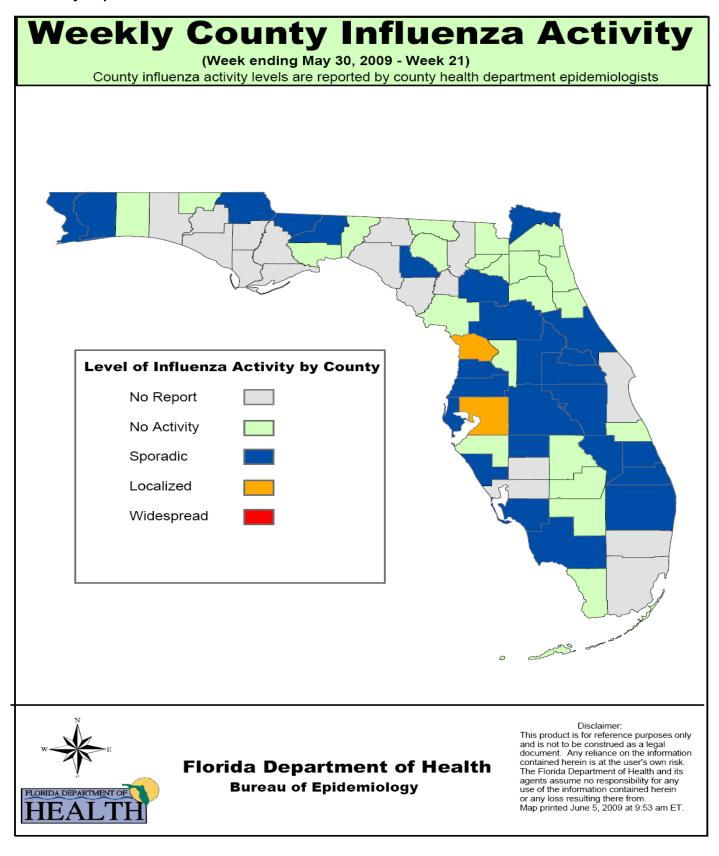




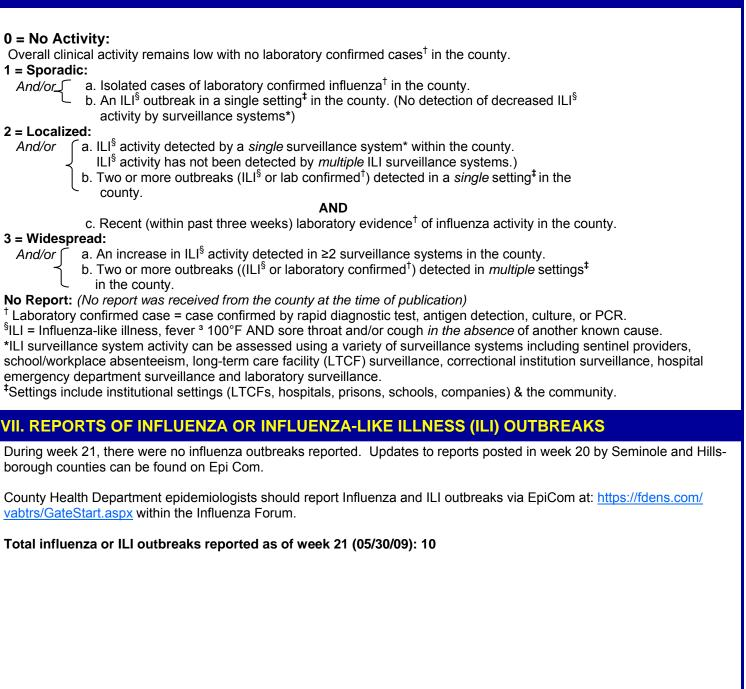
Influenza A specimens FDOH Laboratories
Influenza B specimens FDOH Laboratories
% of visits for ILI, reported by sentinel providers

## VI. COUNTY INFLUENZA ACTIVITY MAP

During week 21, no counties reported widespread activity. Two counties reported localized activity (Citrus, Hillsborough). Twenty-six counties (Alachua, Collier, Escambia, Gadsden, Hardee, Hernando, Jackson, Lafayette, Lake, Lee, Leon, Marion, Martin, Nassau, Okeechobee, Orange, Osceola, Palm Beach, Pasco, Pinellas, Polk, St. Lucie, Santa Rosa, Sarasota, Seminole, Volusia) reported sporadic activity. Twenty-two counties reported no activity. Seventeen counties did not report. *Please note: data reported from counties reporting after the deadline are recorded but may not be included in the activity map below.* 



## COUNTY INFLUENZA ACTIVITY LEVEL DEFINITIONS



# VIII. NOTIFIABLE DISEASE REPORTS: INFLUENZA-ASSOCIATED DEATHS AMONG CHILDREN (<18 YEARS) & POST-INFLUENZA INFECTION ENCEPHALITIS

As of the week ending May 30, 2009, there were no influenza-associated deaths among those <18 years of age and/ or post influenza infection encephalitis reported in the state of Florida.

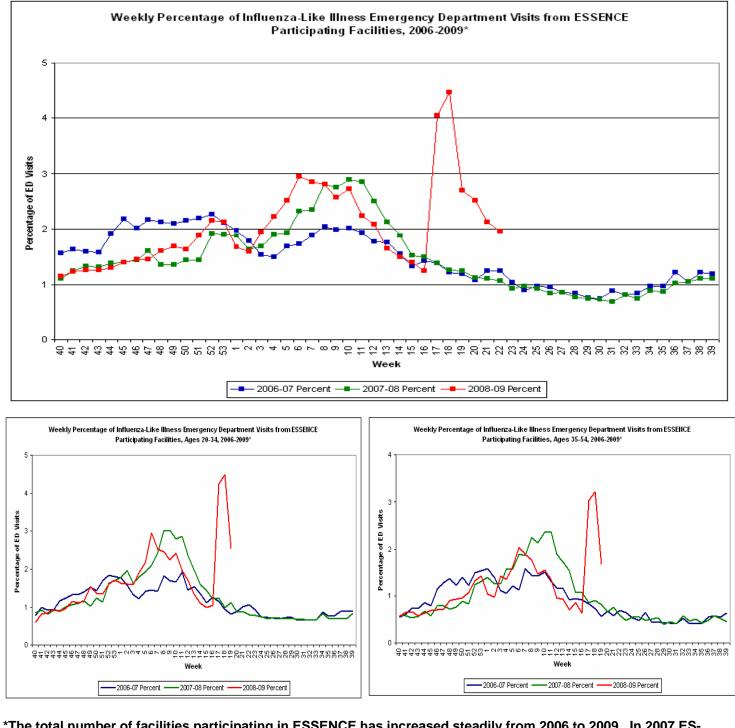
Reportable Disease	# of Cases 08-09 Influenza Season
Influenza-associated deaths among those <18 years of age	3*
Post-influenza infection encephalitis	0

\*Case reported during week 6 was reclassified as a suspect case. Please note that status of reported cases are subject to change upon receipt of additional information.

Influenza-associated deaths among those <18 years of age and/or post-influenza infection encephalitis are reportable; case report forms can be accessed at: <u>http://www.doh.state.fl.us/disease\_ctrl/epi/topicscrforms.htm</u>.

## IX. SYNDROMIC SURVEILLANCE SUMMARY

Florida uses the Electronic Surveillance System for the Early Notification of Community-based Epidemics (ESSENCE) for syndromic surveillance, which currently collects data from 107\* hospitals. These data are processed into 11 different syndrome categories based on the patient's chief complaint. One of the categories is influenza-like illness (ILI), which is composed of chief complaints that include the words "influenza" or "flu", or either fever and cough or sore throat. The data are collected on a daily basis from participating hospital emergency departments (ED) across the state. Displayed below are the percentage of ILI visits to local EDs from 2006 to 2009 by week.



\*The total number of facilities participating in ESSENCE has increased steadily from 2006 to 2009. In 2007 ES-SENCE was implemented as the state syndromic surveillance system. Please note that numbers may change as facility data is updated.

Accessed on: 06/04/09

### Avian Influenza A (H5N1)

Since the outbreak activity of avian influenza A (H5N1) began at the end of December 2003, there have been a total of 433 confirmed human cases and 262 deaths. Cases and deaths have occurred in the following nations: Azerbaijan 8 cases and 5 deaths; Bangladesh 1 case 0 and deaths; Cambodia 8 cases and 7 deaths; China 38 cases and 25 deaths; Djibouti 1 case and 0 deaths; Egypt 78 cases and 27 deaths; Indonesia 141 cases and 115 deaths; Iraq 3 cases and 2 deaths; Lao People's Democratic Republic 2 cases and 2 deaths; Myanmar 1 case and 0 deaths; Nigeria 1 case and 1 death; Pakistan 3 cases and 1 death; Thailand 25 cases and 17 deaths; Turkey 12 cases and 4 deaths; and, Vietnam 111 cases and 56 deaths. For a complete analysis and summary of WHO confirmed human cases of H5N1 from 12/1/2003 to current, please visit: <a href="http://www.who.int/csr/disease/avian\_influenza/ai\_timeline/en/index.html">http://www.who.int/csr/disease/avian\_influenza/ai\_timeline/en/index.html</a>

Changes in the WHO case definition for human infection with avian influenza H5N1 can be found here: <u>http://www.who.int/csr/disease/avian\_influenza/guidelines/case\_definition2006\_08\_29/en/index.html</u>

During week 21, The Ministry of Health of Egypt has reported two confirmed human cases of avian influenza. The first case is a 14-month old girl from Dekernes District, Dkhalia Governorate. Her symptoms began on May 25, 2009. She was admitted to Mansoura Chest Hospital on May 29<sup>th</sup>. The second case is a 4-year old female child from the Kefr El Sheikh District of Kefr El Sheikh Governorate. Her symptoms started on May 30, 2009 with fever, cough and sore throat. She was admitted to Kefr El Sheikh Fever Hospital on May 31<sup>st</sup>. Both patients received oseltamivir and are in a stable condition. Contact with sick and/or dead poultry was noted in both cases prior to illness.

More information about these cases can be found at <a href="http://www.who.int/csr/disease/avian\_influenza/updates/en/index.html">http://www.who.int/csr/disease/avian\_influenza/updates/en/index.html</a>

#### Influenza A (H1N1) - (Swine Origin) - Accessed 06/04/09

Worldwide, a total of 20,274 confirmed human cases and 117 confirmed deaths due to influenza A (H1N1) have been reported, since the virus was first recognized in April 2009. Laboratory confirmed cases and deaths have occurred in the following nations: Argentina 131 cases, 0 deaths; Australia 501 cases, 0 deaths; Austria 1 case, 0 deaths; Bahamas 1 case, 0 deaths; Bahrain 1 case, 0 deaths; Belgium 13 cases, 0 deaths; Bolivia 3 cases, 0 deaths; Brazil 20 cases, 0 deaths; Bulgaria 1 case, 0 deaths; Canada 1530 cases, 2 deaths; Chile 313 cases, 0 deaths; China 69 cases, 0 deaths; Columbia 20 cases, 0 deaths; Costa Rica 50 cases, 1 death; Cuba 4 cases, 0 deaths; Cyprus 1 case, 0 deaths; Czech Republic 1 case, 0 deaths; Denmark 1 case, 0 deaths; Dominican Republic 11 cases, 0 deaths; Ecuador 39 cases, 0 deaths; Egypt 1 case, 0 deaths; El Salvador 41 cases, 0 deaths; Estonia 1 case, 0 deaths; Finland 4 cases, 0 deaths; France 26 cases, 0 deaths; Germany 28 cases, 0 deaths; Greece 5 case, 0 deaths: Guatemala 14 cases, 0 deaths: Honduras 2 cases, 0 deaths: Hungary 1 case, 0 deaths: Iceland 1 case, 0 deaths; India 1 case, 0 deaths; Ireland 4 cases, 0 deaths; Israel 33 cases, 0 deaths; Italy 30 cases, 0 deaths; Jamaica 2 cases, 0 deaths; Japan 385 cases, 0 deaths; Kuwait 18 cases, 0 deaths; Lebanon 3 cases, 0 deaths; Malavsia 2 cases, 0 deaths; Mexico 5.029 cases, 97 deaths; Netherlands 4 cases, 0 deaths; New Zealand 10 cases, 0 deaths; Nicaragua 1 case, 0 deaths; Norway 4 cases, 0 deaths; Panama 155 cases, 0 deaths; Paraguay 5 cases, 0 deaths; Peru 40 cases, 0 deaths; Philippines 16 cases, 0 deaths; Poland 4 cases, 0 deaths; Portugal 2 cases, 0 deaths; Republic of Korea 41 cases, 0 deaths; Romania 5 cases, 0 deaths; Russia 3 cases, 0 deaths; Singapore 9 cases, 0 deaths; Slovakia 2 cases, 0 deaths; Spain 180 cases, 0 deaths; Sweden 7 cases, 0 deaths; Switzerland 10 cases, 0 deaths; Thailand 2 cases, 0 deaths; Turkey 4 cases, 0 deaths; and, United Kingdom 339 cases, 0 deaths; Uruguay 15 cases, 0 deaths; Venezuela 3 cases, 0 deaths; Viet Nam 3 cases, 0 deaths.

For a summary of the most up to date H1N1 information please visit: <a href="http://www.who.int/csr/disease/swineflu/en/index.html">http://www.who.int/csr/disease/swineflu/en/index.html</a>

In the United States, a total of 48 states (including the District of Columbia and Puerto Rico) have reported confirmed cases of Influenza A (H1N1) swine origin. There have been a total of 11,054 cases and 17 deaths reported as of June 4, 2009.

For the latest information about this rapidly evolving situation please visit: <u>http://www.cdc.gov/h1n1flu/</u>

Accessed on: 06/05/09

In Florida, laboratory confirmed cases of Influenza A (H1N1) - Swine Origin are as follows:

# Confirmed swine influenza H1N1 cases by county (n=306), Florida, as of June 5, 2009

nza Hini case	s by count	<u>y (II-300</u>
County	Frequency	Percent
ALACHUA	4	1.31
BRADFORD	1	0.33
BREVARD	5	1.63
BROWARD	44	14.38
CLAY	1	0.33
COLLIER	7	2.29
DADE	91	29.74
DESOTO	1	0.33
DUVAL	2	0.65
FLAGLER	1	0.33
HERNANDO	1	0.33
HIGHLANDS	1	0.33
HILLSBOROUGH	20	6.54
INDIAN RIVER	1	0.33
LAKE	4	1.31
LEE	22	7.19
LEON	1	0.33
MANATEE	3	0.98
MARION	2	0.65
MARTIN	9	2.94
NASSAU	2	0.65
OKEECHOBEE	1	0.33
ORANGE	19	6.21
OSCEOLA	5	1.63
PALM BEACH	15	4.90
PASCO	5	1.63

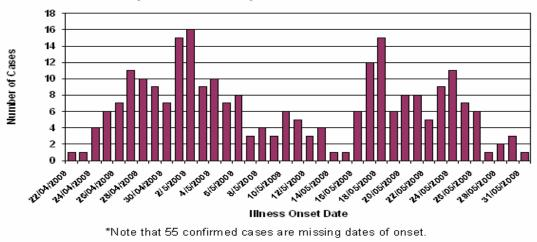
## Page 10

# X. SUMMARY OF WORLDWIDE, UNITED STATES, AND FLORIDA NOVEL INFLUENZA ACTIVITY

PINELLAS	8	2.61
POLK	12	3.92
SANTA ROSA	2	0.65
SARASOTA	4	1.31
SEMINOLE	5	1.63
ST. JOHNS	з	0.98
ST. LUCIE	2	0.65
SUMTER	1	0.33
VOLUSIA	1	0.33

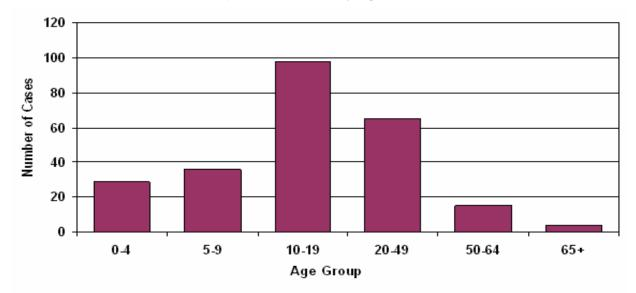
#### There are no probable swine influenza H1N1 cases in Florida, as of June 5, 2009

Note: Flagler County case diagnosed in AZ while in the process of relocating was determined to be a FL resident and is included in the case count. Four cases (2 Dade, 2 Okaloosa) previously reported as probable were found to be negative and were removed from the case count. Subsequently, one of the Dade County cases was determined to be positive and was added back into the case count.



Confirmed and probable cases by date of onset\*, Florida, as of June 5, 2009

Confirmed and probable cases by age, Florida, as of June 5, 2009



Confirmed and probable cases by date of gender\* and age, Florida, as of June 5, 2009

	#	%	Rate (per 100,000)		
Gender					
Female	134	43.93	1.37		
Male	169	55.41	1.80		
Unk	3	0.66	-		
Total	306	100.00	1.60		
Age (range=1-75, average=19.19, median=14)					
0-4	29	9.48	2.56		
5-9	36	11.76	3.10		
10-19	98	32.08	4.08		
20-49	65	21.24	0.87		
50-64	15	4.90	0.41		
65+	4	1.31	0.12		
Total	306	100.00	1.60		

Human cases of influenza due to infection from novel or pandemic strains are reportable in Florida. Reports should be made to the Department of Health 24/7 upon initial suspicion. Reporting guidelines for hospitals and clinicians can be found at <u>http://www.doh.state.fl.us/disease\_ctrl/epi/swineflu/index.html</u>