FLORIDA INFLUENZA SURVEILLANCE

Week 25: June 21st 2009- June 27th 2009



Kateesha McConnell, MPH, Respiratory Disease Surveillance Epidemiologist
Kate Goodin, MPH, Surveillance Epidemiologist
Lea Wansbrough, MPH, FL EIS Fellow
Leah Eisenstein, MPH, Surveillance Epidemiologist
Aaron Kite-Powell, Surveillance Epidemiologist
Lillian Stark, PhD, MPH, MS, Bureau of Laboratories-Tampa
Valerie Mock, Bureau of Laboratories-Jacksonville

Julian Everett, Influenza Coordinator Megan Hendrix, FSU Intern Subir Goyal, FSU Intern



IN THIS ISSUE:

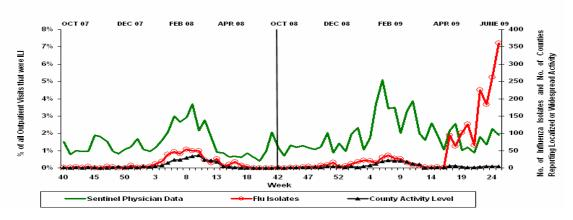
- I. Summarv
- II. FSPISN Influenza-like Illness Statewide Graph
- III. Florida Pneumonia and Influenza Mortality Surveillance
- IV. FDOH Laboratory Surveillance
- V. Laboratory and Influenza-like Illness Surveillance by Region
- VI. County Influenza Activity Map
- VII. Reports of Influenza or Influenza-like Illness (ILI) Outbreaks
- VIII. Notifiable Disease Reports: Influenza-associated deaths in children & post-influenza infection encephalitis
- IX. ESSENCE ILI syndromic surveillance summary

I. SUMMARY

Influenza surveillance in Florida consists of seven surveillance components*: 1) Florida Sentinel Physician Influenza Surveillance Network (FSPISN); 2) Florida Pneumonia & Influenza Mortality Surveillance System; 3) Bureau of Laboratories viral surveillance; 4) County influenza activity levels; 5) Notifiable Disease Reports: Influenza-associated deaths in children, post-influenza infection encephalitis and novel influenza cases; 6) Influenza or ILI outbreaks; 7) Syndromic surveillance.

During week 25 (06/21/09-06/27/09), the proportion of patient visits for influenza-like illness (ILI) as reported by the Florida Sentinel Physician Influenza Surveillance Network was 1.88 percent. This is below the state threshold for moderate activity of 2.98 percent. Three hundred sixty-one (78%) of 461 ILI specimens tested by Bureau of Laboratories were positive for influenza. One county reported widespread activity and three counties reported localized activity. Twenty-nine counties reported sporadic activity and 10 counties reported no activity. Twenty-four counties did not report. The graph below shows the progression of the 2007-08 & 2008-09 Florida influenza seasons as monitored by three** of seven surveillance systems.

Each week an activity code for the state as a whole is reported to the Centers for Disease Control and Prevention (CDC). There are five possible categories: No Activity, Sporadic, Local, Regional, or Widespread. Regional activity has been reported in Florida for this reporting week (week 25). Florida meets the CDC regional activity definition which is: Outbreaks of influenza or increases in ILI cases and recent laboratory-confirmed influenza in at least two but less than half the regions of the state with recent laboratory evidence of influenza in those regions. The CDC report can be viewed at http://www.cdc.gov/flu/weekly/usmap.htm.

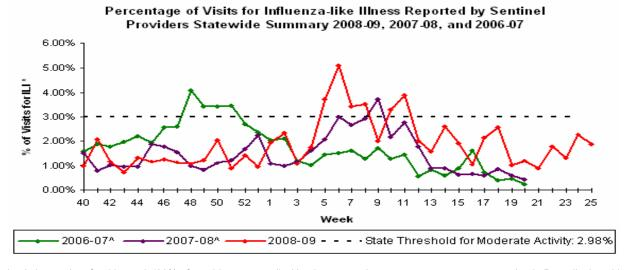


^{*}The purposes of these surveillance systems are to determine when and where influenza activity is occurring, to identify circulating viruses, to detect changes in the circulating influenza viruses, to track patterns of influenza-associated morbidity and mortality and estimate the overall impact of influenza in the state of Florida.

^{**1)} FSPISN, 2) State Laboratory Viral Surveillance, and 3) County Activity Levels.

II. FSPISN INFLUENZA-LIKE ILLNESS STATEWIDE GRAPH

During week 25, 1.88%* of patient visits to Florida sentinel providers were due to ILI. This percentage is below he statewide threshold for moderate activity of 2.98%**. The percentage of visits ranged from 0.00% in the Southwest to 3.42% in the Southeast region.



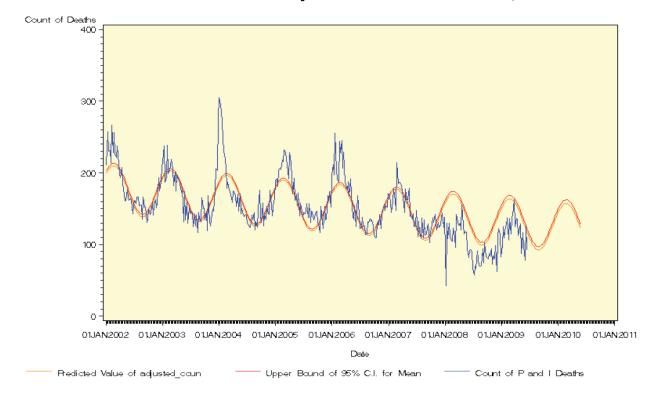
^{*}FSPISN reporting is incomplete for this week (30% of providers reported). Numbers may change as more reports are received. Data displayed is weighted to the state population.

^ There was no week 53 during the 2006-07 and 2007-08 seasons; the week 53 data point for those seasons is an average of weeks 52 and 1.

III. FLORIDA PNEUMONIA AND INFLUENZA MORTALITY SURVEILLANCE

During week 25, the total count of pneumonia and influenza (P&I) deaths reported was below the epidemic threshold. This indicates there were no deaths in excess of the expected count for week 25 and observed mortality does not indicate that Florida has surpassed the epidemic threshold for this week**.

Pneumonia and Influenza Mortality for 24 Florida Counties, Counts Model

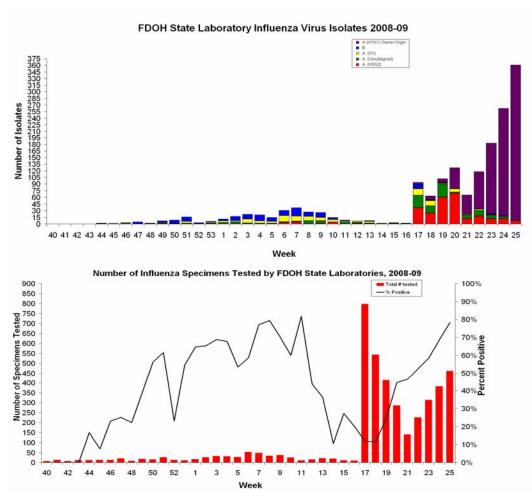


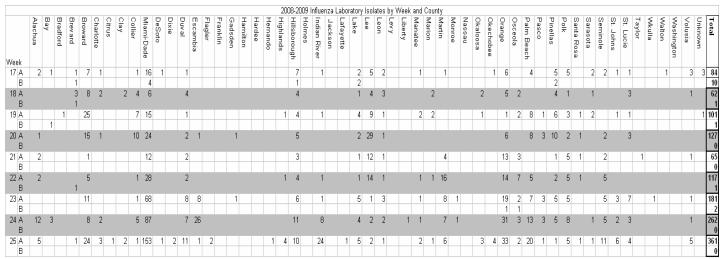
^{**}Twenty-one of 24 counties reported P&I deaths to create this trend graph. Please note: Data from Duval, Hillsborough, and Volusia was not available. 100% participation is required for this graph to provide an accurate representation.

^{**}The 2008—09 threshold for moderate activity is calculated from FSPISN data. The threshold for moderate activity is the mean percentage of patient visits for ILI during influenza weeks for the previous three seasons plus two standard deviations. Only weeks with 10% or greater of laboratory specimens testing positive are included in the calculation. Due to wide variability in regional level data, it is not appropriate to apply the state baseline to regional data.

IV. FDOH LABORATORY SURVEILLANCE

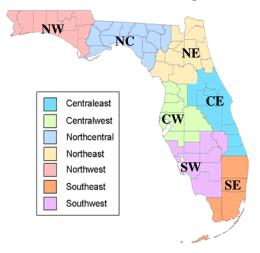
During week 25, Florida Department of Health Bureau of Laboratories tested a total of 461 specimens for influenza viruses. Three hundred sixty-one (78%) of 461 were positive for influenza. One was seasonal influenza AH1, seven were influenza A H3, none were influenza A unknown, 353 were influenza A H1N1 swine origin, and none were influenza B unknown. The Bureau of Laboratories has tested a total of 4,170 specimens so far this season. Out of the 4,170 tested, 1,682 (40%) isolates were positive: 1522 (90%) of the 1,682 isolates have been influenza A and 160 (10%) influenza B isolates. Enhanced laboratory testing activities in response to possible swine origin influenza A H1N1 activity was initiated in week 17. Increased testing lead to an increase in the total number of positive influenza isolates identified. Laboratory information is preliminary and may change as additional results are received. Totals from previous weeks will be adjusted to reflect correct specimen numbers.





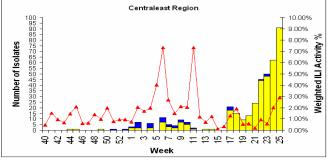
V. LABORATORY AND INFLUENZA-LIKE ILLNESS (ILI) SURVEILLANCE BY REGION

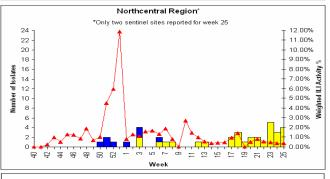
Influenza Surveillance Regions

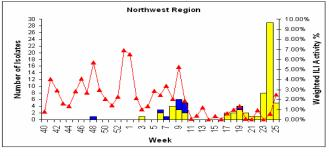


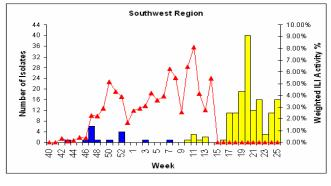
The table below shows the weighted ILI activity by region as reported by Florida sentinel physicians for the 2007-08 & 2008-09 seasons. The graphs below include ILI activity as reported by sentinel physicians and FDOH laboratory data.

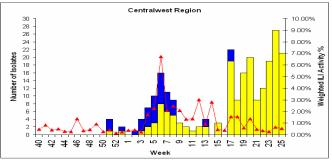
Week 25: FSPISN Weighted ILI Activity, by Region 2007-08 & 2008-09 Seasons						
REGION 2008-09 ILI %						
Centraleast	2.90%					
Centralwest	0.53%					
Northcentral	0.38%					
Northeast	0.52%					
Northwest	2.51%					
Southeast	3.42%					
Southwest	0.00%					

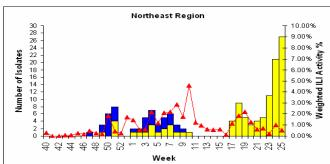


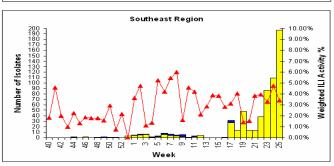












- ☐ Influenza A specimens FDOH Laboratories
- Influenza B specimens FDOH Laboratories
- % of visits for ILI, reported by sentinel providers

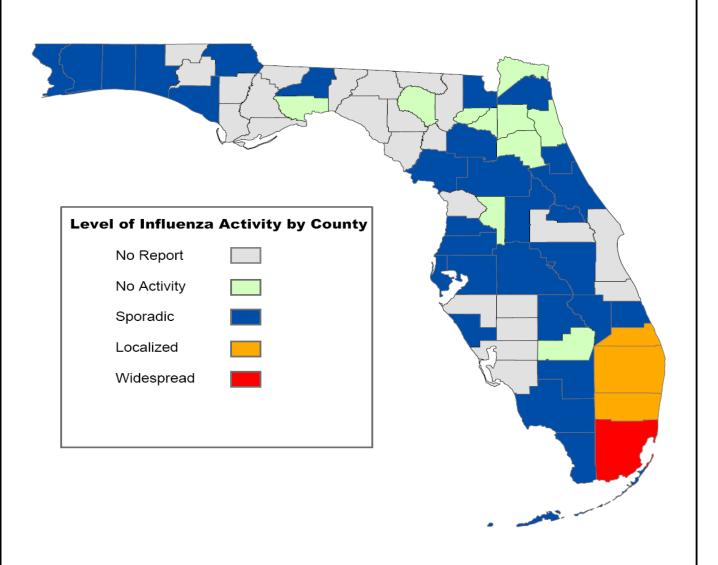
VI. COUNTY INFLUENZA ACTIVITY MAP

During week 25, one county (Miami-Dade) reported widespread activity. Three counties reported localized activity (Broward, Martin, and Palm Beach). Twenty-nine counties reported sporadic activity and ten counties reported no activity. Twenty-four counties did not report. *Please note: data reported from counties reporting after the deadline are recorded but may not be included in the activity map below.*

Weekly County Influenza Activity

(Week ending June 27, 2009 - Week 25)

County influenza activity levels are reported by county health department epidemiologists





Florida Department of Health Bureau of Epidemiology

Disclaimer:

This product is for reference purposes only and is not to be construed as a legal document. Any reliance on the information contained herein is at the user's own risk. The Florida Department of Health and its agents assume no responsibility for any use of the information contained herein or any loss resulting there from.

Map printed July 2, 2009 at 10:39 am ET.

COUNTY INFLUENZA ACTIVITY LEVEL DEFINITIONS

0 = No Activity:

Overall clinical activity remains low with no laboratory confirmed cases[†] in the county.

1 = Sporadic:

And/or a. Isolated cases of laboratory confirmed influenza[†] in the county.

b. An ILI§ outbreak in a single setting[‡] in the county. (No detection of decreased ILI§ activity by surveillance systems*)

2 = Localized:

And/or

- (a. ILI[§] activity detected by a *single* surveillance system* within the county. ILI[§] activity has not been detected by *multiple* ILI surveillance systems.)
- b. Two or more outbreaks (ILI§ or lab confirmed) detected in a *single* setting in the county.

AND

c. Recent (within past three weeks) laboratory evidence[†] of influenza activity in the county.

3 = Widespread:

And/or €

- a. An increase in ILI[§] activity detected in ≥2 surveillance systems in the county.
- b. Two or more outbreaks ((ILI§ or laboratory confirmed†) detected in *multiple* settings‡ in the county.

No Report: (No report was received from the county at the time of publication)

- [†] Laboratory confirmed case = case confirmed by rapid diagnostic test, antigen detection, culture, or PCR.
- §ILI = Influenza-like illness, fever 3 100°F AND sore throat and/or cough in the absence of another known cause.
- *ILI surveillance system activity can be assessed using a variety of surveillance systems including sentinel providers. school/workplace absenteeism, long-term care facility (LTCF) surveillance, correctional institution surveillance, hospital emergency department surveillance and laboratory surveillance.
- [‡]Settings include institutional settings (LTCFs, hospitals, prisons, schools, companies) & the community.

VII. REPORTS OF INFLUENZA OR INFLUENZA-LIKE ILLNESS (ILI) OUTBREAKS

During week 25, there were over five new outbreaks and/or clusters of influenza A H1N1(swine origin) reported in summer camps and other facilities throughout the state. Please see Epi Com for the latest information.

County Health Department epidemiologists should report Influenza and ILI outbreaks via EpiCom at: https://fdens.com/ vabtrs/GateStart.aspx within the Influenza Forum.

Total influenza or ILI outbreaks and/or clusters reported as of week 25 (06/27/09): 21

VIII. NOTIFIABLE DISEASE REPORTS: INFLUENZA-ASSOCIATED DEATHS AMONG CHILDREN (<18 YEARS) & POST-INFLUENZA INFECTION ENCEPHALITIS

As of the week ending June 27, 2009, there were no influenza-associated deaths among those <18 years of age and/ or post influenza infection encephalitis reported in the state of Florida.

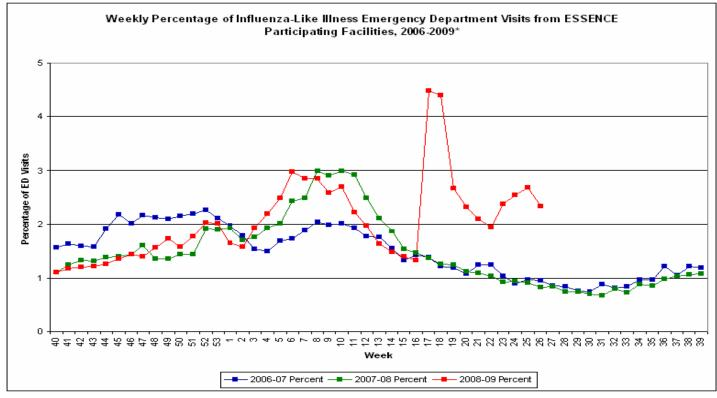
One death that occurred during week 23 was due to novel influenza A H1N1.

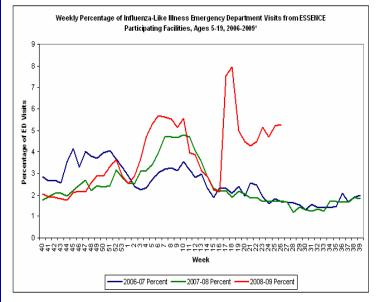
Reportable Disease	# of Cases 08-09 Influenza Season				
Influenza-associated deaths among those <18 years of age	4*				
Post-influenza infection encephalitis	0				

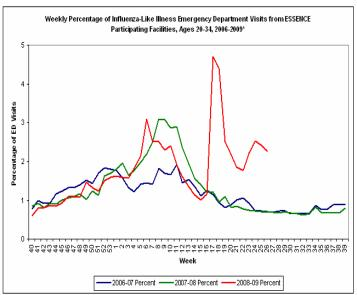
^{*}Case reported during week 6 was reclassified as a suspect case. Please note that status of reported cases are subject to change upon receipt of additional information. Influenza-associated deaths among those <18 years of age and/or post-influenza infection encephalitis

are reportable; case report forms can be accessed at: http://www.doh.state.fl.us/disease ctrl/epi/topicscrforms.htm.

Florida uses the Electronic Surveillance System for the Early Notification of Community-based Epidemics (ESSENCE) for syndromic surveillance, which currently collects data from 114* hospitals. These data are processed into 11 different syndrome categories based on the patient's chief complaint. One of the categories is influenza-like illness (ILI), which is composed of chief complaints that include the words "influenza" or "flu", or either fever and cough or sore throat. The data are collected on a daily basis from participating hospital emergency departments (ED) across the state. Displayed below are the percentage of ILI visits to local EDs from 2006 to 2009 by week.







*The total number of facilities participating in ESSENCE has increased steadily from 2006 to 2009. In 2007 ES-SENCE was implemented as the state syndromic surveillance system. Please note that numbers may change as facility data is updated.

X. SUMMARY OF WORLDWIDE, UNITED STATES, AND FLORIDA NOVEL INFLUENZA ACTIVITY

Accessed on: 07/02/09

Avian Influenza A (H5N1)

Since the outbreak activity of avian influenza A (H5N1) began at the end of December 2003, there have been a total of 436 confirmed human cases and 262 deaths. Cases and deaths have occurred in the following nations: Azerbaijan 8 cases and 5 deaths; Bangladesh 1 case and 0 deaths; Cambodia 8 cases and 7 deaths; China 38 cases and 25 deaths; Djibouti 1 case and 0 deaths; Egypt 81 cases and 27 deaths; Indonesia 141 cases and 115 deaths; Iraq 3 cases and 2 deaths; Lao People's Democratic Republic 2 cases and 2 deaths; Myanmar 1 case and 0 deaths; Nigeria 1 case and 1 death; Pakistan 3 cases and 1 death; Thailand 25 cases and 17 deaths; Turkey 12 cases and 4 deaths; and, Vietnam 111 cases and 56 deaths. For a complete analysis and summary of WHO confirmed human cases of H5N1 from 12/1/2003 to current, please visit: http://www.who.int/csr/disease/avian_influenza/ai_timeline/en/index.html

Changes in the WHO case definition for human infection with avian influenza H5N1 can be found here: http://www.who.int/csr/disease/avian_influenza/guidelines/case_definition2006_08_29/en/index.html

During week 25, 3 new cases of Influenza A (H5N1) were reported by the Ministry of Health of Egypt. The first case is a 1-year old male from Domiat Governorate. His symptoms started on June 1, 2009. He was admitted to hospital on June 2nd. The second case is a 4-year old female from Dakhlia Governorate. Her symptoms started on June 5, 2009. She was admitted to hospital on June 6th. Both patients received oseltamivir treatment, are have recovered. The third case is a 1-year old male from Kaleen District, Kefr El Sheikh Governorate. His symptoms started on June 15th, 2009. He was admitted to Kefr El Sheikh Fever Hospital on June 16, 2009, where he received oseltamivir treatment, and is in a stable condition. Investigations indicated that all three cases had close contact with dead and/or sick poultry.

Information about previously reported cases can be found at: http://www.who.int/csr/disease/avian_influenza/updates/en/index.html

Influenza A (H1N1) - (Swine Origin) -Accessed 07/02/09

Worldwide, a total of 77,201 confirmed human cases and 332 confirmed deaths due to influenza A (H1N1) have been reported, since the virus was first recognized in April 2009. Laboratory confirmed cases and deaths have occurred in the following nations (see next page):

07/02/09

X. SUMMARY OF WORLDWIDE, UNITED STATES, AND FLORIDA NOVEL INFLUENZA ACTIVITY

Country, territory and area	Cumulativ	ve total	Newly confirmed since the last reporting period			
died	Cases	Deaths	Cases	Deaths		
Algeria	2	0	0	0		
Antigua and						
Barbuda	2	0	0	0		
Argentina	1587	26	99	3		
Australia	4090	7	52	0		
Austria	15	0	3	0		
Bahamas	6	0	2	0		
Bahrain	15	0	0	0		
Bangladesh	1	0	0	0		
Barbados	10	0	0	0		
Belgium	47	0	4			
Bermuda,						
UKOT	1	0	0	0		
Bolivia	205	0	79	0		
Brazil	680	1	228	1		
British Virgin						
Islands, UKOT	1	0	0	0		
Brunei						
Darussalam	29	0	0	0		
Bulgaria	10	0	3	0		
Cambodia	6	0	0	0		
Canada	7983	25	208	4		
Cap Verde	3			0		
Cayman				 -		
Islands, UKOT	13	0	4	0		
Chile	6211	12	1025	5		
China	1518	0	76	0		
Colombia	93	2	5	-		
Costa Rica	279	2	24	1		
Cote d'Ivoire	2	0		0		
			0			
Cuba	46	0	12	0		
Cyprus	48	0	23	0		
Czech Republic	9	o	О	0		
Denmark	55	0	11	0		
				0		
Dominica	1	0	0	<u> </u>		
Dominican Republic	108	2	О	0		
Ecuador	163	0	38	0		
	67	0	17	0		
Egypt						
El Salvador	226	0	0	0		
Estonia	13	0	0	0		
Ethiopia	2	0	0	0		
Fiji	2	0	0	0		
Finland	26	0	0	0		
France	277	0	42	0		
French						
Polynesia, FOC	2	0	0	0		
Martinique, FOC	_	o	О	0		
France, New	2	- u	· ·	<u>'</u>		
Caledonia,						
FOC	6	0	6	0		
Germany	417	0	51			
Greece	92	0	6			
Guatemala	254	2	0			
Honduras	118	1	0			
		0	2	9		
Hungary	10					
Iceland	4	0	0	9		
India	104	0	40	0		
Indonesia	8	0	0	О		
Iran	1	0	0	0		
Iraq	11	0	1	C		
Ireland	41	0	2			
Israel	506	0	37	0		
Italy	123	0	11			
Jamaica	32	0	11	0		
		0	54			
Japan	1266					
Jordan	20	0	2			

		Accessed	77702703		
Kenya	1	0	1	0	
Korea, Republic of	202	0	0	0	
Kuwait	34	0	4	0	
Laos	3	0	0	0	
Latvia	1	0	0	0	
Lebanon	39	0	14	0	
Lithuania	1	0	0	0	
Luxembourg	4	0	0	0	
Malaysia Mauritius	112 7	0	0 7	0	
Mexico	8680	116	401	0	
Montenegro	4	0	3	0	
Morocco	17	0	6	0	
Myanmar	1	0	1	0	
Nepal	3	0	0	0	
Netherlands Netherlands	128	0	10	0	
Antilles,					
Curação	7	0	4	0	
Netherlands Antilles, Sint					
Maarten	7	О	6	0	
New Zealand	711	0	124	0	
Nicaragua	293	0	16	0	
Norway	32	0	1	0	
Oman	3	0	0	0	
Panama Papua New	417	0	14	0	
Guinea	1	О	О	0	
Paraguay	96	0	11	0	
Peru	538	0	178	0	
Philippines	861	1	0	0	
Poland	15	0	1	0	
Portugal Oatar	17 10	0	6	0	
Romania	28	0	4	Ö	
Russia	3	0	0	0	
Saint Lucia	1	0	1	0	
Samoa	1	0	0	0	
Saudi Arabia	81	0	12	0	
Serbia	12	0	7	0	
Singapore Slovakia	701 13	0	102 4	0	
Slovakia	4	0	0	0	
South Africa	1	0	0	0	
Spain	717	1	176	1	
Sri Lanka	15	0	6	0	
Suriname	11	0	0	0	
Sweden	69	0	2	0	
Switzerland Thailand	56	0	7	3	
Trinidad and	1414	3	640	- 3	
Tobago	53	0	0	0	
Tunisia	3	0	1	0	
Turkey	32	0	5	0	
Ukraine United Arab	1	0	0	0	
Emirates	8	О	0		
United		_			
Kingdom Guernsey,	6538	3	2288	2	
Crown					
Dependency	5	0	4	0	
Isle of Man, Crown					
Dependency	1	О	О	0	
Jersey, Crown					
Dependency United States	8	0	0	0	
of America	27717	127	О	0	
Uruguay	195	1	0	1	
Vanuatu	2	0	0	0	
Venezuela	193	0	21	0	
Viet Nam West Bank and	123	0	39	0	
Gaza Strip	13	О	4	0	
Yemen	7	0	1	0	
Grand Total	77201	332	6308	21	

Accessed on:

For a summary of the most up to date H1N1 information please visit: http://www.who.int/csr/disease/swineflu/en/index.html

In the United States, a total of 50 states, the District of Columbia, and Puerto Rico have reported confirmed cases of Influenza A (H1N1) swine origin. There have been a total of 27,717 cases and 127 deaths reported as of July 2, 2009.

For the latest information about this rapidly evolving situation please visit: http://www.cdc.gov/h1n1flu/

In Florida, laboratory confirmed cases of Influenza A (H1N1) - Swine Origin are as follows:

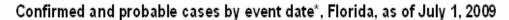
Confirmed swine influenza H1N1 cases by county (n=1,302), Florida, as of July 1, 2009

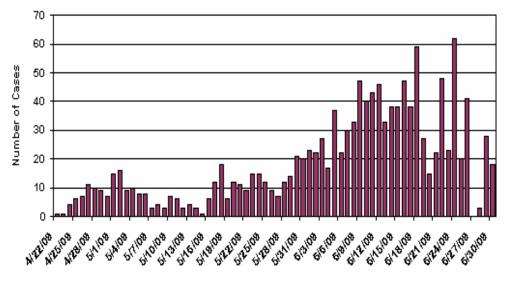
County	Frequency	Percent
ALACHUA	21	1.61
BAKER	1	80.0
ВАҮ	5	0.38
BRADFORD	1	80.0
BREVARD	10	0.77
BROWARD	133	10.22
CHARLOTTE	4	0.31
CLAY	7	0.54
COLLIER	19	1.46
DADE	425	32.64
DESOTO	1	80.0
DUVAL	20	154
ESCAMBIA	39	3.00
FLAGLER	2	0.15
HAMILTON	1	80.0
HERNANDO	1	80.0
HIGHLANDS	1	80.0
HILLSBOROUGH	79	6.07
INDIAN RIVER	1	80.0
LAKE	26	2.00
LEE	30	2.30
LEON	3	023

County	Frequency	Percent		
LEVY	2	0.15		
MANATEE	7	0.54		
MARION	3	0.23		
MARTIN	44	3.38		
MONROE	3	0.23		
NASSAU	3	0.23		
OKAL OOSA	2	0.15		
ОКЕЕСНОВЕЕ	5	0.38		
ORANGE	118	9.06		
OSCEOLA	18	1.38		
PALM BEACH	102	7.83		
PASCO	15	1.15		
PINELLAS	23	1.77		
POLK	49	3.76		
SANTA ROSA	2	0.15		
SARASOTA	6	0.46		
SEMINOLE	38	2.92		
ST.JOHNS	13	1.00		
ST.LUCIE	10	0.77		
SUMTER	1	0.08		
VOLUSIA	8	0.61		

There are no probable swine influenza H1N1 in Florida as of July 1, 2009

X. SUMMARY OF WORLDWIDE, UNITED STATES, AND FLORIDA NOVEL INFLUENZA ACTIVITY

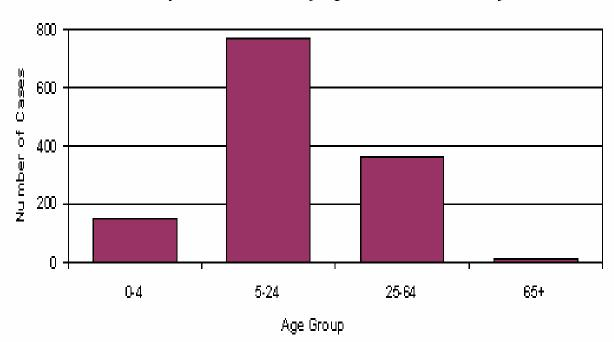




Illness Onset Date

*Event date is the earliest date associated with the case (onset date, date of diagnosis, lab report date, or date reported to the county)

Confirmed and probable cases by age, Florida, as of July 1, 2009



X. SUMMARY OF WORLDWIDE, UNITED STATES, AND FLORIDA NOVEL INFLUENZA ACTIVITY

Confirmed and probable cases by age, gender*, and outcome[†], Florida, as of July 1, 2009

	Age		Female Male		ale	Hospitalized		Deaths			
	N	% of total cases	R ate [‡]	N	% of age group	N	% of age group	N	% of age group	N	% of age group
0.4	149	11.44	13.18	60	41.38	85	58.62	33	22.15	0	0.00
5-24	772	59.29	16.10	320	42.11	440	57.89	63	8.16	1	0.13
25-64	365	28.03	3.70	189	52.94	168	47.06	52	14.25	4	1.10
65+	16	1.23	0.48	8	50.00	8	50.00	4	25.00	0	0.00
Total	1,302	100.00	6.81	577	45.15	701	54.85	152	11.67	5	0.38

Age: range=0-85; average=19.9; median=15.0

Human cases of influenza due to infection from novel or pandemic strains are reportable in Florida. Reports should be made to the Department of Health 24/7 upon initial suspicion. Reporting guidelines for hospitals and clinicians can be found at http://www.doh.state.fl.us/disease_ctrl/epi/swineflu/index.html

^{*24} cases are missing gender and are excluded from gender percentage calculations

[†]Note that a 55 year old laboratory-confirmed case from Volusia County died, but the death was not attributed to influenza and this death is not included in "Deaths" column. **Rate is per 100.000 population; population data are from CHARTS.