



# Weeks 29-30: July 14 - 27, 2013



### Summary

The Florida Department of Health (FDOH) monitors multiple surveillance systems such as the Electronic Surveillance System for the Early Notification of Community-based Epidemics (ESSENCE-FL) notifiable disease reports (Merlin), National Respiratory and Enteric Virus Surveillance System (NREVSS), EpiCom, and Florida ILINet in order to track influenza activity in the state.

#### Novel influenza:

- Indiana reported one outbreak of four confirmed cases of influenza A H3N2v infection. Influenza A H3N2v infection in humans was first identified in the Unites States in 2011. Since then, CDC reports 325 cases and one fatality.
- No cases of H3N2v infection have been reported in Florida. More information can be found at: http://www.cdc.gov/flu/swineflu/influenza-variant-viruses-h3n2v.htm
- The H3N2v strain originates from influenza that circulates in pigs. Nearly all persons infected with H3N2v have reported direct or indirect contact with swine. No sustained human to human transmission has been identified.
- For current information on novel or pandemic strains of influenza (including avian or swine origin influenza A) visit http://www.doh.state.fl.us/Environment/medicine/arboviral/zoonoses/Zoonotic-avian.html.

#### State:

- Emergency department (ED) and urgent care center (UCC) influenza-like illness (ILI) visits remain low. In EDs and UCCs reporting to ESSENCE-FL, the statewide percent of emergency department visits for ILI is at typical levels for this time of year in all regions of Florida.
- Influenza virus is circulating at very low levels in Florida, which is typical for this time of year. In weeks 29 and 30, seven of sixteen specimens tested for influenza the Bureau of Public Health Laboratories (BPHL) were PCR positive for influenza A 2009 H1N1.
  - Nationally (including Florida), almost all circulating influenza is a good match for the vaccine.
- The preliminary estimated number of Florida deaths due to pneumonia or influenza in week 29 is lower than the seasonal baseline, based on previous years' data. Estimated deaths due to pneumonia and influenza are identified using preliminary death certificate data viewed in ESSENCE-FL.

#### July 31, 2013

Posted on the Bureau of Epidemiology website: <a href="http://www.doh.state.fl.us/floridaflu/">http://www.doh.state.fl.us/floridaflu/</a>

Produced by: Bureau of Epidemiology, Florida Department of Health (FDOH)

Contributors: Heather Rubino, MS; Leah Eisenstein, MPH; Lea Heberlein -Larson, MPH; Valerie Mock; Janet Hamilton, MPH

#### In this Issue:

Summary 1
NREVSS Respiratory Virus 1
Surveillance

ESSENCE Syndromic Surveillance 2 Summary-Statewide

ESSENCE-FL Pneumonia and 2 Influenza Mortality Data

### TABLE 1: Summary of Florida Influenza-Like Illness (ILI) Activity for Week 30

Measure	Difference from previous week	Current week 30	Previous week 29
Percent of total visits to participating outpatient ILINet providers for ILI	▼ 0.1	0.6%	0.7%
Percent of emergency department and urgent care center visits (from ESSENCE-FL) due to ILI	▲ 0.1	1.3%	1.2%
Number of laboratory specimens that were positive for influenza (out of total number tested)	▲ 3	5 (of 14)	2 (of 2)
Number of ILI outbreaks reported in EpiCom	No Change	1	1

### **NREVSS Respiratory Virus Surveillance**

The National Respiratory and Enteric Virus Surveillance System (NREVSS) collects data from laboratories around the country on a weekly basis. NREVSS monitors temporal and geographic patterns of six common respiratory viruses. Florida has over 45 participating laboratory facilities.

FIGURE 1 shows the percentage of positive tests for multiple respiratory viruses reported by NREVSS-participating laboratories in Florida

The six respiratory viruses summarized in Figure 1 are:

- RSV
- Parainfluenza 1-3 (HPIV)
- Adenovirus
- · Human Metapneumo Virus
- Rhinovirus
- Influenza

FIGURE 1: Percentage of Positive Respiratory Virus tests as collected by NREVSS, Florida 2010-2013, as of July 31, 2013

SV —— %Parainfluenza

%Adenovirus

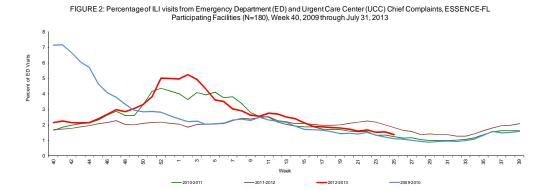
---- % HMF

--- % Influenza

ESSENCE-FL collects data daily from 180 hospital emergency departments (ED) and urgent care centers (UCC). These data are processed into 11 different syndrome categories based on the patient's chief complaint. One of the categories is ILI, which is composed of chief complaints that include the words "influenza" or "flu," or complaints that contain fever plus cough or sore throat.

**FIGURE 2** shows ESSENCE-FL data on ILI visits to EDs and UCCs as a percentage of all visits.

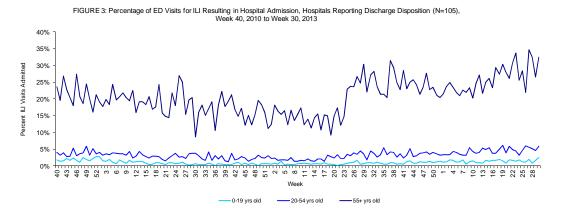
Overall activity for influenza-like illness reported in ESSENCE is near expected levels for this time of year.



One hundred five ESSENCE-FL participating facilities are able to provide discharge disposition data for their ED visits going back to week 40, 2010. Using this information, the percent of ED visits for ILI that result in hospitalization can be calculated. The highest percentage of admissions is in the 55+ years old age group. The low number of visits in the 55+ age group causes variability in the ILI admission percentage from week to week.

FIGURE 3 shows the percentage of ED and UCC visits for ILI that resulted in hospitalization, by age group.

Of persons 55 years and older that visited an emergency department with ILI complaints, between 30% and 35% were admitted.



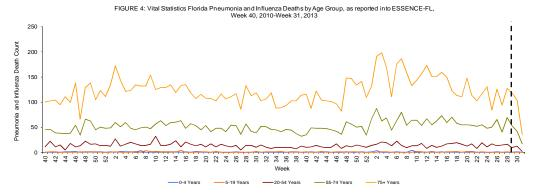
## Florida Pneumonia and Influenza Mortality Surveillance

ESSENCE-FL now displays electronic vital statistics death record data from all 67 Florida counties. For pneumonia and influenza surveillance, death record literals are queried in ESSENCE-FL using a free-text query that searches for references to pneumonia and influenza on death certificates. Any mention of pneumonia or influenza in the death certificate literals, with certain exceptions, is counted as a pneumonia and influenza death. Current season pneumonia and influenza death numbers are preliminary estimates, and may change as more data are received. The most recent data available are displayed here. ESSENCE-FL vital statistics death records data are currently considered to be complete through week 29, 2013.

FIGURE 4 shows pneumonia and influenza deaths for all Florida counties by age group, Week 40, 2010 - Week 29, 2013, as reported into ESSENCE-FI

For week 29 (ending July 20, 2013) there were:

- 153 preliminary estimated pneumonia and influenza deaths reported
- Upper bound of 95% confidence interval for prediction: 171 deaths
- No excess deaths.



Death records data reported into ESSENCE-FL are currently considered to be complete through week 29, 2013.