Florida Florida Florida Summer 2014



Weeks 23-24: June 1– 14, 2014



Summary

The Florida Department of Health (FDOH) uses many different surveillance systems to measure influenza activity. A summary of all these systems can be found on our website at http://www.floridahealth.gov/floridaflu

Middle East Respiratory Syndrome (MERS):

- In weeks 18, and 19, respectively, the first and second cases of MERS were identified in Indiana and Florida travelers returning from the Middle East. More information can be found here: http://www.flhealth.gov/mers and here: http://www.flhealth.gov/mers and
- There is no evidence that the Indiana and Florida cases are epidemiologically linked to one another. There is
 no evidence of sustained community wide transmission of MERS. The MERS situation in the United States
 represents a very low risk to the general public in this country.

National Influenza:

- Influenza activity continues to decline nationally. In certain parts of the country, activity remains elevated.
- The predominant circulating strain this year continues to be influenza A (2009 H1N1).
- The Centers for Disease Control and Prevention continue to recommend vaccination as long as influenza viruses are circulating.

State Influenza:

Influenza virus is circulating at low levels in Florida, which is typical for this time of year.

- Emergency department (ED) and urgent care center (UCC) influenza-like illness (ILI) visits have decreased in recent weeks; current data suggest that the influenza season peaked during weeks 52-7.
 - While activity statewide is generally decreasing, those at high risk for infection, such as pregnant women, are among those presenting to EDs and UCCs for care.
- In weeks 23 and 24, twenty-six specimens were submitted for influenza testing at the Bureau of Public Health Laboratories (BPHL). Five specimens tested PCR positive: one for influenza A (H3) and four for influenza B.
 - Nationally (including Florida), almost all circulating influenza is a good match for the vaccine.
- In week 23, the preliminary estimated number of deaths due to pneumonia or influenza in Florida is lower than the seasonal baseline, based on previous years' data. Estimated deaths due to pneumonia and influenza are identified using preliminary death certificate data viewed in ESSENCE-FL.

June 18, 2014

Posted on the Bureau of Epidemiology website:

http://www.floridahealth.gov/floridaflu

Produced by: Bureau of Epidemiology, Florida Department of Health

Contributors: Heather Rubino, PhD; Yngrid Padilla, MPH; Leah Eisenstein, MPH; Lea Heberlein-Larson, MPH; Valerie Mock; Janet Hamilton, MPH

In this Issue:

| 1 |
|---|
| 1 |
| 2 |
| 2 |
| 2 |
| |

TABLE 1: Summary of Florida ILI Activity for Week 24

| Measure | Difference from previous week | Current week 24 | Previous week 23 |
|--|----------------------------------|--------------------|---------------------|
| Percent of total visits to participating outpatient ILINet providers for ILI | No Change | 0.9% | 0.9% |
| Percent of emergency department and urgent care center visits (from ESSENCE-FL) due to ILI | ▼0.1 | 1.7% | 1.8% |
| Number of laboratory specimens that were positive for influenza (out of total number tested) | ▲ 1 | 3 (of 7) | 2 (of 19) |
| Number of ILI outbreaks reported in EpiCom | ▼0.1 | 0 | 1 |

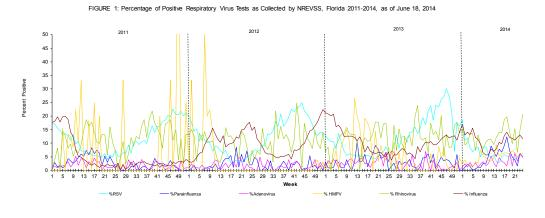
NREVSS Respiratory Virus Surveillance

The National Respiratory and Enteric Virus Surveillance System (NREVSS) collects data from laboratories around the country on a weekly basis. NREVSS monitors temporal and geographic patterns of six common respiratory viruses. Eight Florida facilities reported in week 24.

FIGURE 1 shows the percentage of positive tests for six respiratory viruses reported by NREVSS-participating laboratories in Florida.

The six respiratory viruses summarized in Figure 1 are:

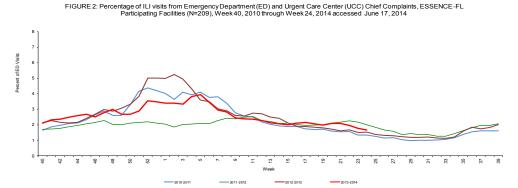
- RŠV
- Parainfluenza 1-3
- Adenovirus
- Human Metapneumo Virus (HMPV)
- Rhinovirus
- Influenza



ESSENCE-FL collects data daily from 209 EDs and UCCs. These data are processed into 11 different syndrome categories based on the patient's chief complaint. One of the categories is ILI, which is composed of chief complaints that include the words "influenza" or "flu," or complaints that contain fever plus cough or sore throat.

FIGURE 2 shows ESSENCE-FL data on ILI visits to EDs and UCCs as a percentage of all visits.

Overall activity for ILI reported in ESSENCE-FL is near expected levels for this time of year.



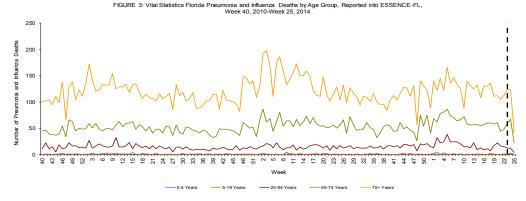
ESSENCE-FL Pneumonia and Influenza Mortality

Over the past year, the FDOH Bureau of Vital Statistics and CHDs have been rolling out an electronic death record system for Florida. ESSENCE-FL now displays electronic vital statistics death record data from all 67 Florida counties. For pneumonia and influenza surveillance, death record literals are queried in ESSENCE-FL using a free-text query that searches for references to pneumonia and influenza on death certificates. Any mention of pneumonia or influenza in the death certificate literals, with certain exceptions, is counted as a pneumonia and influenza death. Current season pneumonia and influenza death numbers are preliminary estimates, and may change as more data are received. The most recent data available are displayed here. ESSENCE-FL vital statistics death records data are currently considered to be complete through week 23, 2014.

FIGURE 3 shows pneumonia and influenza deaths for all Florida counties by age group, Week 40, 2010 - Week 25, 2014, as reported into ESSENCE-FL.

For week 23 (ending June 7, 2014), there were:

- 178 preliminary estimated pneumonia and influenza deaths reported
- Upper bound of 95% confidence interval for prediction: 201 deaths
- No excess deaths



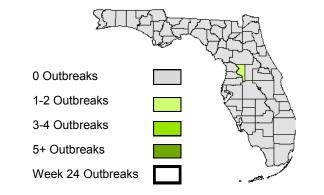
Death records data reported into ESSENCE-FL are currently considered to be complete through week 23,

Influenza and ILI Outbreaks

TABLE 2: Summary of Florida ILI Outbreaks by Facility Type, Week 21, 2014-Week 24, 2014

| Facility Type | Number of Outbreaks | Implicated Viruses |
|-------------------|------------------------|---------------------------------|
| Jails and Prisons | 1 | One outbreak due to enterovirus |
| Total | 1 | One outbreak due to enterovirus |

Map 1: Influenza and ILI outbreaks by County, Weeks 21-24, 2014 as Reported by 9:00 a.m. June 18, 2014



One ILI outbreak was reported into EpiCom in week 23, 2014.

Sumter county: A local prison reported fourteen residents with ILI. Oropharyngeal specimens were collected and sent to the Bureau of Public Health Laboratories for testing. Those specimens were positive for enterovirus. Infection control guidelines were discussed with the facility.