Florida FLU REVIEW 2016-17 Season

Week 7: February 12-18, 2017

Summary We State influenza and influenza-like illness (ILI) activity:

- Influenza season is here. Florida reported widespread activity to the Centers of Disease Control and Prevention (CDC) for the sixth week in a row.
- In week 7, influenza activity in Florida continued to steadily increase. Elevated influenza activity is expected for several weeks, with peak activity still ahead.
- Statewide, the percent of emergency department (ED) and urgent care center (UCC) visits for ILI increased.
- The percent of ED and UCC visits for ILI among children <18 years old increased and was similar to peak activity levels observed in the 2015-16 season. The percent of ED and UCC visits for ILI among adults ≥65 years decreased, but remained above peak activity levels observed in the 2015-16 and 2013-14 seasons. Children and adults ≥65 years old are at higher risk for severe complications from influenza infection.
- Respiratory syncytial virus (RSV) activity in children <5 years old increased and was above levels observed in previous seasons at this time (see page 13).
- In week 6, the preliminary estimated number of deaths due to pneumonia and influenza (P&I) decreased and was below levels seen in previous seasons at this time.
- In week 7, no influenza-associated pediatric deaths were reported.
 - Three influenza-associated pediatric deaths have been reported so far this season in Florida. While rare, Florida receives reports of influenza-associated pediatric deaths each season.
 - Annual vaccination remains the best way to protect children against influenza infection. It is not too late to vaccinate children for the 2016-17 influenza season. If you have not gotten vaccinated yet, you should get vaccinated now.
- One county reported elevated influenza activity, 26 counties reported moderate influenza activity, 38 counties reported mild influenza activity, and two counties reported no influenza activity.
- Twenty influenza or ILI outbreaks were reported, with the majority occurring in facilities serving adults aged ≥65 years old and children <18 years old. A total of 94 outbreaks of influenza or ILI have been reported so far this season.
- Since the start of the 2016-17 influenza season, the most common influenza subtype detected at the Bureau of Public Health Laboratories (BPHL) statewide has been influenza A (H3).

National influenza activity:

- In recent weeks, influenza and ILI activity increased nationally. In week 6, levels were above those observed in previous seasons at this time. The majority of states, including Florida, reported widespread influenza activity.
- CDC recommends annual vaccination for everyone ≥6 months old. People who have not been vaccinated against influenza should get vaccinated as soon as possible.
- In recent weeks, influenza A (H3) has been the most common subtype reported to CDC by public health laboratories across the nation.
 - Seasons in which influenza A (H3) predominates have been associated with more severe illness, particularly in young children and adults ≥65 years old.
- There is increased risk for highly pathogenic avian influenza (HPAI) H5 virus identification in birds during the fall and winter migratory season. HPAI H5 has not been identified in Florida birds and would be expected to be seen in more northerly states first, but identifications are possible. To date, only two wild ducks have tested positive for HPAI H5 since August 2016; one was identified in Alaska in August and the second was identified in Montana in January. No human HPAI infections have been identified in Florida or other states.
 - To learn more about HPAI, please visit: www.floridahealth.gov/novelflu.

Weekly State Influenza Activity



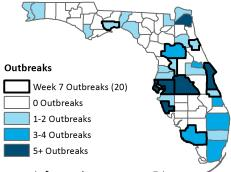
For more information see

page 2 🕨

Predominately Circulating Strain



Influenza and ILI Outbreaks Reported as of 2/18/2017



For more information see page 5 ►

County Influenza Activity

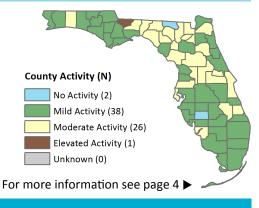


Table of Contents on the next page ►

Posted February 22, 2017 on the Bureau of Epidemiology (BOE) website: www.floridahealth.gov/floridaflu Produced by the BOE, Florida Department of Health

Contributors: Heather Rubino, PhD; Julia Munroe, MS; Brandon Ramsey, MS; Mwedu Mtenga, MPH; Lea Heberlein-Larson, MPH; Valerie Mock, BS; Marshall Cone, MS; Pam Colarusso, MSH; Janet Hamilton, MPH, Leah Eisenstein, MPH.



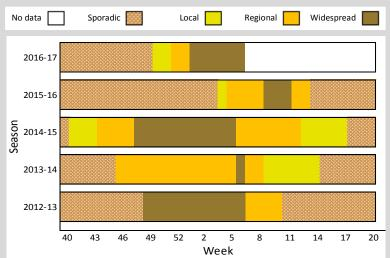
In This Issue

Table of Contents

In This Issue 2
Statewide ILI Visits 2
Statewide ILI Outpatient Visits and P&I Deaths
County influenza and ILI Activity Maps 4
Influenza-Associated Pediatric Deaths 4
ILI Activity and Outbreaks by Setting5-7
Respiratory Virus Surveillance5-7, 13-14
Influenza Laboratory Surveillance
Regional ILI Visits9
Age Groups: ILI Visits and P&I Deaths 10
At-Risk Populations: ILI Visits 11
ILI Activity by Population and Setting Type 12
Respiratory Syncytial Virus Surveillance
Other Respiratory Virus Surveillance14
Florida ILI Surveillance System Summary 15

Weekly State Influenza Activity Reporting

Below is the state influenza activity level reported to CDC each week since the 2012-13 influenza season. Florida reported widespread influenza activity for week 7.



Influenza activity in Florida can vary widely from season to season. This unpredictability underscores the importance of influenza surveillance in Florida.

Influenza surveillance goals:

- Influenza surveillance is conducted to detect changes in the influenza virus. These data are used to help determine the annual national vaccine composition and to prepare for potential epidemics or pandemics.
- Surveillance is also conducted to identify unusually severe presentations of influenza infection, detect outbreaks, and determine seasonal influenza trends in order to guide influenza prevention, particularly in high-risk populations like children, adults ≥65 years old, and pregnant women.
- See the back page of this report for more information on influenza surveillance systems used in Florida: page 15 🕨

Statewide ILI Visits

Influenza-like illness (ILI) is defined as a fever ≥100°F AND sore throat and/or cough in the absence of another known cause.

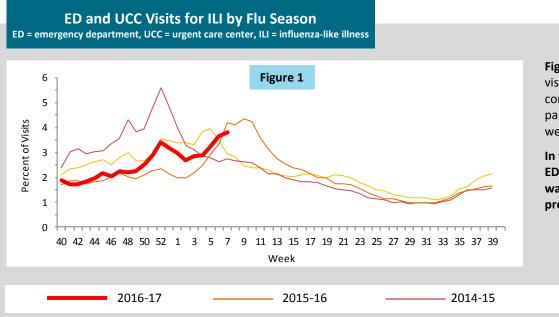


Figure 1 shows the percent of visits for ILI from ED and UCC chief complaint data for ESSENCE-FL participating facilities (n=285), week 40, 2013 to week 7, 2017.

In week 7, the percent of visits to EDs and UCCs for ILI increased and was similar to levels seen in previous seasons at this time.

2013-14

Statewide ILI Outpatient Visits and P&I Deaths

2016-17

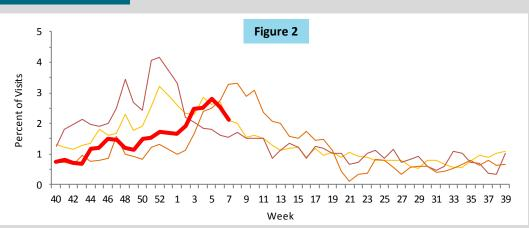
2015-16

2013-14

Visits for ILI to Outpatient Providers by Flu Season ILI = influenza-like illness

Figure 2 shows the percent of visits for ILI reported by ILINet outpatient providers statewide (n=42), week 40, 2013 to week 7, 2017.

In week 7, the percent of visits for ILI reported by ILINet outpatient providers decreased and was similar to levels seen in previous seasons at this time.



2014-15



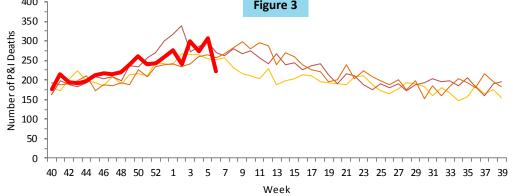


Figure 3 shows P&I deaths* for all Florida counties from the Bureau of Vital Statistics, as reported into ESSENCE-FL, week 40, 2013 to week 6,2017.

As of week 6 (ending February 11, 2017), 4,436 P&I deaths have been reported in the 2016-17 influenza season.

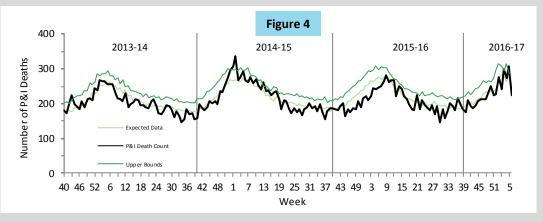
The preliminary number of P&I deaths decreased and was below levels seen in previous seasons at this time.

P&I Deaths*, Multi-Year Regression Model P&I = pneumonia and influenza

Figure 4 shows the number of preliminary estimated P&I deaths* for all Florida counties, the number of deaths predicted using a multi-year regression model, and the upper bound of the 95% confidence interval for this prediction.

For week 6 (ending February 11, 2017), 223 preliminary estimated P&I deaths were reported.

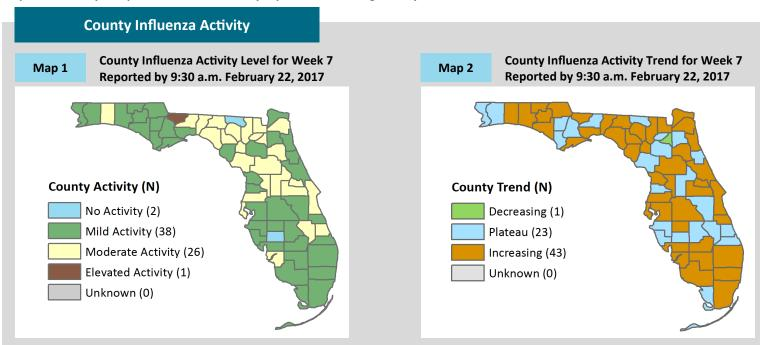
The upper bound of the 95% confidence interval for prediction is 285 deaths, with no excess deaths.



* Current season P&I death counts are preliminary estimates and may change as more data are received. The most recent data available are displayed here. Vital statistics death records received in ESSENCE-FL are considered to be complete through week 6,2017.

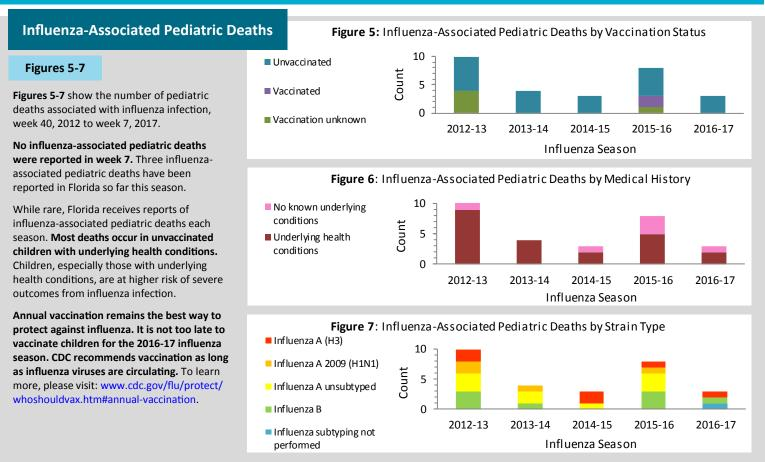
County Influenza and ILI Activity Maps

County influenza activity data are reported by county health departments through EpiGateway on a weekly basis. Information is used to determine county activity and includes laboratory results, outbreak reports, and ILI activity. The figures below reflect a county health department's assessment of influenza activity within their county. For week 7, 43 counties reported increasing activity and 23 counties reported activity at a plateau, and one county reported decreasing activity.



As of 9:30 a.m. February 22, 2017, a total of 67 (100%) counties reported their weekly level of influenza activity. Please note that data reported after the deadline Tuesday at 5 p.m. are recorded but may not be included in the activity maps for this week.

Influenza-Associated Pediatric Deaths



ILI Activity and Outbreaks by Setting

Reported Influenza and ILI Outbreaks ILI = influenza-like illness

Map 3 shows influenza and ILI outbreaks by county for week 40, 2016 through week 7, 2017.

In week 7, 20 outbreaks were reported into Merlin: 10 of influenza, one outbreak of respiratory syncytial virus (RSV), and nine of currently unknown etiology. As of week 7, 94 outbreaks of influenza or ILI have been reported in the 2016-17 influenza season.

For more information on influenza and ILI outbreaks reported in week 7, see page 6. For updated information on influenza and ILI outbreaks reported in week 6, see page 7. Data presented on outbreaks are preliminary and subject to change as outbreak investigations progress. Map 3 Influenza and ILI Outbreaks by County Week 40, 2016 through Week 7, 2017

Table :	1: Sum	mary of	Florida	Influenza	and ILI Ou	utbreaks	by Setti	ing, Week	40, 2016 th	nrough Week 7,	2017
Setting	Total	A (H3)	A 2009 (H1N1)	A Unsubtyped	A & B Unsubtyped	B Yamagata	B Victoria	B Unsubtyped	Influenza Unspecified	Other respiratory viruses	Currently unknown pathogen
Schools	12	1	-	4	-	-	-	-	1	-	6
Daycares	7	-	-	1	-	1	-	-	1	1-RSV	3
Jails & prisons	9	3	-	2	-	-	-	-	1	-	3
Mental health facilities	1	-	-	-	-	-	-	-	-	-	1
Nursing homes & long-term care facilities	61	6	-	27	-	1	-	2	3	2-RSV	20
Health care facilities	3	1	-	1	-	-	-	-	-	-	1
Other	1	-	-	1	-	-	-	-		-	-
Total	94	11	0	36	0	2	0	2	6	3	34

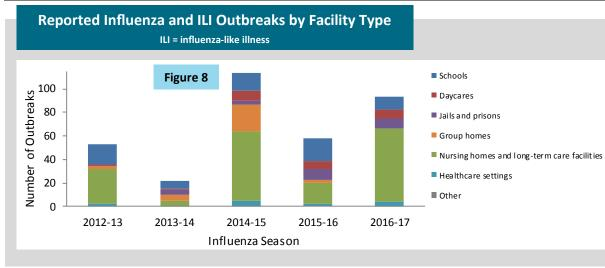


Figure 8 shows the distribution of outbreaks by facility type and season.

In week 7, 20 outbreaks of influenza or ILI were reported.

Seasons in which influenza A (H3) predominates have been associated with more severe illness, particularly adults ≥65 years old. As such, it is expected that outbreaks will occur in long-term care facilities and nursing homes.

Reported Influenza and ILI Outbreaks

ILI = influenza-like illness

In week 7, 20 outbreaks were reported into Merlin.

Brevard County:

• A long-term care facility reported 21 residents with ILI. At least two specimens were collected for testing at BPHL. Of those, both were positive for influenza A by PCR. Subtyping results are pending. Extended respiratory panel results for both specimens are pending. The facility estimated that 60 residents and 60 staff members were vaccinated for the 2016-17 influenza season. Infection control measures were reviewed with facility leadership. This investigation is ongoing.

Collier County:

• A long-term care facility reported three individuals with ILI. Specimen(s) tested at local health care providers were positive for influenza A. No specimens have been available for testing at BPHL thus far. Vaccination status for the 2016-17 influenza season for all staff members and residents is currently unknown. Infection control measures were reviewed with facility leadership. This investigation is ongoing.

Flagler County:

• A daycare reported four attendees with ILI. One specimen collected for testing at a local health care provider was positive for influenza A. No specimens have been available for testing at BPHL thus far. The facility reported that none of the staff had received the 2016-17 influenza season vaccine. Vaccination status for daycare attendees is currently unknown. Infection control measures were reviewed with facility leadership. This investigation is ongoing.

Hillsborough County:

- A daycare reported six attendees with ILI. The facility reported that two attendees tested positive for RSV by rapid antigen testing at local health care providers. No specimens have been available for testing at BPHL thus far. Infection control measures were reviewed with facility leadership. This investigation is ongoing.
- A school reported six individuals with ILI. One specimen collected for testing at a local health care provider was positive for influenza (type unknown) by rapid antigen testing. No specimens have been available for testing at BPHL thus far. Vaccination status for the 2016-17 influenza season for all staff members and students is currently unknown. Infection control measures were reviewed with facility leadership. This investigation is ongoing.

Indian River County:

- A school reported 20 individuals with ILI. At least one specimen was collected for testing at BPHL. That specimen tested positive for influenza A (H3) by PCR. Vaccination status for the 2016-17 influenza season for all staff members and students is currently unknown. Infection control measures were reviewed with facility leadership. This investigation is ongoing.
- A school reported seven individuals with ILI. Specimen(s) were collected for testing at BPHL. Those results are pending. Vaccination status for the 2016-17 influenza season for all staff members and students is currently unknown. Infection control measures were reviewed with facility leadership. This investigation is ongoing.

Marion County:

- A school reported 19 students with ILI. No specimens have been collected for testing thus far. The etiology of this outbreak is not yet known. Vaccination status for the 2016-17 influenza season for all staff members and students is currently unknown. Infection control measures were reviewed with facility leadership. This investigation is ongoing.
- A school reported 50 individuals with ILI. No specimens have been collected for testing thus far. The etiology of this outbreak is not yet known. Vaccination status for the 2016-17 influenza season for all staff members and students is currently unknown. Infection control measures were reviewed with facility leadership. This investigation is ongoing.

Pinellas County:

- A nursing facility reported 19 individuals with ILI. Specimen(s) tested at local health care providers were positive for influenza A by rapid antigen testing. No specimens have been available for testing at BPHL thus far. The facility reported that 23 residents and 62 staff members had been vaccinated for the 2016-17 influenza season. Infection control measures were reviewed with facility leadership. This investigation is ongoing.
- A daycare reported five attendees with ILI. The parents of three children reported that their children had been diagnosed with influenza A at a local health care provider. No specimens have been collected for testing at BPHL. Vaccination status for the 2016-17 influenza season for all staff members and attendees is currently unknown. Infection control measures were reviewed with facility leadership. This investigation is ongoing.
- A preschool reported three students with ILI. No specimens have been collected for testing thus far. The etiology of this outbreak is not yet known. Vaccination status for the 2016-17 influenza season for all staff members and students is currently unknown. Infection control measures were reviewed with facility leadership. This investigation is ongoing.

Polk County:

• A health care facility reported eight patients and eight staff members with ILI. Eight individuals were hospitalized. Eight individuals tested positive for influenza A (H3) by PCR at the hospital. Seven specimens were collected for testing at BPHL. Those results are pending. Vaccination status for the 2016-17 influenza season for all staff members and patients is currently unknown. Infection control measures were reviewed with facility leadership. This investigation is ongoing.

Continued on page 7.

Reported Influenza and ILI Outbreaks

Continued from page 6.

Sarasota County:

- A long-term care facility reported five residents and three staff members with ILI. No specimens have been available for testing at BPHL thus far. The etiology of this outbreak is not yet known. Vaccination status for the 2016-17 influenza season for all staff and residents is currently unknown. Infection control measures were reviewed with facility leadership. This investigation is ongoing.
- An assisted living facility reported 26 individuals with ILI. No specimens have been collected for testing thus far. The etiology of this outbreak is not yet known. Vaccination status for the 2016-17 influenza season for all staff members and residents is currently unknown. Infection control measures were reviewed with facility leadership. This investigation is ongoing.
- An assisted living facility reported five individuals with ILI. No specimens have been collected for testing thus far. The etiology of this outbreak is not yet known. Vaccination status for the 2016-17 influenza season for all staff members and residents is currently unknown. Infection control measures were reviewed with facility leadership. This investigation is ongoing.
- An assisted living facility reported 18 individuals with ILI. No specimens have been collected for testing thus far. The etiology of this outbreak is not yet known. Vaccination status for the 2016-17 influenza season for all staff members and residents is currently unknown. Infection control measures were reviewed with facility leadership. This investigation is ongoing.

Sumter County:

- A correctional facility reported nine individuals with ILI. Three specimens were submitted to BPHL. Of those, one tested positive for influenza A (H3) by PCR. Influenza and extended respiratory panel testing for the remaining two specimens is pending. Vaccination status for the 2016-17 influenza season for all staff members and inmates is currently unknown. Infection control measures were reviewed with facility leadership. This investigation is ongoing.
- A correctional facility reported 63 individuals with ILI. Five specimens were submitted to BPHL. Of those, four were positive for influenza A. Two have been subtyped as influenza A (H3). Subtyping results for the remaining two specimens are pending. Extended respiratory panel testing for all four specimens is still pending. Vaccination status for the 2016-17 influenza season for all staff members and inmates is currently unknown. Infection control measures were reviewed with facility leadership. This investigation is ongoing.

Wakulla County:

• A long-term care facility reported 28 residents and 18 staff members with ILI. Four specimens were submitted for testing at BPHL. Those results are pending. Vaccination status for the 2016-17 influenza season is for all staff members and residents is currently unknown. Infection control measures were reviewed with facility leadership. This investigation is ongoing.

In week 6 (ending February 11, 2017), 16 outbreaks were reported into Merlin. Of those, three have been updated.

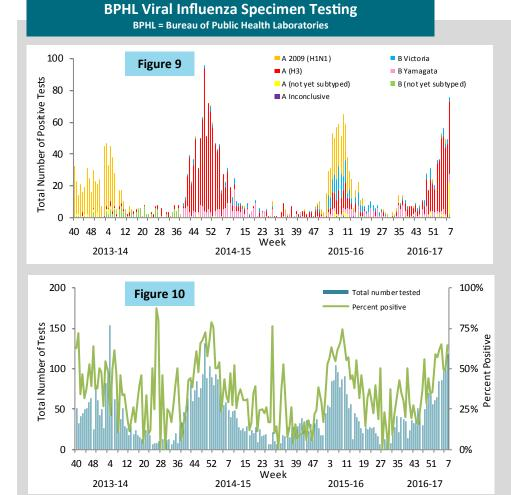
Pasco County:

• A long-term care facility reported 43 residents and 33 staff members with ILI. Three individuals were hospitalized and one died. Five residents were diagnosed with pneumonia. Four specimens were collected for testing at BPHL. Of those, one was positive for influenza A (H3) and one was positive for influenza B Victoria lineage. The facility reported that 24 residents and 11 staff members were vaccinated for the 2016-17 influenza season. Infection control measures were reviewed with facility leadership. This investigation is ongoing.

Brevard County:

- A long-term care facility has now reported 15 residents with ILI. One resident was hospitalized and one died. Three specimens were collected for testing at BPHL. Of those, two were positive for influenza A (H3) by PCR. Extended respiratory panel results are pending for all three specimens Vaccination status for the 2016-17 influenza season for all staff members and residents is currently unknown. Infection control measures were reviewed with facility leadership. This investigation is closed.
- A long-term care facility has now reported 14 residents and one staff member with ILI. Two specimens were collected for testing at BPHL. Of those, one was positive for influenza A (H3) by PCR. Extended respiratory panel results are pending for both specimens. The facility estimated that 55 staff members and 80 residents were vaccinated for the 2016-17 influenza season. Infection control measures were reviewed with facility leadership. This investigation is ongoing.

Laboratory Surveillance



Figures 9 and 10 use BPHL viral surveillance data.

Figure 9 shows the number of influenzapositive specimens tested by subtype and lab event date.*

In recent weeks, the most common influenza subtype detected at BPHL statewide has been influenza A (H3). Seasons in which A (H3) viruses predominate have been associated with more severe illness in young children and adults ≥65 years old.

Figure 10 shows the number of specimens tested by BPHL and the percent that were positive for influenza by lab event date*.

In week 7, the number of specimens tested for influenza increased and was above levels observed in previous seasons at this time. The percent of specimens testing positive for influenza increased and was above levels observed in previous seasons at this time.

Table 2: Bureau of Public Health Laboratories (BPHL) Viral Surveillance by Lab Event Date*Reported by 10:00 a.m. February 22, 2017

Influenza Type	Current Week 7	Previous Week 6	Current 2016-17 Season
Total Specimens Tested	118	100	1,183
Influenza positive specimens (% of total specimen tested)	76 (64.4%)	49 (49.0%)	542 (45.8%)
Influenza A 2009 (H1N1) (% of influenza positives)	-	-	8 (1.5%)
Influenza A (H3) (% of influenza positives)	46 (60.5%)	46 (93.8%)	411 (75.8%)
Influenza A not yet subtyped (% of influenza positives)	20 (26.3%)	-	30 (5.5%)
Influenza A inconclusive** (% of influenza positives)	-	-	1 (0.2%)
Influenza B Yamagata (% of influenza positives)	5 (6.6%)	-	44 (8.1%)
Influenza B Victoria (% of influenza positives)	3 (4.0%)	3 (6.1%)	42 (7.7%)
Influenza B not yet subtyped (% of influenza positives)	2 (2.6%)	-	6 (1.1%)

*"Lab event date" is defined as the earliest of the following dates associated with influenza testing at the laboratory: date specimen collected, date received by the laboratory, date reported, or date inserted.

**Influenza A inconclusive test results are due to technical difficulties including an insufficient sample for testing or internal sample control failure and occur occasionally in routine laboratory testing.

For county-specific laboratory data, please refer to the Flu Lab Report in Merlin. For instructions on how to use the Flu Lab Report, please see the Guide to Flu Lab Report on the Bureau of Epidemiology website: www.floridahealth.gov/diseases-and-conditions/influenza/_documents/flulabreportguide.pdf

Regional ILI Visits

2013-14

ED and UCC Visits for ILI by Region

ED = emergency department, UCC = urgent care center, ILI = influenza-like illness

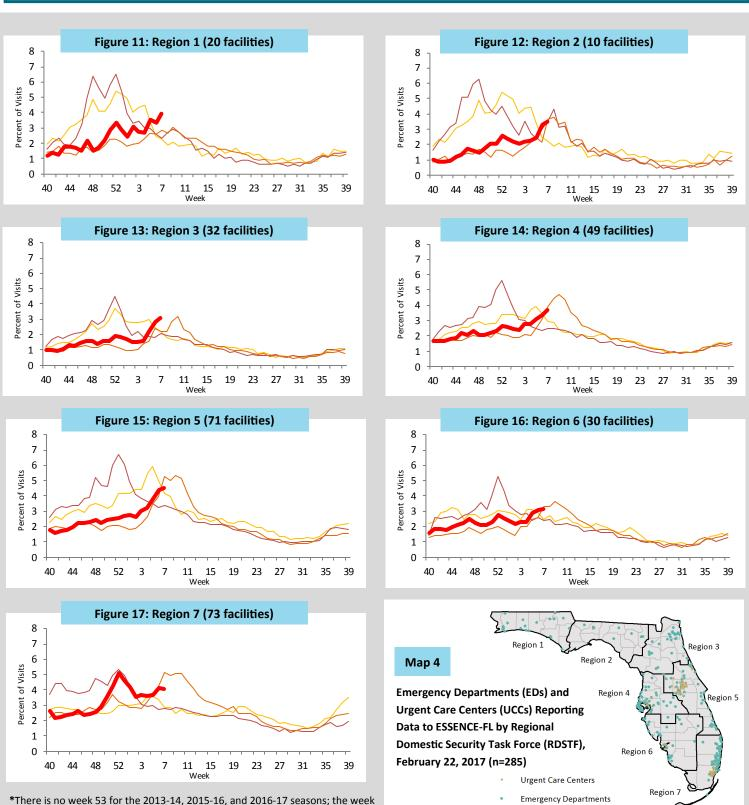
2016-17

Figures 11-17 show the percent of visits for ILI from ED and UCC chief complaints for ESSENCE-FL participating facilities (n=285), by ESSENCE-FL Regional Domestic Security Task Force (RDSTF) regions (see map 4) from week 40, 2013 to week 7, 2017*. In week 7, the percent of ED and UCC

2014-15

visits for ILI decreased in region 7 and increased in all other regions. In regions 1 and 3, ILI activity levels were above those observed in previous seasons at this time. ILI activity levels in all other regions were similar to those observed in previous seasons at this time.

2015-16

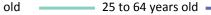


53 data point for those seasons is an average of weeks 52 and 1.

Age Groups: ILI Visits and P&I Deaths

0 to 4 years old

5 to 24 years old



Week

Page 10

≥65 years old

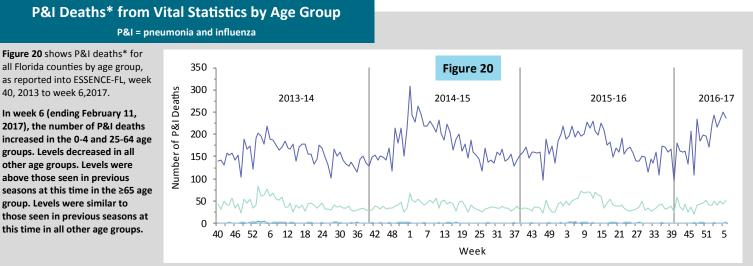
ED and UCC Visits for ILI by Age Group ED = emergency department, UCC = urgent care center, ILI = influenza-like illness Figure 18 shows the percent of Figure 18 visits for ILI from ED and UCC chief 12 complaints by age group for 2014-15 2015-16 2013-14 2016-17 **ESSENCE-FL** participating facilities 10 (n=285), week 40, 2013 to week 7, Percent of ED Visits 2017. 8 In week 7, ED and UCC visits for ILI 6 increased in the 5-24 and 25-64 age groups and decreased in all 4 other age groups. Levels were similar to those seen in previous 2 seasons at this time in the 0-4 and 25-64 age groups. Levels were 0 above those observed in previous 12 18 24 30 36 42 48 1 7 13 19 25 31 37 43 49 3 40 46 52 6 9 15 21 27 33 39 45 51 5 seasons at this time in all the 5-24

Visits to Outpatient Providers for ILI by Age Group* ILI = influenza-like illness Figure 19 350 2016-17 2014-15 2013-14 2015-16 300 Number of ILI Visits 250 200 150 100 50 0 12 18 24 30 36 42 48 13 19 25 31 37 43 49 3 9 15 21 27 33 39 45 40 46 52 6 1 7 51 Week

Figure 19 shows the number of visits for ILI reported by ILINet outpatient providers statewide (n=42) by age group, week 40, 2013 to week 7, 2017.

In week 7, the number of visits for ILI increased in the ≥65 age group and decreased in all other age groups. Levels were similar to or below those seen in previous seasons at this time in all age groups.

*Data presented here are counts, not proportions. This is because age group denominator data is not available through ILINet.



*Current season P&I death numbers are preliminary estimates and may change as more data are received. The most recent data available are displayed here. Vital statistics death records received in ESSENCE-FL are currently considered to be complete through week 6,2017.

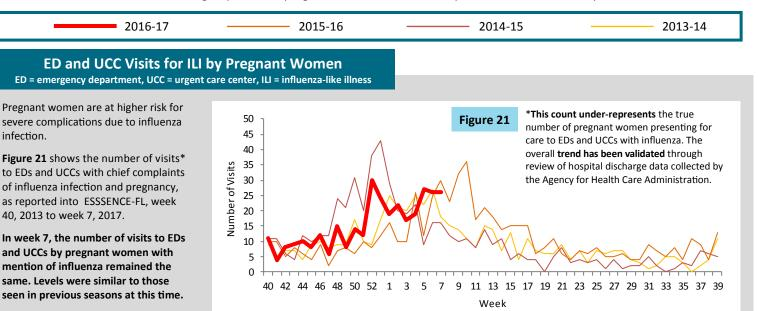
40, 2013 to week 6,2017.

and ≥65 age groups.

2017), the number of P&I deaths increased in the 0-4 and 25-64 age groups. Levels decreased in all other age groups. Levels were above those seen in previous seasons at this time in the ≥65 age group. Levels were similar to those seen in previous seasons at this time in all other age groups.

At-Risk Populations: ILI Visits

ESSENCE-FL collects data daily from 285 EDs and UCCs. Data are processed into 11 different syndrome categories based on the patient's chief complaint. One of the categories is ILI, which is composed of chief complaints that include the words "influenza" or "flu," or complaints that contain "fever," "cough," and/or "sore throat." The Florida Department of Health uses ED and UCC chief complaint data to monitor influenza and ILI activity in a timely manner in groups at higher risk of severe health outcomes (such as hospitalization and death) from influenza infection. These at-risk groups include pregnant women, children ≤18 years old, and adults ≥65 years old.



ED and UCC Visits for ILI by Children ≤18 Years Old ED = emergency department, UCC = urgent care center, ILI = influenza-like illness

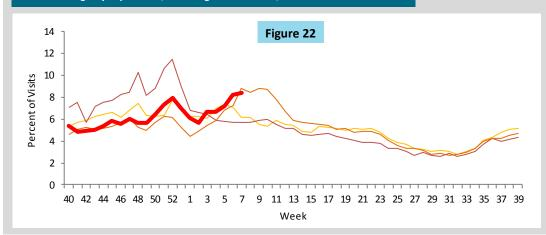


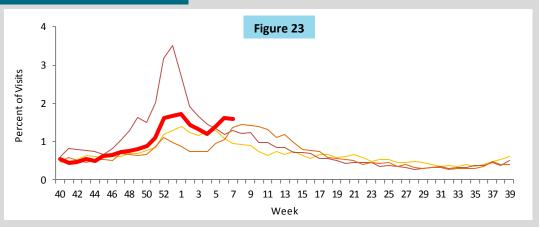
Figure 22 shows the percent of ILI visits among all ED and UCC visits for children ≤18 years old, as reported into ESSSENCE-FL, week 40, 2013 to week 7, 2017.

In week 7, the percent of ILI visits among all ED and UCC visits for children ≤18 years old increased and was near peak activity levels observed in the 2015-16 season.

ED and UCC Visits for ILI by Adults ≥65 Years Old ED = emergency department, UCC = urgent care center, ILI = influenza-like illness

Figure 23 shows the percent of ILI visits among all ED and UCC visits for adults ≥65 years old, as reported into ESSSENCE-FL, week 40, 2013 to week 7, 2017.

In week 7, the percent of ILI visits among all ED and UCC visits for adults ≥65 years old decreased but remained above peak activity levels observed in the 2015-16 and 2013-14 seasons. Seasons where influenza A (H3) predominates have been associated with more severe illness, particularly in adults ≥65 years old.



ILI Activity by Population and Setting Type

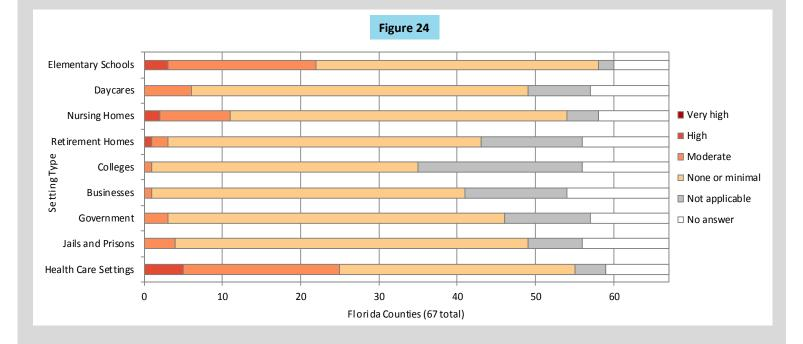
ILI Activity by Setting Type ILI = influenza-like illness

County health departments are asked to evaluate influenza activity in certain settings within their county. The assessment scale for activity ranges from no or minimal activity to very high activity.

Figure 24 shows the results of the influenza activity assessment for week 7, 2017.

Counties that reported "not applicable" for the listed settings are excluded from the denominator in the calculations below.

- ILI Activity Levels:
- No or very minimal activity
- Moderate activity
- High activity
- Very high activity



Settings for Children <18 Years Old

In elementary schools, 36 counties (55.4%) reported no or minimal influenza or ILI activity. Nineteen counties (29.2%) reported moderate influenza or ILI activity. Three counties (4.6%) reported high influenza or ILI activity.

In daycare settings, 43 counties (72.9%) reported no or minimal influenza or ILI activity. Six counties (10.2%) reported moderate influenza or ILI activity.

Settings for Adults 18 to 65 Years Old

In colleges, 34 of 46 counties (73.9%) reported no or minimal influenza or ILI activity. One county (2.2%) reported moderate influenza or ILI activity.

In businesses, 40 counties (74.1%) reported no or minimal influenza or ILI activity. One county (1.9%) reported moderate influenza or ILI activity.

In government offices, 43 counties (76.8%) reported no or minimal influenza or ILI activity. Three counties (5.4%) reported moderate influenza or ILI activity.

Settings for Adults >65 Years Old

In nursing homes, 43 counties (68.3%) reported no or minimal influenza or ILI activity. Nine counties (14.3%) reported moderate influenza or ILI activity. Two counties (3.2%) reported high influenza or ILI activity.

In retirement homes, 40 counties (74.1%) reported no or minimal influenza or ILI activity. Two counties (3.2%) reported moderate influenza or ILI activity. One county (1.9%) reported high influenza or ILI activity.

Other Unique Settings

In jails and prisons, 45 counties (75.0%) reported no or minimal influenza or ILI activity. Four counties (6.7%) reported moderate influenza or ILI activity.

In health care settings, including rehabilitation facilities and mental health facilities, 30 counties (47.6%) reported no or minimal influenza or ILI activity. Twenty counties (31.7%) reported moderate influenza or ILI activity. Five counties (7.9%) reported high influenza or ILI activity.

Respiratory Syncytial Virus Surveillance



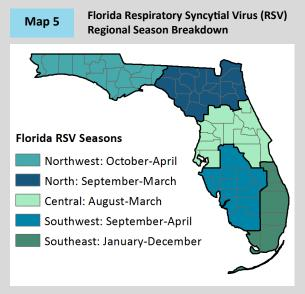
RSV = respiratory syncytial virus

RSV activity:

- In week 7, the percent of children <5 years old diagnosed with RSV at EDs and UCCs increased and was above levels observed in previous seasons at this time.
- The percent of specimens testing positive for RSV decreased and was similar to levels observed in previous seasons at this time.
- To learn more about RSV in Florida, please visit: http://www.floridahealth.gov/rsv.

RSV Seasonality:

- RSV activity in Florida typically peaks in November through January, though activity can vary dramatically by region. According to CDC, the start of RSV season is marked by the first two consecutive weeks during which the average percentage of specimens testing positive for RSV is ≥10%.
- Florida has established regular RSV seasons based on these thresholds.
- Florida's RSV season is longer than the rest of the nation and has distinct regional seasonality. For more information on RSV seasonality in Florida, see the American Academy of Pediatrics' 2015 Red Book.



RSV surveillance goals:

- A statewide RSV surveillance system was implemented in Florida to support clinical decision-making for prophylaxis of premature infants. The determination of unique seasonal and geographic trends of RSV activity has important implications as it relates to prescribing patterns for initiating prophylaxis to children at high risk for RSV infection.
- See the back page of this report for more information on RSV surveillance systems used in Florida: page 15 🕨

ED and UCC Visits for RSV by Children <5 Years Old

ED = emergency department, UCC = urgent care center, RSV = respiratory syncytial virus

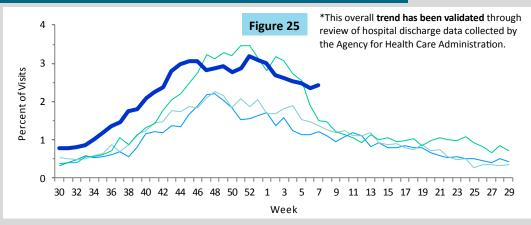


Figure 25 shows the percent of visits to EDs and UCCs with discharge diagnoses that include RSV or RSV-associated illness, as reported by participating ESSSENCE-FL facilities (n=285), week 30, 2013 to week 7, 2017.

In week 7, the percent of children presenting to participating EDs and UCCs for care with RSV increased. Levels were above those observed in previous seasons at this time.

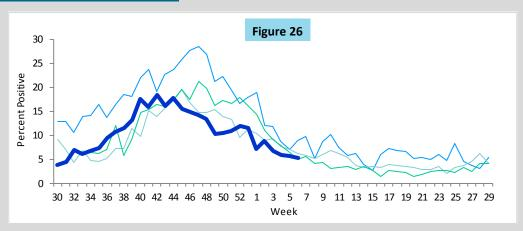


Laboratory RSV Surveillance RSV = respiratory syncytial virus

Figure 26 shows the percent of laboratory results testing positive for RSV, as reported by hospital laboratories (n=11), week 30, 2013 to week 7, 2017.

In week 7, the percent of specimens testing positive for RSV decreased and was similar to levels observed in previous seasons at this time.





Other Respiratory Virus Surveillance

Statewide activity:

- In week 7, the percent of specimens testing positive for influenza decreased and was similar to levels observed in previous seasons at this time. The percent of specimens testing positive for influenza remained higher than other respiratory viruses under surveillance.
- The percent of specimens testing positive for RSV decreased and was similar to levels observed in previous seasons at this time.
- The percent of specimens testing positive for rhinovirus decreased and was similar to levels observed in previous seasons at this time.

Enterovirus D68 (EV-D68) activity:

- In week 7, no new cases of EV-D68 were identified in Florida. No cases have been identified in Florida so far in 2017.
- Eight cases of EV-D68 were identified in Florida in 2016. These eight cases were identified in different regions of the state and represent the full spectrum of disease. These were the first identifications of EV-D68 in the United States since the fall of 2014.
- Six of these cases were identified as a result of Florida's participation in the Acute Respiratory Infection Epidemiology and Surveillance Program (ARIES).
- To learn more about EV-D68, please visit: http://www.floridahealth.gov/diseases-and-conditions/d68.

Outbreaks:

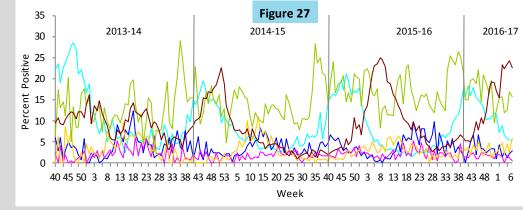
• In week 7, one outbreak of RSV was reported in a Hillsborough County daycare. No outbreaks of parainfluenza, adenovirus, human metapneumovirus (MPV), rhinovirus, enterovirus, or coronavirus were reported.

Laboratory Viral Respiratory Surveillance

Figure 27 shows the percent of laboratory results testing positive for eight common respiratory viruses, as reported by hospital laboratories (n=11), week 40, 2013 to week 7, 2017.

In recent weeks, the percent of specimens testing positive for influenza remained higher than other respiratory viruses under surveillance.





Non-Influenza ARIES Laboratory Outpatient Surveillance* ARIES = Acute Respiratory Infection Epidemiology and Surveillance Program

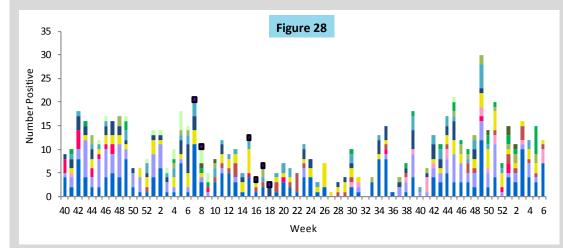



Figure 28 shows the number of specimens testing positive for 12 common respiratory viruses, as reported by BPHL and ARIES outpatient providers statewide (n=7), week 40, 2015 to week 6,2017.

In week 6 (ending February 11, 2017), specimens submitted by ARIES providers tested positive for rhinovirus, parainfluenza 2, parainfluenza 3, and adenovirus.



*Data presented here are counts, not proportions. The most recent data available are displayed here. ARIES laboratory data are currently considered to be complete through week 6,2017. Laboratory results for specimens that have not yet been tested in full will be included in future reports.

Florida ILI Surveillance System Summary

Florida ILINet · Data source for figures 2 and 19

- ILINet is a nationwide surveillance system composed of sentinel providers, predominately outpatient health care providers. Florida has 88 sentinel providers enrolled in ILINet who submit weekly ILI and total visit counts, as well as submit ILI specimens to the Bureau of Public Health Laboratories (BPHL) for confirmatory testing.
- ESSENCE-FL Syndromic Surveillance and Vital Statistics Portal · Data source for figures 1, 3-7, 11-18, 20-23, 25; map 4
- Electronic Surveillance System for the Early Notification of Community-based Epidemics (ESSENCE-FL) measures trends in ILI visits from emergency departments (ED) and urgent care clinics (UCC) and influenza mortality by using death certificates from the Bureau of Vital Statistics. Participating EDs and UCCs (n=285) electronically transmit visit data into ESSENCE-FL daily or hourly.
- For statewide and regional data on influenza-like illness, visits are counted as ED or UCC visits to participating facilities that include

influenza-like illness in patient chief complaints.

- For pneumonia and influenza (P&I) surveillance, death record literals are queried using a free-text query that searches for references to P&I on death certificates. Any mention of P&I in the death certificate literals, with certain exceptions, is counted as a P&I death.
- For respiratory syncytial virus (RSV) surveillance, visits are counted as ED or UCC visits to participating facilities for which RSV or RSV-associated illness is included in the discharge diagnosis. Death record literals are also queried using a free-text query that searches for references to RSV on death certificates for children <18 years old. Any mention of RSV in the death certificate literals, with certain exceptions, is counted as an RSV-associated pediatric death.

County Influenza Activity in EpiGateway · Data source for figures 19, 24, and maps 1 and 2

• County health department (CHD) epidemiologists report their county's influenza and ILI surveillance data weekly into the EpiGateway website. Influenza activity is classified as: no activity, mild, moderate, or elevated. Setting-specific influenza activity and influenza trend information is also reported. EpiGateway data provided by CHDs creates a county-by-county breakdown of influenza and ILI activity around the state.

Outbreak Reporting in Merlin · Data source for figure 8, map 3, and table 1

- Merlin tracks influenza and ILI outbreak investigations by CHDs. Reports by CHDs include the type of respiratory disease causing the outbreak and settings where outbreaks are occurring. CHD epidemiologists report outbreaks of influenza or ILI into Merlin, Florida's reportable disease surveillance system.
- Outbreaks are defined as two or more cases of influenza or ILI in a specific setting.

Bureau of Public Health Laboratories (BPHL) · Data source for figures 9, 10 and table 2

- BPHL performs confirmatory testing and subtyping on surveillance specimens from ILINet sentinel providers, outbreak investigations, patients with severe or unusual influenza presentations and medical examiners.
- For county-specific laboratory data, please refer to the Flu Lab Report in Merlin. For instructions on how to use the Flu Lab Report, please see the Guide to Flu Lab Report on the Bureau of Epidemiology website at www.floridahealth.gov/diseases-and-conditions/influenza/_documents/flulabreportguide.pdf.

Laboratory Viral Respiratory Surveillance \cdot Data sources for figures 26-27

• The National Respiratory and Enteric Virus Surveillance System (NREVSS) and Electronic Laboratory Reporting (ELR) collect data from laboratories in Florida on a weekly basis and monitor temporal and geographic patterns of eight commonly circulating respiratory viruses. NREVSS data is collected by the Centers for Disease Control and Prevention (CDC) and electronic laboratory report (ELR) data is collected by the Florida Department of Health (DOH).

Acute Respiratory Infection Epidemiology and Surveillance (ARIES) Program · Data source for figure 28

Acute Respiratory Infection Epidemiology and Surveillance Program (ARIES) is a nationwide surveillance system composed of
nine participating jurisdictions. Florida has seven sentinel providers enrolled in ARIES who submit weekly ILI and ARI (acute
respiratory infection) counts, as well as submit ARI and ILI specimens to the Bureau of Public Health Laboratories (BPHL) for
testing.

Case-Based Influenza Surveillance

- Influenza-associated pediatric deaths (reported into Merlin, DOH's reportable disease surveillance system).
- Influenza due to novel or pandemic strains (reported into Merlin)
- Deaths in children with laboratory-confirmed influenza infection and patients with influenza infection due to novel or pandemic strains are reportable in Florida. For more information about reportable diseases please visit www.Floridahealth.gov/diseasereporting.