

2.6% - 3.6%
3.7% - 6.7%

To learn more about REs at the local level, please visit FloridaHealth.gov/REmap.

All REs are required to be entered into Florida SHOTS (State Health Online Tracking System), Florida's statewide immunization registry. The map above includes REs registered in Florida SHOTS through June 30, 2019.

Posted July 4, 2019 on the Bureau of Epidemiology (BOE) website: FloridaHealth.gov/VPD Produced by the BOE, Florida Department of Health

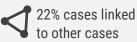
Contributors: Katie Kendrick, MPH; Amy Bogucki, MPH; Andrea Leapley, MPH; Heather Rubino, PhD; Scott Pritchard, MPH; Julia Munroe, MS; Mwedu Mtenga, MPH; Lea Heberlein-Larson, MPH; Valerie Mock, BS; Pam Colarusso, MSH; Leah Eisenstein, MPH.

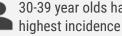


# **Hepatitis A Surveillance** June 2019

## 2018-To-Date Key Points







30-39 year olds had

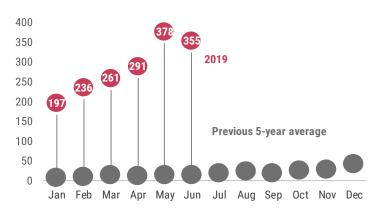


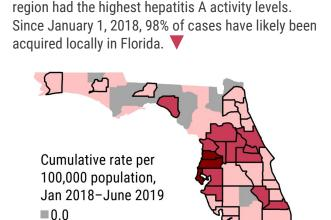
The 355 hepatitis A cases in June were reported in

the 34 counties outlined in black. The central Florida

23% co-infected with hepatitis B or C

The number of reported hepatitis A cases steadily increased each month from April 2018 to May 2019 and remained above the previous 5-year-average in June 2019. The number of cases reported in June decreased slightly from the previous month.





1718 276 123 122 106 548 2014 2015 2016 2017 2018 2019

0.1 - 9.0

9.1 - 30.2

**30.3 - 74.8** 

## From January 1, 2019 through June 30, 2019, 1,718 hepatitis A cases were reported.

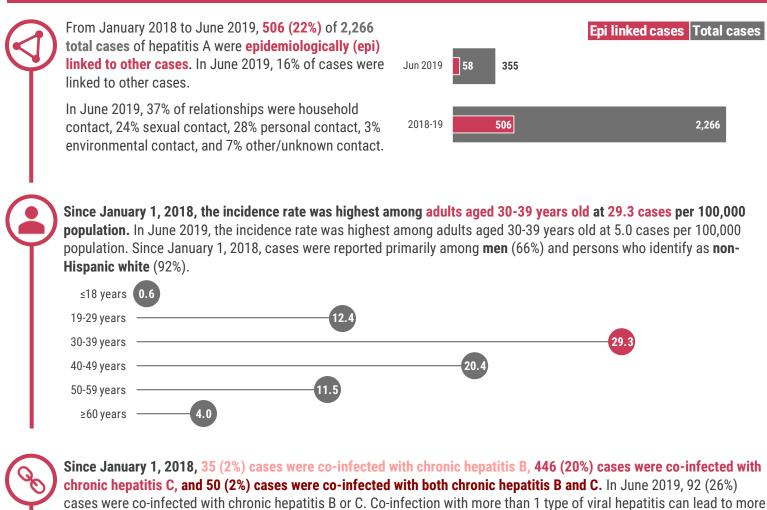
The number of reported hepatitis A cases more than doubled from 2016 to 2017 after remaining relatively stable in previous years. Case counts in June 2019 are higher than those seen in June of previous years, as noted by the white bar in the figure.

never vaccinated

The best way to prevent hepatitis A infection is through vaccination. Since January 1, 2018, 97% of people with hepatitis A had never received a documented dose of hepatitis A vaccine. In June 2019, 100% of infected people had not received the vaccine. Since 2006, hepatitis A vaccine has been recommended for all children at age 1 year. Hepatitis A vaccine is also recommended for certain high-risk groups of adults including illegal drug users, persons experiencing homelessness, and men who have sex with men. To learn more about the hepatitis A vaccine, talk to your doctor or visit: www.CDC.gov/Vaccines/HCP/VIS/VIS-Statements/Hep-A.html.



## Hepatitis A Surveillance



severe liver disease and increase the risk of developing liver cancer.





## National activity

Hepatitis A rates have decreased by more than 95% since the first vaccine became available in 1995. However, since March of 2017, the Centers for Disease Control and Prevention has been monitoring outbreaks in 15 states among persons who use drugs and persons who are experiencing homelessness. Kentucky and West Virginia have been the most heavily impacted, and response efforts are ongoing. More information about these outbreaks can be found here: www.cdc.gov/hepatitis/outbreaks/2017March-HepatitisA.htm

## Hepatitis A surveillance goals

- Identify and control outbreaks and monitor trends
- Identify and mitigate common sources
- Monitor effectiveness of immunization programs and vaccines

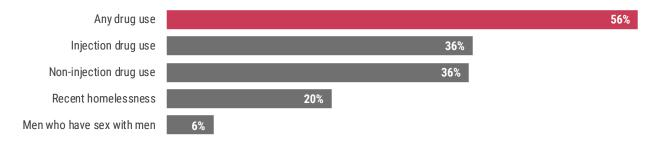
To learn more about hepatitis A, please visit FloridaHealth.gov/HepA. For more information on the data sources used in Florida for hepatitis A surveillance, see the last page of this report.

#### Statewide Response to the Increase in Hepatitis A Cases

Several Florida counties have experienced ongoing local transmission of hepatitis A since 2017. Since January 1, 2018, 98% of Florida's cases (n=2,220) have likely been acquired in Florida. Cases likely acquired in Florida share several common risk factors including drug use (both injection and non-injection drugs), identifying as men who have sex with men, and recently experiencing homelessness. Individuals with any of these risk factors should receive the hepatitis A vaccine, and health care providers are encouraged to actively offer the hepatitis A vaccine to individuals at risk. Vaccination is the best way to prevent hepatitis A infection.

For additional information, please see the health advisory issued by the Florida Department of Health in November 2018, available at: FloridaHealth.gov/about-the-department-of-health/about-us/sunshine-info/advisories/\_documents/112818-fl-hav-advisory-11-26 -lws-edits-all-accepted-eo-format-final.pdf.

Over half (61%) of the 2,220 cases likely acquired in Florida since January 1, 2018 reported at least one of the risk factors below, while 39% reported no or unknown risk factors. The most commonly identified risk factor was **drug use**, reported by 1,244 (56%) cases. Non-injection (36%) and injection (36%) were both common forms of drug use. Recent homelessness, reported by 20% of cases, was also a risk factor.



Hepatitis A infections can be severe, leading to inpatient hospitalization and sometimes death. Since January 1, 2018, 1,596 (72%) cases likely acquired in Florida have been hospitalized because of their hepatitis A infection, and there were 28 hepatitis A associated deaths identified.



The Florida Department of Health is actively working to vaccinate those most at risk for hepatitis A infection. In recent months, **the number of first doses of hepatitis A vaccine administered by both private providers and county health departments to adults age 18 years and older, as recorded in Florida SHOTS**, remained well above the previous 5-year-average. Since September 2018, an additional 125,351 doses were administered compared to previous years. **Vaccination is the best way to prevent hepatitis A infection**.



# **Pertussis Surveillance** June 2019

## **June Key Points**

60

50 40

30

20

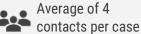
10

0



0 new outbreaks

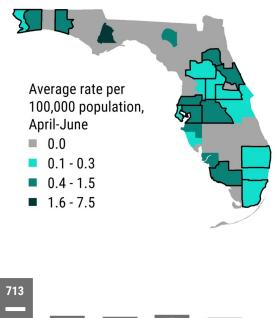
during the summer months.



**Previous 5-year average** 

<1 year olds had highest incidence 61% cases not upto-date or unknown vaccination status

The 41 pertussis cases in June were reported among the **15 counties outlined in black**. From April through June 2019 the average county rate has varied throughout the state.



### From January 1, 2019 through June 30, 2019, 180 pertussis cases were reported in 30 counties.

Jan Feb Mar Apr May Jun Jul Aug Sep Oct Nov Dec

2019

The number of pertussis cases reported in June increased

from the previous month and was similar to the previous 5-

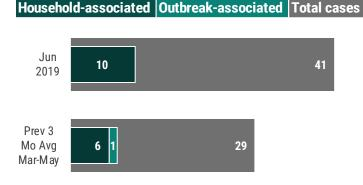
year average. In general, more pertussis cases are reported

Since 2015, the number of pertussis cases reported annually remained stable. Pertussis is cyclic in nature, with peaks in disease every 3-5 years. Pertussis cases last peaked between 2013 and 2014. Case counts in June 2019 are similar to those seen in June of previous years, as noted by the white bar in the figure.



## In June, 10 (32%) of 41 total pertussis cases were associated with transmission within households and no cases were outbreakassociated. For most pertussis cases, exposure to other known cases is never identified, and they are not able to be linked to

outbreaks.



## No pertussis outbreaks were reported in June.

So far in 2019, a total of two pertussis outbreaks have been reported in school settings.



For each pertussis case reported in June, there was an average of 4 contacts for whom antibiotics were recommended to prevent illness. For those diagnosed with pertussis, antibiotics can shorten the amount of time they are contagious to others. Antibiotics can also be used to prevent illness in those who have been exposed to someone with pertussis while they are contagious.





In June, the rate of pertussis was highest among infants <1 year old at 4.8 cases per 100,000 population, which is consistent with previous months. Infants experience the greatest burden of pertussis infections, not only in number of cases but also in severity. Infants <2 months old are too young to receive vaccinations against pertussis, which is why vaccination of parents, siblings, grandparents, and other age groups is so important to help prevent infection in infants.



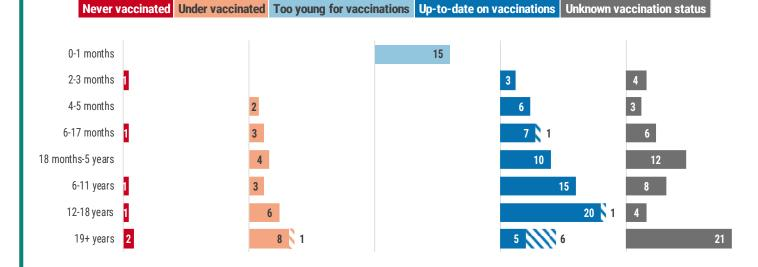
Vaccination is the best way to prevent pertussis infections. In June, over half of individuals reported with pertussis had not received the recommended number of pertussis vaccinations for their age or had unknown vaccination status. Selfreported vaccination status that could not be verified is shown with a diagonal pattern. Vaccination against pertussis is important for everyone including infants, children, teenagers, and adults. Pregnant women should get vaccinated during the third trimester of each pregnancy to protect their babies. See the last page of this report for links to vaccination schedules recommended by the Centers for Disease Control and Prevention.

Never vaccinated Under vaccinated Too young for vaccinations Up-to-date on vaccinations Unknown vaccination status

	22%	7%	32%	7%	32%
--	-----	----	-----	----	-----

## **Pertussis Surveillance**

In 2019, almost all of adults aged 19 years and older with pertussis were not up-to-date on their pertussis vaccinations or had unknown vaccination status. In general, those who have received at least 1 pertussis vaccination have less severe outcomes than those who have never been vaccinated. Self-reported vaccination status that could not be verified is shown with a diagonal pattern.



## National activity

The number of pertussis cases gradually increased since the 1980s, peaking in 2012 at levels not seen since the 1950s. Since 2012, the number of pertussis cases started gradually decreasing. Pertussis incidence has remained highest among infants <1 year old and lowest among adults ≥20 years old since the 1990s.

#### Pertussis surveillance goals

- · Identify cases to limit transmission in settings with infants or others who may transmit pertussis to infants
- Identify and prevent outbreaks
- Identify contacts of cases and recommend appropriate prevention measures, including exclusion, antibiotic prophylaxis, and immunization
- · Monitor the effectiveness of immunization programs and vaccines

To learn more about pertussis, please visit FloridaHealth.gov/Pertussis. For more information on the data sources used in Florida for pertussis surveillance, see the last page of this report.



## **June Key Points**

26 cases 0 new outbreaks

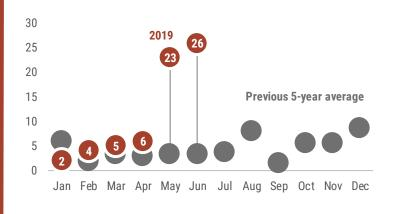


19+ year olds had highest incidence



58% cases not upto-date or unknown vaccination status

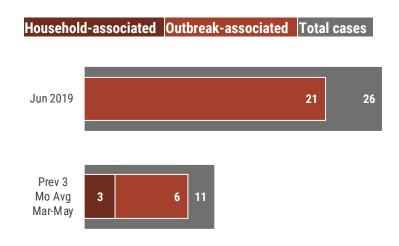




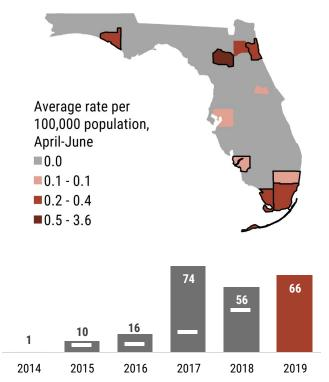
# From January 1, 2019 through June 30, 2019, 66 mumps cases were reported in 14 counties.

The annual number of reported mumps cases increased in 2017 and 2018. Case counts in June 2019 are higher than those seen in June of previous years, as noted by the white bar in the figure.

**In June, 21 (81%) of 26 total cases were outbreak-associated.** For most mumps cases, exposure to other known cases is never identified, and they are not able to be linked to outbreaks.



The 26 mumps cases in June were reported among the **6 counties outlined in black**. From April through June 2019 the average county rate varied throughout the state. ▼



No new mumps outbreaks were reported in June, but outbreak-associated cases from two ongoing outbreaks were reported. Investigations are still ongoing for an outbreak in a university setting and an outbreak in a detention facility setting.

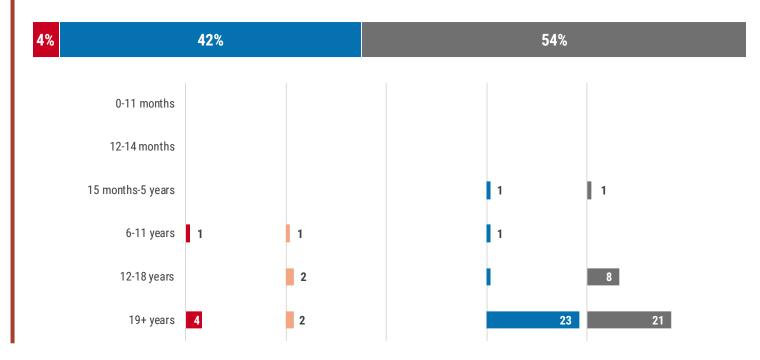


## **Mumps Surveillance**

In June, the mumps rate was highest among those 19 years old and older at 0.14 cases per 100,000 population. The increased rate in	<1 year 0.0 1-5 years 0.0 6-11 years 0.0		
this age group is largely reflective of the outbreak reported in a setting serving adults that began in May	12-18 years —	0.12	
2019.	19+ years —		0.14

**Vaccination is the best way to prevent mumps infections.** Vaccination against mumps is important for infants, children, teenagers, and adults. See the last page of this report for links to the Center for Disease Control and Prevention (CDC) recommended vaccination schedules. Although individuals who have been vaccinated can still get mumps, **complete and timely vaccination remains the best way to prevent mumps and severe complications**.

#### Never vaccinated Under vaccinated Too young for vaccinations Up-to-date on vaccinations Unknown vaccination status



## **National activity**

Since 1989 when the two dose vaccination program was introduced, the number of mumps cases has fluctuated from a few hundred to a few thousand per year. About half of the outbreaks reported since 2016 have been associated with colleges and universities, primarily affecting young adults. The Advisory Committee on Immunization Practices recommends a third mumps virus-containing vaccine for certain populations identified by public health authorities as being at increased risk of mumps because of an outbreak. To learn more, please visit www.cdc.gov/mmwr/volumes/67/wr/mm6701a7.htm.

#### Mumps surveillance goals

- Prevent transmission and severe disease
- Initiate control measures
- Monitor effectiveness of immunization programs and vaccines

To learn more about measles, please visit FloridaHealth.gov/Mumps. For more information on the data sources used in Florida for mumps surveillance, see the last page of this report.

# Varicella Surveillance June 2019

## **June Key Points**



0 new outbreaks

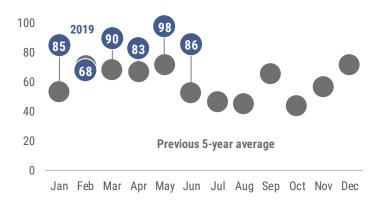


<1 year olds had highest incidence time to

56% cases not upto-date or unknown vaccination status



The number of varicella cases reported in June decreased from last month and was above the previous 5-year average. In general, more varicella cases are reported during the late winter and summer months. ▼

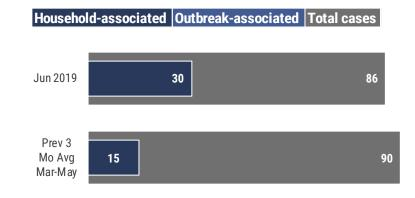


# From January 1, 2019 through June 30, 2019, 510 varicella cases were reported in 51 counties.

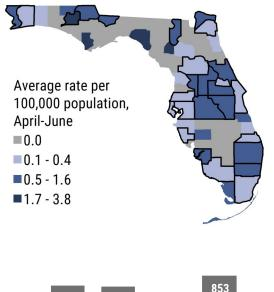
The annual number of reported varicella cases decreased from 2015 to 2017. Case counts in June 2019 are similar to those seen in June of previous years, as noted by the white bar in the figure.

 $(\mathbf{x})$ 

In June, 30 (35%) of 86 total cases were associated with transmission within households and no cases were outbreakassociated. For most varicella cases, exposure to other known cases is never identified, and they are not able to be linked to outbreaks.



The 86 varicella cases in June were reported among the **27 counties outlined in black**. From April through June 2019 the average county rate varied throughout the state.



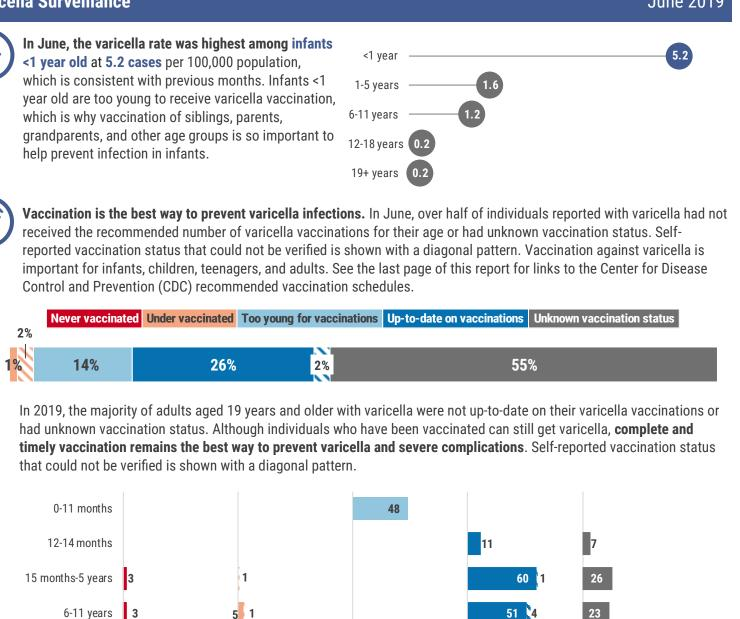


## No varicella outbreaks were reported in June.

So far in 2019, no varicella outbreaks have been reported.



183



## National activity

12-18 years

19+ years

10

Varicella incidence decreased significantly following the vaccine becoming available in 1995 and has continued to decrease since 2006 when recommendations changed from 1 to 2 doses of varicella vaccine. From 2006 to 2015, all age groups had a substantial decrease in incidence with the largest decline in children aged 5 to 14 years. Although varicella is not reported to the CDC by all states, based on available data, the number of varicella cases nationally has steadily decreased each year from 2012 to 2015.

9 10

## Varicella surveillance goals

- Identify and control outbreaks and monitor trends and severe outcomes
- Monitor effectiveness of immunization programs and vaccines

To learn more about varicella, please visit FloridaHealth.gov/Varicella. For more information on the data sources used in Florida for varicella surveillance, see the last page of this report.

# Vaccine-Preventable Diseases Surveillance System Summary

## **Case Data**

- Current case data are preliminary and will change as new information is gathered. The most recent data available are displayed in this report.
- Pertussis, varicella, mumps, and hepatitis A are reportable diseases in Florida. Case information is documented by county health department (CHD) epidemiologists in Merlin, Florida's reportable disease surveillance system.
- Only Florida residents are included in case counts, but contact investigations are conducted for all exposed individuals.
  - Pertussis, varicella, mumps, and hepatitis A case counts include both confirmed and probable cases.
- Map counts and rates are determined by the individual's county of residence; these data do not take into account location of
  exposure.
- CHD epidemiologists also report outbreaks of pertussis, varicella, mumps, and hepatitis A into Merlin.
  - Household-associated cases are defined as ≥2 cases exposed within the same household.
  - Pertussis and mumps outbreaks are defined as ≥2 cases associated with a specific setting outside of a household.
  - Varicella outbreaks are defined as ≥5 cases associated with a specific setting outside of a household.
  - Measles outbreaks are defined as any person acquiring measles while in Florida.
- For more information about reportable diseases, please visit FloridaHealth.gov/DiseaseReporting.
- For more information about Florida's guides to surveillance and investigation, including disease-specific surveillance case definitions, please visit FloridaHealth.gov/GSI.

## **Population Data**

- Population data from 2019 used to calculate incidence rates are from FLHealthCHARTS (Community Health Assessment Resource Tool Set).
- For more information about FLHealthCHARTS, please visit FLHealthCharts.com.

### **Vaccination Data**

- Vaccination data for identified cases are from Merlin, as documented by CHD staff.
- Vaccination status is determined using the Advisory Committee on Immunization Practices Recommended Immunization Schedule for Children and Adolescents Aged 18 Years or Younger, 2018.
- For more information about immunization schedules, please visit www.CDC.gov/Vaccines/Schedules/index.html.
- Individuals are considered up-to-date on vaccinations if they have received the recommended number of doses of vaccine for a particular disease for their age at the time of their illness onset. Individuals are considered under-vaccinated if they have received at least one but not all doses of vaccine recommended for a particular disease for their age at the time of their illness onset.
- For a full text version of a new study on pertussis vaccination, please visit www.CIDID.org/Publications-1/2018/3/29/The-Impactof-Past-Vaccination-Coverage-and-Immunity-on-Pertussis-Resurgence.