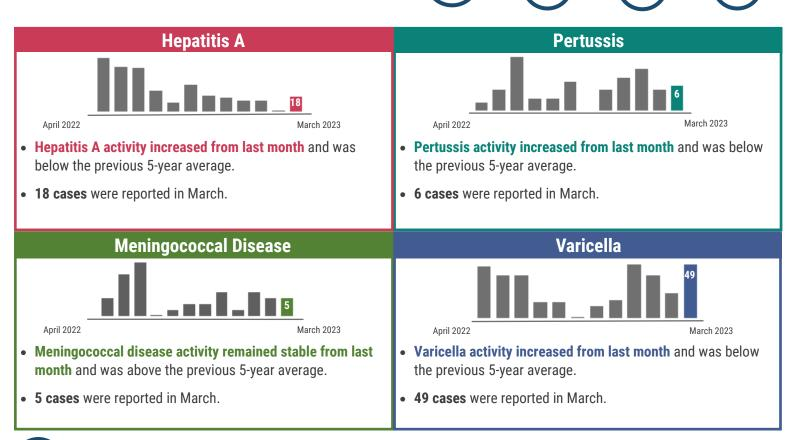
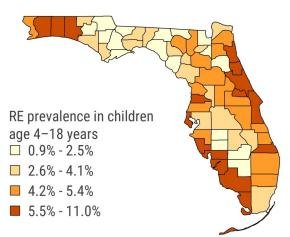
Vaccine-Preventable Disease Surveillance Report

March 2023



For all vaccine-preventable diseases, timely and complete vaccination is the best way to prevent infection. Although vaccinated individuals can still become infected with diseases like pertussis or varicella, in general, those who have received at least 1 dose of vaccine have less severe outcomes than those who have never been vaccinated for the disease.



Unvaccinated children are at increased risk of vaccine-preventable diseases like mumps, pertussis, and varicella. Communities with a higher proportion of religious exemptions (REs) to vaccination are at increased risk of vaccine-preventable disease transmission.

The proportion of children age 4–18 years with new REs are increasing each month. Statewide, the estimated prevalence of REs among children age 4–18 years old is 4.9% with **individual counties ranging from 0.9–11.0%**. In March 2022, the statewide prevalence was 4.3% and the prevalence has gradually increased each month since.

To learn more about REs at the local level, please visit FloridaHealth.gov/ REmap

The rate of religious exemptions is likely higher than the rate presented in this report. This is due to eligible persons with religious exemptions who have opted out of Florida SHOTS and persons who have had their religious exemptions processed outside of the Florida SHOTS system. The map above includes REs registered in Florida SHOTS through March 31, 2023.

Posted April 5, 2023 on the Bureau of Epidemiology (BOE) website: FloridaHealth.gov/VPD Produced by the BOE, Florida Department of Health



Hepatitis A Surveillance

previous 5-year average.

March Key Points

18 cases



to other cases

The number of reported hepatitis A cases in March

increased from the previous month and was below the

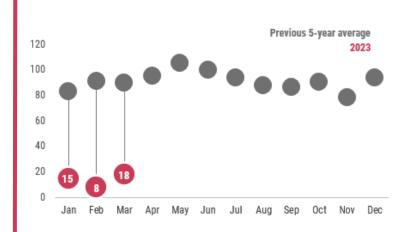
11% of cases linked

40-49 year olds had the highest incidence



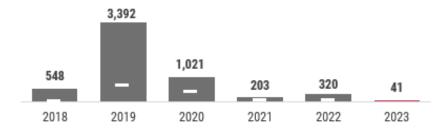
39% of cases were not up-to-date and 55% of cases had unknown vaccination status.

In March 2023, 18 hepatitis A cases were reported in 7 counties, outlined in black in the map below. From January 2023 through March 2023, the average county rates were lowest throughout northwest Florida.



Average rate per 100,000 population, January 2023 - March 2023 0 00 0.02 - 0.09 0.1 - 0.41 0.42 - 0.56

In 2023, 41 hepatitis A cases were reported.



*The white bars indicate the total number of cases as of March for each year

not vaccinated

The best way to prevent hepatitis A infection is through vaccination. In March 2023, 94% of reported cases had not received the vaccine or had unknown vaccination status. Of the 94%, 39% of cases were not-up to date on hepatitis A vaccinations and 55% of cases had unknown hepatitis A vaccination status. Since 2006, hepatitis A vaccine has been recommended for all children at age 1 year. Hepatitis A vaccine is also recommended for certain adult high-risk groups, including persons using injection and non-injection drugs, persons experiencing homelessness, and men who have sex with men. To learn more about the hepatitis A vaccine, talk to your doctor or visit: www.CDC.gov/ Vaccines/HCP/VIS/VIS-Statements/Hep-A.html.



Hepatitis A Surveillance

| | In March 2023, 2 cases were epidemiologically (epi) linked to another case. Epi linked cases Total cases Mar 2023 2 18 | In March 2023, there was an average of 1 contact to reported cases. Contacts are those who were exposed to the virus and recommended prophylaxis for illness prevention. |
|--|--|--|
| In 2023, 40-49 year olds have the highest incidence rate at 0.43 cases per 100,000 population. ≤18 years 0.00 | | |
| | 19-29 years | 0.33 |
| | 30-39 years | 0.35 |
| | 40-49 years | 0.43 |
| | 50-59 years - 0.14 | |
| | 60+ years0.08 | |
| In March 2023, 1 case was co-infected with chronic hepatitis C and no cases were co-infected with chronic hepatitis B. In 2022, most cases (97%) had no co-infection. Co-infection with more than one type of viral hepatitis can lead to more severe liver disease and increase the risk of developing liver cancer . | | |
| | Chronic hepatitis B Chronic hepatitis C | Chronic hepatitis B and C No co-infection |
| | 1% 2% | 97% |
| | | |
| | National activity Hepatitis A rates have decreased by more than 95% since the outbreaks were first identified in 2016, the Centers for Dise in 37 states. More information about these outbreaks can be outbreaks/2017March-HepatitisA.htm | ase Control and Prevention has been monitoring outbreaks |

Hepatitis A surveillance goals

- Identify cases to limit transmission
- Identify and prevent outbreaks
- Monitor effectiveness of immunization programs and vaccines

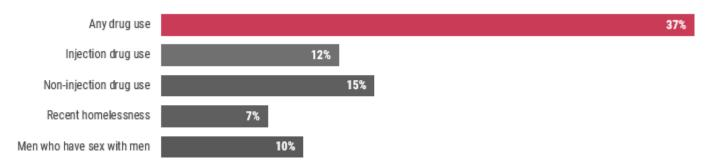
To learn more about hepatitis A, please visit <u>FloridaHealth.gov/diseases-and-conditions/vaccine-preventable-disease/hepatitis-a</u>. For more information on the data sources used in Florida for hepatitis A surveillance, see the last page of this report.

Hepatitis A Surveillance

Vaccination is the best way to prevent hepatitis A infection. Health care providers are encouraged to actively offer the hepatitis A vaccine to individuals at risk including men who have sex with men.

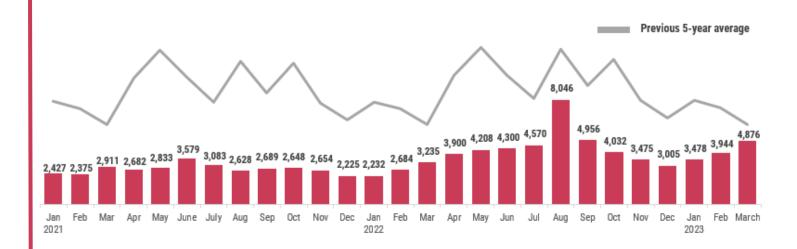
For more information about hepatitis A vaccination in Florida visit: <u>https://www.floridahealth.gov/diseases-and-conditions/</u> <u>hepatitis/hepatitis-vaccination-testing-program.html</u>

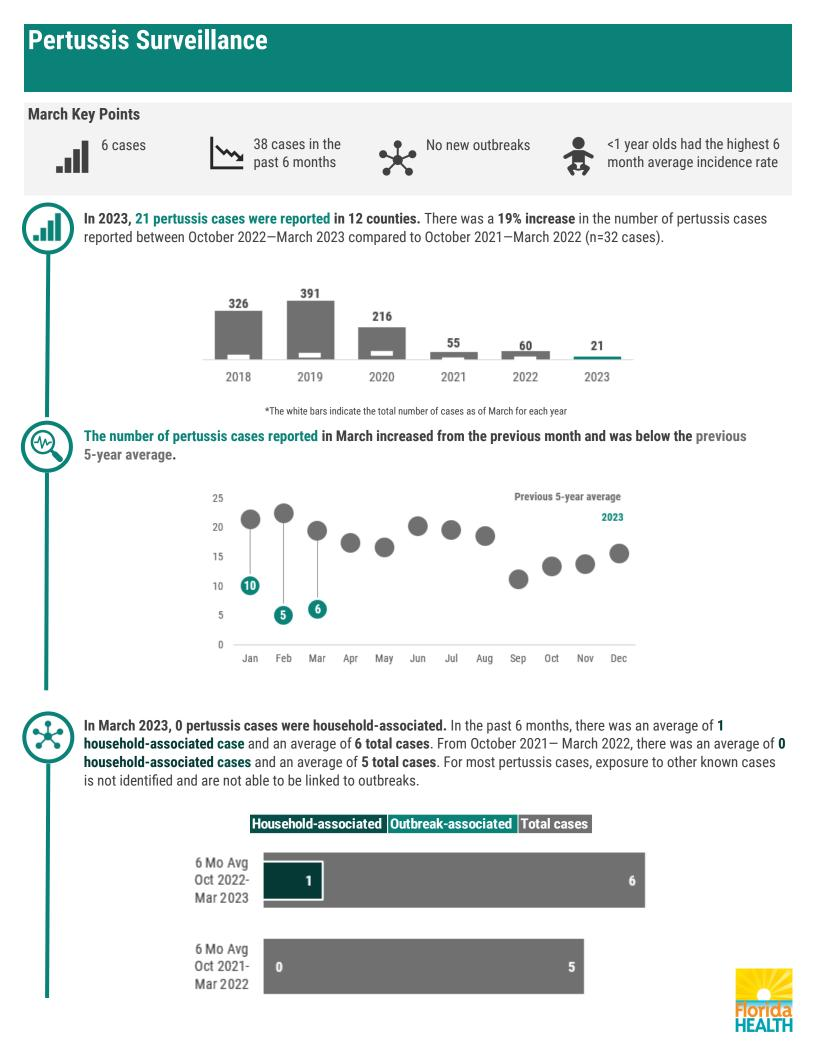
In 2023, 41% of the 41 cases in Florida reported at least one of the risk factors below, while 59% reported no or unknown risk factors. The most commonly identified risk factor was any drug use, reported by 15 cases (37%). The next most common risk factor was non-injection drug use (15%) reported in 6 cases followed by injection drug use (12%) reported in 5 cases. Men who have sex with men was reported in 10% of reported cases, followed by recent homelessness reported in 7% of cases.



Hepatitis A infections can be severe, leading to inpatient hospitalization and sometimes death. In 2023, 22 cases (54%) reported in Florida have been hospitalized due to hepatitis A infection. No deaths have been identified as hepatitis A associated in 2023.

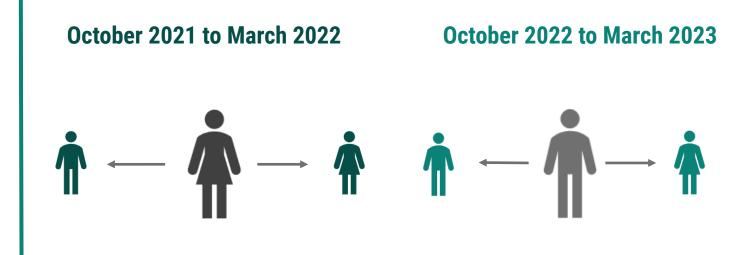
The Florida Department of Health is actively working to vaccinate those most at risk for hepatitis A infection. In March 2023, 4,876 doses were administered. The number of first doses of hepatitis A vaccine administered by both private providers and county health departments to adults age 18 years and older, as recorded in Florida SHOTS, increased and was below the previous 5-year-average. Vaccination is the best way to prevent hepatitis A infection.



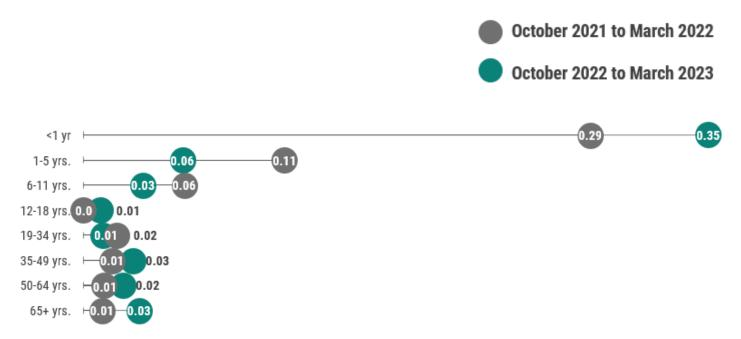




An average of 2 contacts per case between October 2021 and March 2022 were reported similarly to an average of 2 contact per case between October 2022 and March 2023. Contacts are classified as people whom antibiotics were recommended to prevent illness. Antibiotics can shorten the amount of time cases are contagious and can also be used to prevent illness in those exposed. Understanding pertussis transmission is a key factor in decreasing pertussis infections. In Florida, transmission setting is not routinely identified for non-outbreak cases, resulting in 69% of cases reporting unknown setting in the past six months.



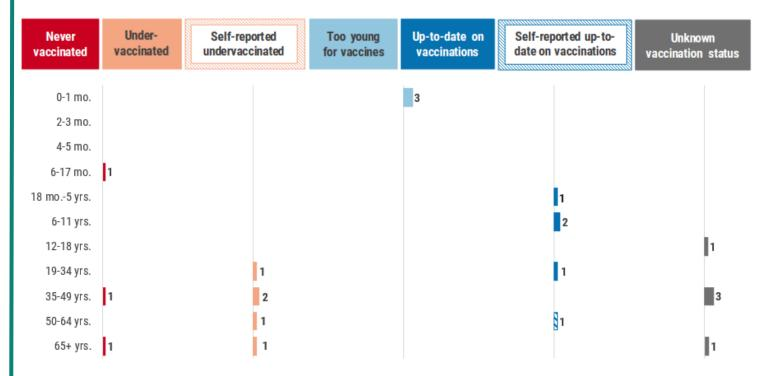
The average incidence rate was highest among <1 year olds at 0.35 cases per 100,000 population between October 2022 and March 2023. Infants experience the greatest burden of pertussis infections, not only in number of cases but also in severity. Infants <2 months old are too young to receive vaccinations against pertussis, which is why vaccination of parents, siblings, grandparents, and other age groups is important in infection prevention among infants.



Pertussis Surveillance



In 2023, over half of cases reported were not up-to-date on their pertussis vaccinations. **In general, those who have received at least one pertussis vaccination have less severe outcomes than those who have never been vaccinated.** If a person was born before January 1st, 1982, the current pertussis immunization recommendation would not have been implemented when they were receiving their childhood immunizations. Based on the case's age, **9 cases** would not have been vaccinated under the current childhood immunization recommendations.





National activity

The number of pertussis cases gradually increased since the 1980s, peaking in 2012 at levels not seen since the 1950s. Since 2012, the number of pertussis cases started gradually decreasing. Pertussis incidence has remained highest among infants <1 year old and lowest among adults ≥20 years old since the 1990s.

Pertussis surveillance goals


- Identify cases to limit transmission in settings with infants or others who may transmit pertussis to infants
- Identify and prevent outbreaks
- · Identify transmission settings in non-outbreak cases to prevent the spread of sporadic cases
- Identify contacts of cases and recommend appropriate prevention measures, including exclusion, antibiotic prophylaxis, and immunization
- Monitor the effectiveness of immunization programs and vaccines

To learn more about pertussis, please visit FloridaHealth.gov/Pertussis. For more information on the data sources used in Florida

Meningococcal Disease Surveillance

March Key Points











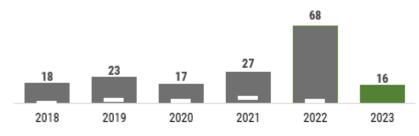
40% of cases linked to other cases



88% of cases not vaccinated or had unknown vaccination status

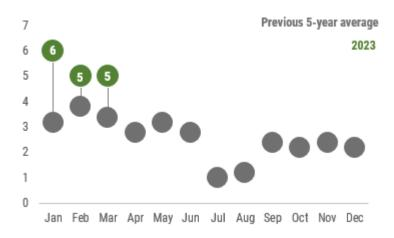
Meningococcal disease rates have been declining in Florida with more than 150 cases reported annually 25 years ago to 27 cases reported in 2021, as vaccination rates have increased. Rates of disease have been stable over the last 5 years with an exception to 2022. The number of reported meningococcal cases is higher in 2022 than previous years. The last time meningococcal cases exceeded 65 cases in a year was 2007 at 67 cases reported in 25 counties.

In 2023, 16 meningococcal disease cases were reported in 12 counties. The number of cases reported in March 2023 is higher than the average number of cases observed at this time in previous years.



*The white bars indicate the total number of cases as of March for each year

The number of meningococcal disease cases reported in March 2023 remained stable from the previous month and was above the previous 5 year average. In March 2023, 2 cases (40%) were epidemiologically linked.



Vaccines can help prevent meningococcal disease. In March 2023, 88% of reported cases were not vaccinated or had unknown vaccination status.

88% not vaccinated

There are currently two types of meningococcal vaccines available in the United States: Meningococcal conjugate or MenACWY vaccines and Serogroup B meningococcal or MenB vaccines. Centers for Disease Control and Protection (CDC) recommends meningococcal disease vaccination for all preteens and teens as well as other children and adults who are at increased risk of meningococcal disease.

To learn more about the meningococcal vaccine, talk to your doctor or visit: https://www.cdc.gov/vaccines/vpd/mening/public/index.html



()

In 2023, the meningococcal disease rate was highest among age 12-18 years at 0.11 cases per 100,000 population.



In 2023, among reported cases, 94% of reported cases were seen in the emergency department and 88% of reported cases were hospitalized. In 2023, 1 death was identified as being associated to meningococcal disease. The best protection against meningococcal disease is keeping up-to-date with recommended vaccines.

Meningococcal disease can often be severe leading to inpatient hospitalization and sometimes death. According to the CDC, about 10 to 15 in 100 people with meningococcal disease will die. Up to 1 in 5 survivors will have long-term disabilities which may include: loss of limb/s, deafness, nervous system problems, brain damage. More information can be found at https://www.cdc.gov/meningococcal/clinical-info.html

National and International activity

Meningococcal disease rates are at a historic low in the United States. Rates have been declining since the 1990s and currently remain low. In 2019, there were about 375 cases reported (incidence rate of 0.11 cases per 100,000 persons). Meningococcal outbreaks are rare in the United States and only about 1 in 20 cases is related to outbreaks.

Meningococcal disease occurs worldwide. The highest incidence of disease is found in the 'meningitis belt' located in sub-Saharan Africa. This region experiences large-scale epidemics every 5 to 12 years. Epidemics during the dry season (December-June) reach up to 1,000 cases per 100,000 population. More information can be found at https://www.cdc.gov/meningococcal/global.html

Meningococcal disease surveillance goals

- · Identify cases to limit transmission and prevent outbreaks by implementing control measures
- · Collect data on key variables for monitoring meningococcal disease
- · Monitor effectiveness of immunization programs and vaccines

Varicella Surveillance

March Key Points





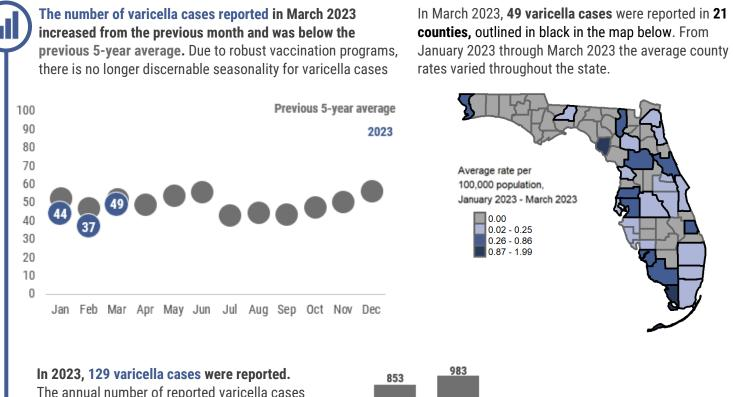
No new outbreaks



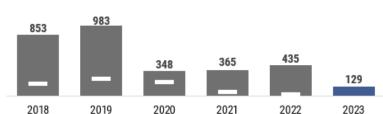
<1 year olds had the highest incidence



55% cases not up-todate or unknown vaccination status

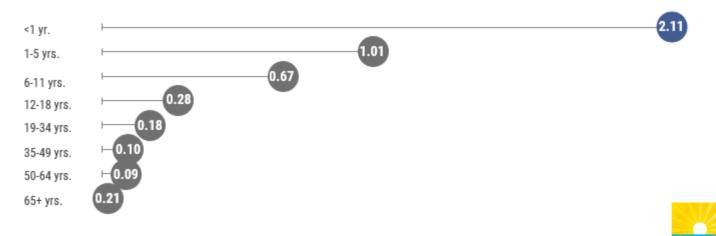


The annual number of reported varicella cases increased from 2018 to 2019 and decreased significantly in 2020 and 2021.



*The white bars indicate the total number of cases as of March for each year

In March, the varicella rate was highest among < 1 year olds at 2.11 cases per 100,000 population. Infants <1 year old are too young to receive varicella vaccination, which is why vaccination of siblings, parents, grandparents, and other age groups is important in infection prevention among infants.



Varicella Surveillance

In March, 8 cases were household-associated and no cases were outbreak-associated. For most varicella

cases, exposure to other known cases is not identified. In Florida, transmission setting is not routinely identified for non-outbreak cases resulting in **57%** of cases reporting unknown setting in March.

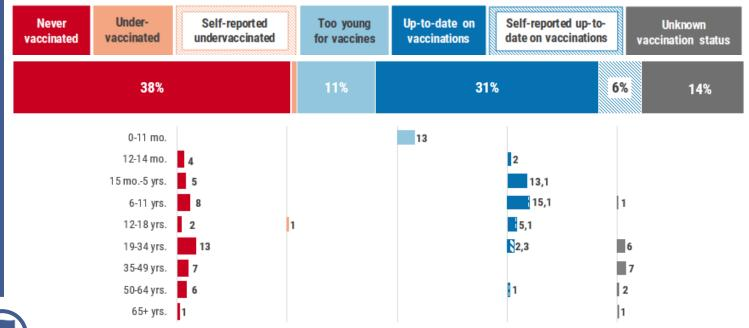
People with shingles infection can transmit the virus that causes varicella to people without immunity. In March, **7 cases** reported contact with someone diagnosed with shingles during their exposure period.

Household-associated Outbreak-associated Total cases



In March 2023, **55% of individuals** reported with varicella had not received the recommended number of varicella vaccinations for their age or had unknown vaccination status. Vaccination against varicella is important for infants, children, teenagers, and adults. If a person was born before July 1, 1994, the current varicella immunization recommendation would not have been implemented when they were receiving their childhood immunizations. Based on the case's age, **35 cases** in 2023 would not have been vaccinated under the current childhood immunization recommendations.

In 2023, the majority of adults aged 19 years and older with varicella were not up-to-date on their varicella vaccinations or had unknown vaccination status. Although individuals who have been vaccinated can still develop varicella, **complete and timely vaccination remains the best way to prevent varicella and severe complications**.



National activity

Varicella incidence decreased significantly following the vaccine becoming available in 1995 and has continued to decrease since 2006 when recommendations changed from 1 to 2 doses of varicella vaccine. From 2006 to 2015, all age groups had a substantial decrease in incidence with the largest decline in children aged 5 to 14 years. Although varicella is not reported to the CDC by all states, based on available data, the number of varicella cases nationally has steadily decreased each year from 2012 to 2015.

Varicella surveillance goals

- · Identify and control outbreaks, monitor trends, and identify severe outcomes
- · Identify transmission settings in non-outbreak cases to prevent the spread of sporadic cases
- · Monitor effectiveness of immunization programs and vaccines

To learn more about varicella, please visit FloridaHealth.gov/Varicella. For more information on the data sources used in Florida for varicella surveillance, see the last page of this report.

Case Data

- Current case data are preliminary and will change as new information is gathered. The most recent data available are displayed in this report.
- Case data is calculated using CDC MMWR Report Year.
- Pertussis, varicella, hepatitis A and meningococcal disease are reportable diseases in Florida. Case information is documented by county health department (CHD) epidemiologists in Merlin, Florida's reportable disease surveillance system.
- Only Florida residents are included in case counts, but contact investigations are conducted for all exposed individuals.
- Pertussis, varicella, hepatitis A, and meningococcal disease case counts include both confirmed and probable cases.
- Map counts and rates are determined by the individual's county of residence; these data do not take into account location of exposure.
- CHD epidemiologists also report outbreaks of pertussis, varicella, hepatitis A, and meningococcal disease into Merlin.
 - Household-associated cases are defined as ≥ 2 cases exposed within the same household.
 - Pertussis outbreaks are defined as ≥2 cases associated with a specific setting outside of a household.
 - Varicella outbreaks are defined as ≥5 cases associated with a specific setting outside of a household. An outbreak for meningococcal disease occurs when there are multiple cases of the same serogroup in a community or institution over a short period of time. For more information, please see CDC meningococcal outbreak guidance: https:// www.cdc.gov/meningoccal/outbreaks/index.html
- For more information about reportable diseases, please visit FloridaHealth.gov/DiseaseReporting.

Population Data

- Population data from 2023 provisional used to calculate incidence rates are from FLHealthCHARTS (Population Query System).
- For more information about FLHealthCHARTS, please visit FLHealthCharts.com.

Vaccination Data

- Vaccination data for identified cases are from Merlin, as documented by CHD staff.
- Vaccination status is determined using the Advisory Committee on Immunization Practices Recommended Immunization Schedule for Children and Adolescents Aged 18 Years or Younger, 2018.
- For more information about immunization schedules, please visit www.CDC.gov/Vaccines/Schedules/index.html.
- Individuals are considered up-to-date on vaccinations if they have received the recommended number of doses of vaccine for a particular disease for their age at the time of their illness onset. Individuals are considered undervaccinated if they have received at least one but not all doses of vaccine recommended for a particular disease for their age at the time of their illness onset.