Hillsborough County Immunization Coverage

Key Points



89% of 2-year-old children in Hillsborough County were **up to date** on vaccinations in 2017.

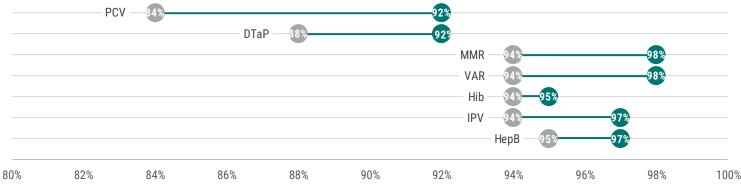


The pneumococcal conjugate vaccination series and the DTaP vaccination series had the lowest completion rates.



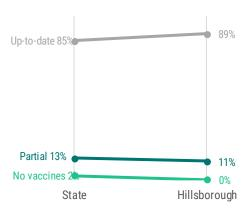
The percent of children with a **religious exemption** in Hillsborough County is **lower** than that statewide.

In 2017, **Hillsborough County** had higher completion rates in 2-year-old children than the **state** for all vaccinations recommended for this age group. The pneumococcal conjugate vaccination series and the diphtheria, tetanus, and acellular pertussis vaccination series had the lowest completion rates overall in Hillsborough County.



By age two, children should have four doses of pneumococcal conjugate vaccine (PCV), four doses of diphtheria, tetanus, and acellular pertussis (DTaP) vaccine, three doses of inactivated poliovirus vaccine (IPV), one dose of measles, mumps, and rubella (MMR) vaccine, three doses of *Haemophilus influenzae* type b (Hib) vaccine, one dose of varicella (VAR) vaccine, and three doses of hepatitis B (HepB) vaccine.

Although 89% of 2year-old children in Hillsborough County were up to date on vaccinations in 2017, efforts should focus on vaccinating the 11% who were partially vaccinated.



Based only on the vaccinations recorded in Florida SHOTS as of May 2018, **53%** of 2-year-old children were **up to date** on vaccinations. The vaccination series with the **lowest** completion rate was the **DTaP series** at 56%.

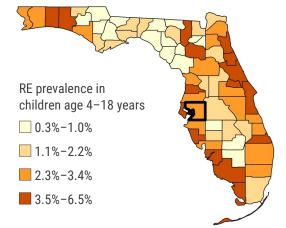


The number of **religious exemptions** (**REs**) to vaccination in Florida has been gradually **increasing** each year. As of August 2018, **2.3%** of children from age 4 to 18 years in **Hillsborough County** had a RE in Florida SHOTS, compared to 2.9% of children statewide. Hillsborough County has a **higher** percent of REs than **34** other counties. To explore REs in more detail, visit flhealth.gov/REmap.

Most (93%) 2-year-old children received their vaccinations from private providers in 2017. The remaining 7% received their vaccinations from community health centers (CHCs)

Private | CHC

Unvaccinated children are at increased risk for vaccinepreventable diseases (VPDs). For information on current VPD activity in Florida, please see the Vaccine-Preventable Disease Surveillance Report, available at flhealth.gov/vpd.



Unless otherwise noted, data used in this report are from the 2017 Survey of Immunization Levels in 2-year Old Children conducted by the Florida Department of Health Immunization Section.